Cabling sequences of tunnels of torus knots

SANGBUM CHO DARRYL MCCULLOUGH

In previous work, we developed a theory of tunnels of tunnel number 1 knots in S^3 . It yields a parameterization in which each tunnel is described uniquely by a finite sequence of rational parameters and a finite sequence of 0s and 1s, that together encode a procedure for constructing the knot and tunnel. In this paper we calculate these invariants for all tunnels of torus knots

57M25

Introduction

In previous work [5], we developed a theory of tunnels of tunnel number 1 knots in S^3 . It shows that every tunnel can be obtained from the unique tunnel of the trivial knot by a uniquely determined sequence of "cabling constructions". A cabling construction is determined by a rational parameter, called its "slope," so this leads to a parameterization of all tunnels of all tunnel number 1 knots by sequences of rational numbers and "binary" invariants. Various applications of the theory are given in our papers [5; 4; 6], as well as other work in preparation.

Naturally, it is of interest to calculate these invariants for known examples of tunnels. In [5], they are calculated for all tunnels of 2-bridge knots, and in the present paper we obtain them for all tunnels of torus knots. Tunnels of torus knots are a key example in our study of the "depth" invariant in [6]. Also, torus knots are special in that their complements have zero (Gromov) volume, so they should be critical to understanding how hyperbolic volumes of complements of tunnel number 1 knots are related to the sequences of slope and binary invariants of their tunnels.

In the next section, we will give the main results. Section 2, Section 3 and Section 4 provide a concise review of the parts of the theory from [5] that will be needed in this paper. The main results are proven in Section 5 for the middle tunnels and Section 6 for the upper and lower tunnels.

The calculations in this paper enable us to recover the classification of torus knot tunnels given by M Boileau, M Rost and H Zieschang [2] and Y Moriah [8], although not their result that these are all the tunnels. We give this application in Section 7 below.

Published: 5 January 2009 DOI: 10.2140/agt.2009.9.1

All of our algorithms to find the invariants are straightforward to implement computationally, and we have done this in software available at [7]. Sample computations are given in Section 1.

In work in progress, we are developing a general method for computing these invariants for all (1, 1)—tunnels. In particular, this will recover the calculations for tunnels of 2—bridge knots, given in [5], and for some of the tunnels of torus knots that we give here (the upper and lower tunnels, but not the middle tunnels). Still, we think it is worthwhile to give the method of this paper, which is more direct and more easily visualized.

We are grateful to the referee for a prompt and careful reading of the original manuscript.

The second author was supported in part by NSF grant DMS-0802424.

1 The main results

To set notation, consider a (nontrivial) (p,q) torus knot $K_{p,q}$, contained in a standard torus T bounding a solid torus $V \subset S^3$. In $\pi_1(V)$, $K_{p,q}$ represents p times a generator. The complementary torus $\overline{S^3 - V}$ will be denoted by W.

The tunnels of torus knots were classified by M Boileau, M Rost and H Zieschang [2] and Y Moriah [8]. The *middle tunnel* of $K_{p,q}$ is represented by an arc in T that meets $K_{p,q}$ only in its endpoints. The *upper tunnel* of $K_{p,q}$ is represented by an arc α properly imbedded in W, such that the circle which is the union of α with one of the two arcs of $K_{p,q}$ with endpoints equal to the endpoints of α is a deformation retract of W. The *lower tunnel* is like the upper tunnel, but interchanging the roles of V and W. In certain cases, some of these tunnels are equivalent, as we will detail in Section 7.

To state our results for the middle tunnels, assume for now that p, q > 1. Since $K_{p,q}$ and $K_{q,p}$ are equivalent by an orientation-preserving homeomorphism of S^3 taking middle tunnel to middle tunnel, we may also assume that p > q. Put $U = \begin{pmatrix} 1 & 1 \\ 0 & 1 \end{pmatrix}$ and

$$L = \begin{pmatrix} 1 & 0 \\ 1 & 1 \end{pmatrix}.$$

Theorem 1.1 Let p and q be relatively prime integers with $p > q \ge 2$. Write p/q as a continued fraction $[n_1, n_2, ..., n_k]$ with all n_i positive and $n_k \neq 1$. Let

$$A_{i} = \begin{cases} L & -n_{1} \leq i \leq -1 \\ U & 0 \leq i \leq n_{2} - 1 \\ L & n_{2} \leq i \leq n_{2} + n_{3} - 1 \\ U & n_{2} + n_{3} \leq i \leq n_{2} + n_{3} + n_{4} - 1 \\ \dots & L & k \text{ odd and } n_{2} + n_{3} + \dots + n_{k-1} \leq i \leq n_{2} + n_{3} + \dots + n_{k} - 1 \\ U & k \text{ even and } n_{2} + n_{3} + \dots + n_{k-1} \leq i \leq n_{2} + n_{3} + \dots + n_{k} - 1. \end{cases}$$

$$t N = n_{2} + n_{3} + \dots + n_{k} - 2, \text{ and for } 0 \leq t \leq N \text{ put}$$

Put $N = n_2 + n_3 + \cdots + n_k - 2$, and for $0 \le t \le N$ put

$$M_t = \begin{pmatrix} a_t & b_t \\ c_t & d_t \end{pmatrix} = \prod_{i=t}^{n_1} A_i,$$

where the subscripts in the product occur in descending order. Then:

(i) the middle tunnel of $K_{p/q}$ is produced by N+1 cabling constructions whose slopes m_0, m_1, \ldots, m_N are

$$\left[\frac{1}{2n_1+1}\right]$$
, $a_1d_1+b_1c_1$, $a_2d_2+b_2c_2$, ..., $a_Nd_N+b_Nc_N$,

- (ii) for each t, the cabling corresponding to the slope invariant m_t produces the $(a_t + c_t, b_t + d_t)$ torus knot; in particular, the first cabling produces the $(2n_1 +$ 1, 2) torus knot,
- (iii) the binary invariants of the cabling sequence of this tunnel, for $2 \le t \le N$, are given by $s_t = 1$ if $A_t \neq A_{t-1}$ and $s_t = 0$ otherwise.

If pq < 0, then $K_{p,q}$ is equivalent to $K_{\lfloor p \rfloor, \lfloor q \rfloor}$ by an orientation-reversing homeomorphism taking middle tunnel to the middle tunnel, so the cabling slopes for middle tunnel of $K_{p,q}$ are just the negatives of those of $K_{|p|,|q|}$ given in Theorem 1.1, while the binary invariants are unchanged.

It is not difficult to implement this calculation computationally, and we have made a script for this available [7]. For $K_{41,29}$, we find the following.

TorusKnots> middleSlopes(41, 29) [1/3], 5, 17, 29, 99, 169, 577 and for
$$K_{181,-48}$$

```
TorusKnots> middleSlopes(181, -48)
[ 6/7 ], -15, -23, -31, -151, -271, -883, -2157, -3431
```

The torus knots that are the intermediate knots in the cabling sequence are found by the following.

```
TorusKnots> intermediates( 41, 29 )
(3,2), (4,3), (7,5), (10,7), (17,12), (24,17), (41,29)
and the binary invariants by
TorusKnots> binaries(41, 29)
[1, 0, 1, 0, 1]
```

Now we consider the upper and lower tunnels. Since these are semisimple tunnels, their binary invariants s_i are all 0 (see Section 4). The cabling slopes are given as follows.

Theorem 1.2 Let p and q be relatively prime integers, both greater than 1. For integers k with $1 \le k \le q$, define integers p_k by

$$p_k = \lceil kp/q \rceil = \min\{j \mid jq/p \ge k\},$$

and let $k_0 = \min\{k \mid p_k > 1\}$. Then the upper tunnel of $K_{p,q}$ is produced by $q - k_0$ cabling operations, whose slopes are

$$[1/(2p_{k_0}-1)], 2p_{k_0+1}-1, \ldots, 2p_{q-1}-1.$$

As before, when pq < 0 the slopes are just the negatives of those given in Theorem 1.2 for $K_{|p|,|q|}$. The lower tunnel of $K_{p,q}$ is equivalent to the upper tunnel of $K_{q,p}$, so Theorem 1.2 also finds the slope sequences of all lower tunnels.

Again, this algorithm is easily scripted and is available at [7]. Sample calculations are as follows.

```
TorusKnots> upperSlopes( 18, 7 )
[ 1/ 5 ], 11, 15, 21, 25, 31
TorusKnots> upperSlopes( 7, 18 )
[ 1/ 3 ], 3, 3, 5, 5, 7, 7, 7, 9, 9, 11, 11, 11, 13, 13
TorusKnots> lowerSlopes( 18, 7 )
[ 1/ 3 ], 3, 3, 5, 5, 7, 7, 7, 9, 9, 11, 11, 11, 13, 13
```

Theorem 1.1 and Theorem 1.2 show immediately the following integrality result.

Corollary 1.3 Let τ be a tunnel of a torus knot. Then the first slope invariant m_0 of τ is of the form $\lceil 1/n \rceil$ for some odd integer n, and all other slopes are odd integers.

For the middle tunnels, the integrality of the slope invariants m_i for $i \ge 1$ follows from the work of Scharlemann and Thompson [10] (which inspired our work in [5]). For as shown in [5, Section 14], their invariant $\rho(\tau)$ is our final (or "principal") slope invariant m_N reduced modulo 2 (that is, viewed as an element of $\mathbb{Q}/2\mathbb{Z}$). Scharlemann and Thompson computed that the ρ -invariants of the middle tunnels are 1, so it follows that m_N must be an odd integer. As our construction in Section 5 will show, the intermediate slope invariants m_i are principal slope invariants for middle tunnels of other torus knots, so they too must be odd integers.

2 Tunnels as disks

This section gives a brief overview of the theory in [5]. Fix a standard unknotted handlebody H in S^3 . Regard a tunnel of K as a 1-handle attached to a neighborhood of K to obtain an unknotted genus-2 handlebody. Moving this handlebody to H, a cocore disk for the 1-handle moves to a nonseparating disk in H. The indeterminacy due to the choice of isotopy is exactly the Goeritz group \mathcal{G} , studied in Akbas [1], Cho [3] and Scharlemann [9]. Consequently, the collection of all tunnels of all tunnel number 1 knots, up to orientation-preserving homeomorphism, corresponds to the orbits of nonseparating disks in H under the action of \mathcal{G} . From [1; 3; 9], the action can be understood and the equivalence classes, ie the tunnels, arranged in a treelike structure which encodes much of the topological structure of tunnel number 1 knots and their tunnels.

When a nonseparating disk $\tau \subset H$ is regarded as a tunnel, the corresponding knot is a core circle of the solid torus that results from cutting H along τ . This knot is denoted by K_{τ} .

A disk τ in H is called *primitive* if there is a disk τ' in $\overline{S^3-H}$ such that $\partial \tau$ and $\partial \tau'$ cross in one point in ∂H . Equivalently, K_{τ} is the trivial knot in S^3 . All primitive disks are equivalent under the action of \mathcal{G} . This equivalence class is the unique tunnel of the trivial knot.

A primitive pair is an isotopy class of two disjoint nonisotopic primitive disks in H. A primitive triple is defined similarly.

3 Slope disks and cabling arcs

This section gives the definitions needed for computing slope invariants. Fix a pair of nonseparating disks λ and ρ (for "left" and "right") in the standard unknotted handlebody H in S^3 , as shown abstractly in Figure 1. The pair $\{\lambda, \rho\}$ is arbitrary, so in the true picture in H in S^3 , they will typically look a great deal more complicated than the pair shown in Figure 1. Let N be a regular neighborhood of $\lambda \cup \rho$ and let B be the closure of H-N. The frontier of B in H consists of four disks which appear vertical in Figure 1. Denote this frontier by F, and let Σ be $B \cap \partial H$, a sphere with four holes.

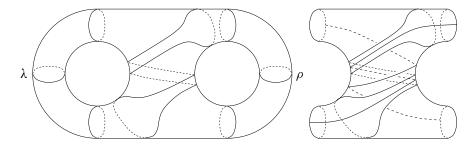


Figure 1: A slope disk of $\{\lambda, \rho\}$, and a pair of its cabling arcs contained in B.

A slope disk for $\{\lambda, \rho\}$ is an essential disk in H, possibly separating, which is contained in B-F and is not isotopic to any component of F. The boundary of a slope disk always separates Σ into two pairs of pants, conversely any loop in Σ that is not homotopic into $\partial \Sigma$ is the boundary of a unique slope disk. (Throughout our work, "unique" means unique up to isotopy in an appropriate sense.) If two slope disks are isotopic in H, then they are isotopic in B.

An arc in Σ whose endpoints lie in two different boundary circles of Σ is called a *cabling arc*. Figure 1 shows a pair of cabling arcs disjoint from a slope disk. A slope disk is disjoint from a unique pair of cabling arcs, and each cabling arc determines a unique slope disk.

Each choice of nonseparating slope disk for a pair $\mu = \{\lambda, \rho\}$ determines a correspondence between $\mathbb{Q} \cup \{\infty\}$ and the set of all slope disks of μ , as follows. Fixing a nonseparating slope disk τ for μ , write $(\mu; \tau)$ for the ordered pair consisting of μ and τ .

Definition 3.1 A perpendicular disk for $(\mu; \tau)$ is a disk τ^{\perp} , with the following properties:

- (1) τ^{\perp} is a slope disk for μ ,
- (2) τ and τ^{\perp} intersect transversely in one arc,
- (3) τ^{\perp} separates H.

There are infinitely many choices for τ^{\perp} , but because $H \subset S^3$ there is a natural way to choose a particular one, which we call τ^0 . It is illustrated in Figure 2. To construct it, start with any perpendicular disk and change it by Dehn twists of H about τ until the core circles of the complementary solid tori have linking number 0 in S^3 .

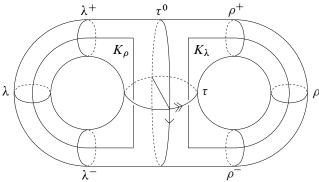


Figure 2: The slope-zero perpendicular disk τ^0 . It is chosen so that K_{λ} and K_{ρ} have linking number 0.

For calculations, it is convenient to draw the picture as in Figure 2, and orient the boundaries of τ and τ^0 so that the orientation of τ^0 (the "x-axis"), followed by the orientation of τ (the "y-axis"), followed by the outward normal of H, is a right-hand orientation of S^3 . At the other intersection point, these give the left-hand orientation, but the coordinates are unaffected by changing the choices of which of $\{\lambda, \rho\}$ is λ and which is ρ , or changing which of the disks λ^+ , λ^- , ρ^+ , and ρ^- are "+" and which are "-", provided that the "+" disks both lie on the same side of $\lambda \cup \rho \cup \tau$ in Figure 2.

Let $\widetilde{\Sigma}$ be the covering space of Σ such that:

- (1) $\widetilde{\Sigma}$ is the plane with an open disk of radius 1/8 removed from each point with coordinates in $\mathbb{Z} \times \mathbb{Z} + (\frac{1}{2}, \frac{1}{2})$,
- (2) the components of the preimage of τ are the vertical lines with integer x coordinate,
- (3) the components of the preimage of τ^0 are the horizontal lines with integer y-coordinate.

Figure 3 shows a picture of $\widetilde{\Sigma}$ and a fundamental domain for the action of its group of covering transformations, which is the orientation-preserving subgroup of the group generated by reflections in the half-integer lattice lines (that pass through the centers of the missing disks). Each circle of $\partial \widetilde{\Sigma}$ double covers a circle of $\partial \Sigma$.

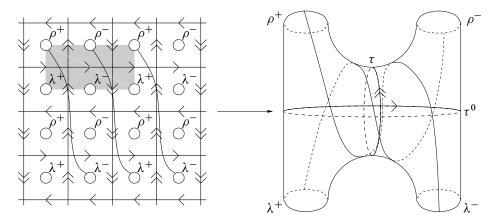


Figure 3: The covering space $\tilde{\Sigma} \to \Sigma$, and some lifts of a pair of [1, -3]–cabling arcs. The shaded region is a fundamental domain.

Each lift of a cabling arc α of Σ to $\widetilde{\Sigma}$ runs from a boundary circle of $\widetilde{\Sigma}$ to one of its translates by a vector (p,q) of signed integers, defined up to multiplication by the scalar -1. In this way α receives a *slope pair* $[p,q] = \{(p,q), (-p,-q)\}$, and is called a [p,q]-cabling arc. The corresponding slope disk is assigned the slope pair [p,q] as well.

An important observation is that a [p,q]-slope disk is nonseparating in H if and only if q is odd. Both happen exactly when a corresponding cabling arc has one endpoint in λ^+ or λ^- and the other in ρ^+ or ρ^- .

Definition 3.2 Let λ , ρ , and τ be as above, and let $\mu = {\lambda, \rho}$. The $(\mu; \tau)$ -slope of a [p, q]-slope disk or cabling arc is $q/p \in \mathbb{Q} \cup {\infty}$.

The $(\mu; \tau)$ -slope of τ^0 is 0, and the $(\mu; \tau)$ -slope of τ is ∞ .

Slope disks for a primitive pair are called *simple* disks, and are handled in a special way. Rather than using a particular choice of τ from the context, one chooses τ to be some third primitive disk. Altering this choice can change [p,q] to any [p+nq,q], but the quotient p/q is well-defined as an element of $\mathbb{Q}/\mathbb{Z} \cup \{\infty\}$. This element [p/q] is called the *simple slope* of the slope disk. The simple slope is [0] exactly when the slope

disk is itself primitive, and has q odd exactly when the simple disk is nonseparating. Simple disks have the same simple slope exactly when they are equivalent by an element of the Goeritz group.

4 The cabling construction

In a sentence, the cabling construction is to "Think of the union of K and the tunnel arc as a θ -curve, and rationally tangle the ends of the tunnel arc and one of the arcs of K in a neighborhood of the other arc of K." We sometimes call this "swap and tangle," since one of the arcs in the knot is exchanged for the tunnel arc, then the ends of other arc of the knot and the tunnel arc are connected by a rational tangle.

Figure 4 illustrates two cabling constructions, one starting with the trivial knot and obtaining the trefoil, then another starting with the tunnel of the trefoil.

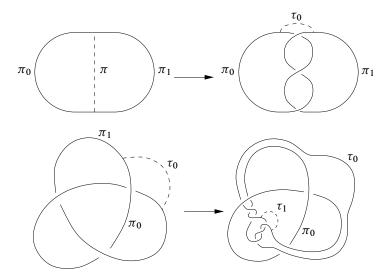


Figure 4: Examples of the cabling construction.

More precisely, begin with a triple $\{\lambda, \rho, \tau\}$, regarded as a pair $\mu = \{\lambda, \rho\}$ with a slope disk τ . Choose one of the disks in $\{\lambda, \rho\}$, say λ , and a nonseparating slope disk τ' of the pair $\{\lambda, \tau\}$, other than ρ . This is a cabling operation producing the tunnel τ' from τ . In terms of the "swap and tangle" description of a cabling, λ is dual to the arc of K_{τ} that is retained, and the slope disk τ' determines a pair of cabling arcs that form the rational tangle that replaces the arc of K_{τ} dual to ρ .

Provided that $\{\lambda, \rho, \tau\}$ was not a primitive triple, we define the *slope* of this cabling operation to be the $(\{\lambda, \tau\}; \rho)$ -slope of τ' . When $\{\lambda, \rho, \tau\}$ is primitive, the cabling construction starts with the tunnel of the trivial knot and produces an upper or lower tunnel of a 2-bridge knot, unless τ' is primitive, in which case it is again the tunnel of the trivial knot and the cabling is called *trivial*. The slope of a cabling starting with a primitive triple is defined to be the simple slope of τ' . The cabling is trivial when the simple slope is [0].

[5, Theorem 13.2] shows that every tunnel of every tunnel number 1 knot can be obtained by a uniquely determined sequence of cabling constructions. The associated cabling slopes form a sequence

$$m_0, m_1, \ldots, m_n = [p_0/q_0], q_1/p_1, \ldots, q_n/p_n$$

where $m_0 \in \mathbb{Q}/\mathbb{Z}$ and each q_i is odd.

There is a second set of invariants associated to a tunnel. Each m_i is the slope of a cabling that begins with a triple of disks $\{\lambda_{i-1}, \rho_{i-1}, \tau_{i-1}\}$ and finishes with $\{\lambda_i, \rho_i, \tau_i\}$. For $i \geq 2$, put $s_i = 1$ if $\{\lambda_i, \rho_i, \tau_i\} = \{\tau_{i-2}, \tau_{i-1}, \tau_i\}$, and $s_i = 0$ otherwise. In terms of the swap-and-tangle construction, the invariant s_i is 1 exactly when the rational tangle replaces the arc that was retained by the previous cabling (for i = 1, the choice does not matter, as there is an element of the Goeritz group that preserves τ_0 and interchanges λ_0 and ρ_0).

In the sequence of triples described in the previous paragraph, the disks λ_i and ρ_i form the *principal pair* for the tunnel τ_i . They are the disks called μ^+ and μ^- in [10].

A nontrivial tunnel τ_0 produced from the tunnel of the trivial knot by a single cabling construction is called a *simple* tunnel. As already noted, these are the "upper and lower" tunnels of 2-bridge knots. Not surprisingly, the simple slope m_0 is a version of the standard rational parameter that classifies the 2-bridge knot K_{τ_0} .

A tunnel is called *semisimple* if it is disjoint from a primitive disk, but not from any primitive pair. The simple and semisimple tunnels are exactly the (1, 1)-tunnels, that is, the upper and lower tunnels of knots in 1-bridge position with respect to a Heegaard torus of S^3 . A tunnel is semisimple if and only if all $s_i = 0$. The reason is that both conditions characterize cabling sequences in which one of the original primitive disks is retained in every cabling; this corresponds to the fact that the union of the tunnel arc and one of the arcs of the knot is unknotted.

A tunnel is called *regular* if it is neither primitive, simple, or semisimple.

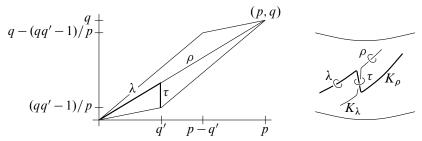


Figure 5: The properties of q'. The darker segments correspond to K_{ρ} , a (q', (qq'-1)/p) torus knot. The picture on the right shows K_{λ} in the torus $T \subset S^3$, and K_{ρ} pulled slightly outside of T.

5 The middle tunnels

In this section we will prove Theorem 1.1. We have relatively prime integers $p > q \ge 2$, and we use the notations T, V, and W of Section 1.

First we examine a cabling operation that takes the middle tunnel τ and produces a middle tunnel of a new torus knot. Let q' be the integer with 0 < q' < p such that $qq' \equiv 1 \pmod{p}$. If the principal pair $\{\lambda, \rho\}$ of τ is positioned as shown in Figure 5 and Figure 6 (our inductive construction of these tunnels will show that the pair shown in the figures is indeed the principal pair), then K_{ρ} is a (q', (qq'-1)/p) torus knot, and K_{λ} is a (p-q', q-(qq'-1)/p) torus knot. We set $(p_1, q_1) = (q', (qq'-1)/p)$ and $(p_2, q_2) = (p-q', q-(qq'-1)/p)$, so that K_{ρ} and K_{λ} are respectively the (p_1, q_1) and (p_2, q_2) torus knots.

In Figure 5, the linking number of K_{ρ} with K_{λ} , up to sign conventions, is q_1p_2 . One way to see this is to note that a Seifert surface for K_{λ} can be constructed using q_2 meridian disks of V and p_2 meridian disks of W (by attaching bands contained in a small neighborhood of T). When K_{ρ} is pulled slightly outside of V, as indicated in Figure 5, it has q_1 intersections with each of the p_2 meridian disks of W, all crossing the disks in the same direction.

Figure 6 shows the new tunnel disk τ' for a cabling construction that produces a $(p+p_2,q+q_2)$ torus knot $K_{\tau'}$. This disk meets T perpendicularly. The drawing on the right in Figure 6 illustrates the setup for the calculation of the $(\{\lambda,\tau\};\rho)$ -slope pair of τ' . The qp_2 turns of ρ^0 , with the case $qp_2=2$ drawn in the figure, make the copies of $K_{\tau}=K_{p,q}$ and $K_{\lambda}=K_{p_2,q_2}$ in its complement have linking number 0. A cabling arc for τ' is shown. Examination of its crossings with $\partial \rho$ and $\partial \rho^0$ shows that the slope pair of τ' is $[1,2qp_2+1]$.

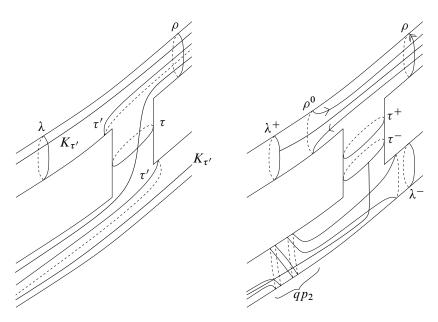


Figure 6: The cabling construction that replaces ρ (compare with Figure 2) with τ' . The left drawing shows the new tunnel disk τ' and the knot $K_{\tau'}$. The right drawing shows a cabling arc for τ' , running from λ^+ to τ^- , and the disks ρ and ρ^0 used to calculate its slope.

Put
$$U=\begin{pmatrix}1&1\\0&1\end{pmatrix}$$
 and $L=\begin{pmatrix}1&0\\1&1\end{pmatrix}$. If K_1 is a (p_1,q_1) torus knot and K_2 is a (p_2,q_2)

torus knot, we denote by $M(K_1, K_2)$ the matrix $\begin{pmatrix} p_1 & q_1 \\ p_2 & q_2 \end{pmatrix}$. In our case, this is the matrix $M(K_\rho, K_\lambda)$. Adding the rows of $M(K_\rho, K_\lambda)$ gives (p,q), corresponding to K_τ , so

$$M(K_{\tau}, K_{\lambda}) = U \cdot M(K_{\rho}, K_{\lambda})$$
.

The left drawing of Figure 6 can be repositioned by isotopy so that λ , τ , and τ' look respectively as did λ , ρ , and τ in the original picture, with τ' as the tunnel of the $(p+p_2,q+q_2)$ torus knot. Thus the procedure can be repeated, each time multiplying the matrix by another factor of U.

Figure 7 illustrates the similar calculation of the slope of the cabling construction replacing λ by a new tunnel τ' . This produces a $(p+p_1,q+q_1)$ torus knot. In this case we have

$$M(K_o, K_\tau) = L \cdot M(K_o, K_\lambda).$$

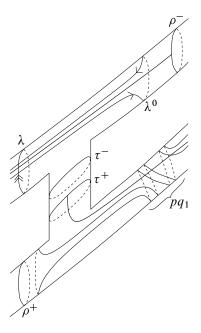


Figure 7: Calculation of the slope of τ' for a cabling construction replacing λ . The cabling arc runs from ρ^- to τ^+ .

The slope pair of τ' is $[1,2qp_1-1]$. One might expect $2qp_1+1$ as the second term, in analogy with the construction replacing ρ . However, as seen in Figure 7, the pq_1 twists needed in λ^0 are in the same direction as the twists in the calculation for ρ , not in the mirror-image sense. This results in two fewer crossings of the cabling arc for τ' with λ^0 than before. In fact, the slope pairs for the two constructions can be described in a uniform way: For either of the matrices $M(K_\tau, K_\lambda)$ and $M(K_\rho, K_\tau)$, a little bit of arithmetic shows that the second entry of the slope pair for the cabling operation that produced them is the sum of the product of the diagonal entries and the product of the off-diagonal entries, that is, $[1, pq_2 + qp_2]$ in the first case and $[1, pq_1 + qp_1]$ in the second.

We can now describe the complete cabling sequence. Still assuming that p and q are both positive and p>q, write p/q as $[n_1,n_2,\ldots,n_k]$ with all n_i positive. We may assume that $n_k\neq 1$. According as k is even or odd, we consider the product $U^{n_k}L^{n_{k-1}}\cdots U^{n_2}L^{n_1}$ or $L^{n_k}U^{n_{k-1}}\cdots U^{n_2}L^{n_1}$.

Start with a trivial knot regarded as a (1,1) torus knot, and the "middle" tunnel τ in T. For the disks λ and ρ shown in Figure 6, K_{ρ} is a (1,0) torus knot and K_{λ} is a (0,1) torus knot. For this positioning of the trivial knot, the disks λ , ρ , and τ are all

primitive, so $\{\lambda, \rho\}$ may be regarded as the principal pair for the tunnel τ . Cablings of the two types above will preserve the fact that the pair $\{\lambda, \rho\}$ shown in Figure 6 is the principal pair.

At this point, the matrix $M(K_{\rho}, K_{\lambda})$ is the identity matrix. Multiplying by L^{n_1} corresponds to doing n_1 cabling constructions of the second type described above (replacing λ). These cablings have slope $[1] = [0] \in \mathbb{Q}/\mathbb{Z}$, so are trivial cablings, but their effect is to produce the trivial knot positioned as an $(n_1+1,1)$ torus knot. At that stage, $M(K_{\rho}, K_{\lambda})$ is $\begin{pmatrix} 1 & 0 \\ n_1 & 1 \end{pmatrix}$, which is the matrix M_{-1} in the statement of Theorem 1.1. Then, multiplying by U corresponds to a nontrivial cabling construction of the first type (replacing ρ). The new matrix $M(K_{\tau}, K_{\lambda})$ is $\binom{n_1+1}{n_1}$, or in the notation of Theorem 1.1, M_0 , and the knot $K_{\tau'}$ is a $(2n_1+1,2)$ torus knot. As explained above, the construction has slope pair $[1,2n_1+1]$, so the simple slope is $m_0 = [1/(2n_1+1)]$. Continue by multiplying n_2-1 additional times by U, then n_3 times by L and so on, performing additional cabling constructions with slopes calculated as above from the matrices of the current K_{ρ} , K_{λ} , and K_{τ} . This produces the sequence of matrices M_t in Theorem 1.1 and the corresponding slope invariants $m_t = a_t d_t + b_t c_t$.

At the end, there is no cabling construction corresponding to the last factor L or U. For specificity, suppose k was even and the product was $U^{n_k}L^{n_{k-1}}\cdots U^{n_1}L^{n_1}$. At the last stage, we apply n_k-1 cabling constructions corresponding to multiplications by U, and arrive at a tunnel τ for which $M(K_\rho,K_\lambda)$ is $U^{n_k-1}L^{n_{k-1}}\cdots U^{n_2}L^{n_1}=M_N$. The sum of the rows is then (p,q) (multiplying by U and using the case "q/s" of [5, Lemma 14.3]), so K_τ is the (p,q) torus knot. The case when k is odd is similar (multiplying by L and using the "p/r" case of [5, Lemma 14.3]). In summary, there are $-1+\sum_{i=2}^k n_i=N+1$ nontrivial cabling constructions, whose slopes can be calculated as in Theorem 1.1.

When m_t is calculated from the matrix $\begin{pmatrix} a_t & b_t \\ c_t & d_t \end{pmatrix}$, the knot K_{τ} is an $(a_t + c_t, b_t + d_t)$ torus knot, which is part (ii) of Theorem 1.1. For part (iii), we have $s_t = 1$ when the constructions change from replacing ρ to replacing λ , or vice versa. This occurs when we change from multiplying by U to multiplying by L, or vice versa, that is, when $A_t \neq A_{t-1}$.

6 The upper and lower tunnels

Again we use the notations T, V, and W of previous sections. Denoting the unit interval [0, 1] by I, fix a product $T \times I \subset W$ with $T = T \times \{0\}$.

Definition 6.1 Let p and q be relatively prime integers, both greater than 1. For integers k with $1 \le k \le q$, put

$$p_k = \lceil kp/q \rceil = \min\{j \mid jq/p \ge k\}$$
.

Figure 8 shows the points (p_k, k) for $1 \le k \le q$ for the cases (p, q) = (3, 7) and (p, q) = (7, 3).

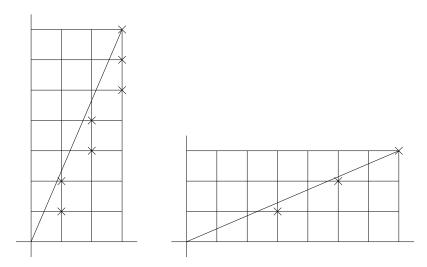


Figure 8: The points (p_k, k) for $1 \le k \le q$ for the cases (p, q) = (3, 7) and (p, q) = (7, 3).

Define knots $K(p,q;k) \subset T \times I$ as follows.

Definition 6.2 In the universal cover $\mathbb{R}^2 \times I$ of $T \times I$, take the arc (ie line segment) from ((0,0),0) to ((kp/q,k),0). If k < q, add to this arc the arc from ((kp/q,k),0) to ((kp/q,k),1), followed by the arc from ((kp/q,k),1) to $((p_k,k),1)$, followed by the arc from $((p_k,k),1)$ to $((p_k,k),0)$. The image of these arcs in $T \times I \subset S^3$ is K(p,q;k). In particular, K(p,q;q) is the standard (p,q) torus knot.

Figure 9 shows the knots K(3,5;1), K(3,5;2), K(3,5;3), and K(3,5;4).

The *upper tunnel* $\tau(p,q;k)$ of K(p,q;k) is best described by a picture, given as Figure 10. In particular, $\tau(p,q;q)$ is the standard upper tunnel of the (p,q) torus knot. Figure 10 shows tunnel arcs for the upper tunnels $\tau(3,5;3)$ and $\tau(3,5;4)$. We will see, inductively, that the unions of such knots with the particular arcs shown in Figure 10 are the θ -curves dual to the disks of the principal vertex of the tunnel.

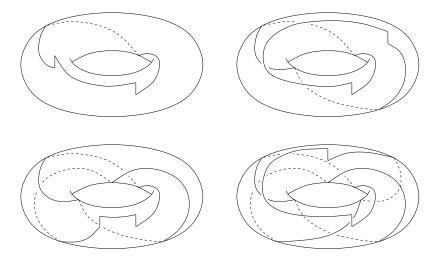


Figure 9: The knots K(3,5;1), K(3,5;2), K(3,5;3), and K(3,5;4). The first two are trivial, K(3,5;3) is a (2,3) torus knot, and K(3,5;4) is a (2,5) torus knot.

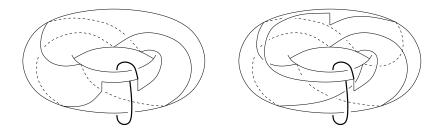


Figure 10: Representative arcs of the tunnels $\tau(3,5;3)$ and $\tau(3,5;4)$.

The cabling construction that takes $\tau(p,q;k)$ to $\tau(p,q;k+1)$ is illustrated in Figure 11 for the case of $\tau(3,5;3)$. The resulting knot is isotopic to the K(3,5;4) shown in Figure 10, by pushing the arc that was the tunnel arc of $\tau(3,5;3)$ down into T and stretching out the new tunnel arc until it looks like the one in Figure 10.

We will now compute the slopes of these cabling operations. Figure 12 illustrates the calculation for the cabling taking $\tau = \tau(p,q;k)$ to $\tau(p,q,k+1)$. The ball shown in the top drawing in Figure 12 is a regular neighborhood of the arc in the raised part of K(p,q;k) that connects the endpoints of $\tau(p,q;k)$. The disk ρ will be replaced.

The 0-slope disk ρ^0 makes p_k turns around the ball. To see this, consider a perpendicular disk ρ^{\perp} for ρ constructed as follows. In the boundary of the ball in Figure 12, take

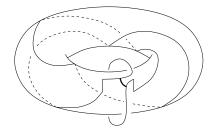


Figure 11: The result of the cabling construction producing $\tau(3, 5; 4)$ from $\tau(3, 5; 3)$. After isotopy, this becomes the second drawing in Figure 10.

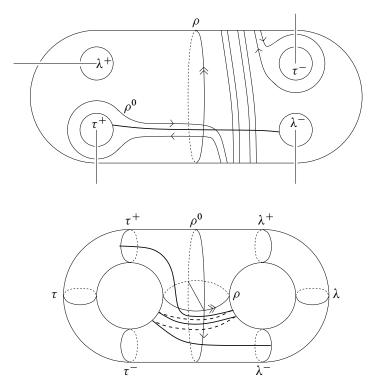


Figure 12: The slope calculation for the cabling taking $\tau(p,q;k)$ to $\tau(p,q,k+1)$. In the top picture, ρ^0 makes p_k turns around the ball; for the example drawn here, $p_k=3$. The cabling arc for the new tunnel disk has $2p_k-1$ crossings with ρ^0 , producing the slope pair $[1,2p_k-1]$ as seen in the standard picture.

an arc α connecting $\partial \tau^+$ to $\partial \tau^-$, running across the front of the ball between $\partial \lambda^+$ and $\partial \lambda^-$, and cutting across $\partial \rho$ in a single point. The frontier of a regular neighborhood

of $\tau^+ \cup \alpha \cup \tau^-$ in the ball is ρ^\perp . That is, ρ^\perp is like ρ^0 except that it has no turns around the back of the ball. The representative of K_τ disjoint from ρ^\perp is isotopic to K(p,q;k), while the representative of K_λ is a core circle of W that completely encircles this K(p,q;k). In the homology of $V \cup T \times I$, K(p,q;k) represents p_k times the generator, so (for some choice of linking conventions) K_λ has linking number p_k with K_τ . Adding p_k turns around the ball to ρ^\perp as in the top drawing of Figure 12 decreases this linking number to 0, and gives the perpendicular disk shown in Figure 12, which must therefore be ρ^0 .

Both diagrams in Figure 12 show the cabling arc for the slope disk that defines $\tau(p,q;k+1)$, and the bottom picture verifies that its slope coordinates are $[1,2p_k-1]$. This yields the value for m_k given in Theorem 1.2.

We can begin the process with the knot K(p,q;1). For the standard tunnel arc, all three of the disks λ , ρ , and τ in the first drawing of Figure 12 are primitive, since K_{λ} , K_{ρ} , and K_{τ} are trivial knots. For $k < k_0$, $p_k = 1$ and K(p,q;k+1) is a trivial knot. This can be seen geometrically, but also follows inductively from the fact that these cablings have simple slope $\left[\frac{1}{2\cdot 1-1}\right] = [0] \in \mathbb{Q}/\mathbb{Z}$. The process terminates with the cabling corresponding to $k = p_{q-1}$, which produces $K(p,q;q) = K_{p,q}$.

7 Applications

Here we will recover the classification of the torus knot tunnels of M Boileau, M Rost, and H Zieschang [2] and Y Moriah [8], although not their result that these are all the tunnels. We consider three cases for $K_{p,q}$.

Case I.
$$|p - q| = 1$$
.

We may assume that (p,q) = (n+1,n) with $n \ge 2$. For both the upper and lower tunnels, Theorem 1.2 gives [1/3], 5, 7, ..., 2n-1 as the slope sequence. For the middle tunnel, Theorem 1.1 gives the same slope sequence, and all $s_i = 0$, showing that all three tunnels are the same.

Case II.
$$|p-q| \neq 1$$
, but $p \equiv \pm 1 \mod q$ or $q \equiv \pm 1 \mod p$.

Again we assume that $p, q \ge 2$, and reduce to the case when p > q. Suppose first that p = mq + 1 with $m \ge 2$. For the upper tunnel, Theorem 1.2 gives slopes $[1/(2m+1)], 4m+1, 6m+1, \ldots, 2m(q-1)+1$ (to find the p_k , notice that the line segment in \mathbb{R}^2 from (1,0) to (mq+1,q) passes through the lattice points (m+1,1), (2m+1,2), (3m+1,3), and so on, then slide the left endpoint from (1,0) to (0,0)). This equals the sequence obtained for the middle tunnel using the continued fraction

expansion (mq + 1)/q = [m, q], and Theorem 1.1 also gives all $s_i = 0$. For the lower tunnel, the sequence is $[1/3], 3, \ldots, 3, 5, \ldots, 5, 7, \ldots, 7, \ldots, 2q - 1$, where each value is repeated m times, except that 3 appears m - 1 times. Thus the middle tunnel is equivalent to the upper tunnel and distinct from the lower tunnel.

For the case when p = mq - 1, a similar examination (using the line segment from (0,0) to (mq,q) and sliding the right-hand endpoint to (mq-1,q)) finds the slopes to be $[1/(2m-1)], 4m-1, \ldots, 2m(q-1)-1$. The continued fraction expansion is (mq-1)/q = [m-1,1,q-1], and the algorithm for the middle tunnel gives the same slope sequence and all $s_i = 0$. For the lower tunnel, the sequence is $[1/3], 3, \ldots, 3, 5, \ldots, 5, 7, \ldots, 7, \ldots, 2q-1$, where each value is repeated m times, except that 3 and 2q-1 are repeated m-1 times. Again, the middle tunnel is equivalent to the upper tunnel and distinct from the lower tunnel.

Case III. Neither Case I nor Case II

In these cases, Theorem 1.1 shows that the middle tunnel has at least one nonzero value of s_i , so is distinct from the upper and lower tunnels. Reducing to the case when $p > q \ge 2$, Theorem 1.2 shows that the slopes are all distinct for the upper tunnel, but there is a repeated slope for the lower tunnel. This completes the verification.

We note that the cases when there are fewer than three tunnels are exactly those for which the middle tunnel is semisimple. This verifies the equivalence of the first two conditions in the following proposition. The equivalence of the first and third is from [2].

Proposition 7.1 For the (p,q) torus knot $K_{p,q}$, the following are equivalent:

- (1) $p \not\equiv \pm 1 \pmod{q}$ and $q \not\equiv \pm 1 \pmod{p}$,
- (2) the middle tunnel is regular,
- (3) $K_{p,q}$ has exactly three tunnels.

References

- [1] **E Akbas**, A presentation for the automorphisms of the 3–sphere that preserve a genus two Heegaard splitting, Pacific J. Math. 236 (2008) 201–222 MR2407105
- [2] **M Boileau**, **M Rost**, **H Zieschang**, On Heegaard decompositions of torus knot exteriors and related Seifert fibre spaces, Math. Ann. 279 (1988) 553–581 MR922434
- [3] **S Cho**, Homeomorphisms of the 3–sphere that preserve a Heegaard splitting of genus two, Proc. Amer. Math. Soc. 136 (2008) 1113–1123 MR2361888

- [4] **S Cho**, **D McCullough**, Constructing knot tunnels using giant steps arXiv: 0812.1382
- [5] S Cho, D McCullough, The tree of knot tunnels, Geom. Topol. 13 (2009) 769–815
- [6] S Cho, D McCullough, Tunnel leveling, depth, and bridge numbers arXiv: 0812.1396
- [7] **S Cho**, **D McCullough**, *Software* Available at http://www.math.ou.edu/~dmccullough/research/software.html
- [8] **Y Moriah**, *Heegaard splittings of Seifert fibered spaces*, Invent. Math. 91 (1988) 465–481 MR928492
- [9] **M Scharlemann**, Automorphisms of the 3–sphere that preserve a genus two Heegaard splitting, Bol. Soc. Mat. Mexicana (3) 10 (2004) 503–514 MR2199366
- [10] M Scharlemann, A Thompson, Unknotting tunnels and Seifert surfaces, Proc. London Math. Soc. (3) 87 (2003) 523–544 MR1990938

University of California at Riverside, Department of Mathematics Riverside, California 92521, USA, University of Oklahoma, Department of Mathematics Norman, Oklahoma 73019-3103, USA

scho@math.ucr.edu, dmccullough@math.ou.edu

http://www.math.ou.edu/~dmccullough/

Received: 5 August 2008 Revised: 22 October 2008