Pacific Journal of Mathematics

TWO RESULTS ON COFIBERS

HOWARD J. MARCUM

Vol. 95, No. 1

September 1981

TWO RESULTS ON COFIBERS

HOWARD J. MARCUM

Recently M. Mather has generalized results of T. Ganea concerning homotopy fibers and cofibers. In this paper we present two results on cofibers, one of which substantially extends and clarifies Mather's generalization. Our other result (which is used to prove the first) in part examines the mapping cone of the fiberwise join of two maps. Applications of the results are made to reprove a result of I. M. James on the fiberwise suspension and to give a characterization of coreducible Thom spaces.

1. Introduction. One of the principal problems of homotopy theory is to describe the homotopy fiber F_{α} and the (homotopy) cofiber C_{α} of a given map $\alpha: X \to Y$. A very useful general result (indeed, one of the few known) is that F_{α} is a double mapping cylinder if X is. As an application of this general result one has Ganea's classic gem [1]: if $p: E \to B$ is a Hurewicz fibration with fiber F then the homotopy fiber of the map $E \cup CF \to B$ is the topological join $\Omega B * F$,

Interesting enough Ganea's result can be recovered as well from a cofiber theorem. Namely

THEOREM 1.1. In the diagram

$$\begin{array}{cccc} E_B \longrightarrow E \\ & \swarrow & & \downarrow \\ e \swarrow & g & B \xrightarrow{\beta} & M \end{array}$$

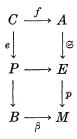
let p be a Hurewicz fibration with $E_{\scriptscriptstyle B}$ obtained from p by pullback along β . Suppose also that g coclassifies β and that e is the canonically obtained lifting. Then the cofiber of the induced map $C_e \rightarrow E$ is C * F where F is the fiber of p.

Under restrictions imposed by his method of proof, Ganea [2] proved this theorem when $E \simeq *$ (in which case the result has the form $\Sigma C_e \simeq C * \Omega M$). The connection between [1] and [2] was observed by Mather in [7]. (Actually, Mather states the result only when $p: E \to M$ is the principal fibration induced by a map $M \to Z$.) One recovers Ganea's first result from (1.1) by letting $M = E \cup CF$ and $C = F = E_B$ (so that e = 1, $C_e \simeq *$).

We prove the following generalization of Theorem 1.1 (with notation explained later).

133

THEOREM 1.2. In the homotopy commutative diagram



suppose that the outside square is a homotopy pushout and that the lower square is a homotopy pullback. If the map $\mathfrak{s}_A: A \to E_A$ is a cofibration then the cofiber of the induced map $\mathscr{M}(e, f) \to E$ is the quotient space $E(f * p_A)/A$.

A main ingredient in the proof of (1.2) is Lemma 3.3 below. The other cofiber result of the title (stated as (3.4)) is an immediate consequence of this lemma. The lemma itself is quite useful and seems to have been overlooked heretofore in the literature. In §4 we use it to reprove a result of James on the fiberwise suspension as well as to give a characterization of coreducible Thom spaces.

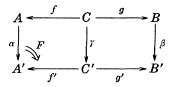
2. Notation. We work in either the category of based or unbased topological spaces. In each of these categories one has available homotopy pushouts and homotopy pullbacks. We assume the reader is familiar with these concepts, but, primarily to fix the notation we use, we recall some notions concerning homotopy pushouts. For this purpose we employ the double mapping cylinder functor. It is denoted $\mathcal{M}(f, g)$ in the unbased category and $\tilde{\mathcal{M}}(f, g)$ in the based category. (The reader is referred to [4] for elementary properties of the double mapping cylinder functor, albeit there in an abstract setting.) For convenience the definitions are stated only in the unbased category.

A square

$$(2.1) \qquad \begin{array}{c} C & \xrightarrow{g} & B \\ f & & & & \\ A & \xrightarrow{F \nearrow} & X \end{array}$$

with a homotopy $F: \alpha f \simeq \beta g$ is called a homotopy pushout if the map $\mu_F: \mathscr{M}(f, g) \to X$ induced by the homotopy F is a homotopy equivalence. The homotopy class of μ_F actually depends only on the track class of the homotopy F. There is a bijective correspondence

between maps $\mathscr{M}(f, g) \to X$ and triples (α, F, β) as in (2.1) above. In particular a diagram



having $F: \alpha f \simeq f'\gamma$ and $\beta g = g'\gamma$ induces a map $\mu(\alpha, \gamma, \beta; F)$: $\mathscr{M}(f, g) \to \mathscr{M}(f', g')$ whose defining homotopy is the track sum $i_0F + K\gamma$ where K denotes the defining homotopy of $\mathscr{M}(f', g')$ and $i_0: A' \to \mathscr{M}(f', g')$ is the inclusion. Observe that if F is the static homotopy (so that now $\alpha f = f'\gamma$) then $i_0F + K\gamma$ is track equivalent to $K\gamma$; hence $\mu(\alpha, \gamma, \beta; F)$ is homotopic to $\mu_{K\gamma}$. In this case $\mu_{K\gamma}$, denoted $\mu(\alpha, \gamma, \beta)$, is said to be induced functorially by the triple of maps (α, γ, β) . If α, γ and β are homotopy equivalences then by [4, Theorem 4.9] (or [8, Corollary 9]) $\mu(\alpha, \gamma, \beta; F)$ is a homotopy equivalence, a fact we often use without citation.

We shall also need the (fiberwise) join construction for maps. This is defined as follows.

If $\alpha: A \to X$ and $\beta: B \to X$ are arbitrary maps then the (fiberwise) join $\alpha * \beta: E(\alpha * \beta) \to X$ is the map constructed by considering the (topological) pullback square



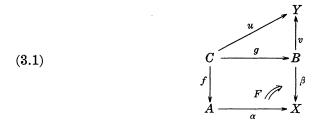
and letting $E(\alpha * \beta) = \mathscr{M}(A \leftarrow P \rightarrow B)$, with $E(\alpha * \beta) \rightarrow X$ being the projection induced by the commutative square. Note that the fiber of $\alpha * \beta$ over $x \in X$ is $\alpha^{-1}(x) * \beta^{-1}(x)$ (the usual join of spaces with the identification topology). Hence if X = * then $E(\alpha * \beta) = A * B$.

We denote by $\alpha * \varepsilon^{\circ}$ the fiberwise join of $\alpha: A \to X$ and the projection $X \times S^{\circ} \to X$. One sees readily that $E(\alpha * \varepsilon^{\circ})$ is homeomorphic to $\mathscr{M}(\alpha, \alpha)$.

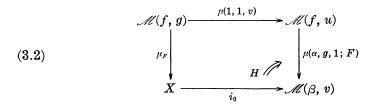
Note. The fiberwise join construction lives most conveniently in the unbased category (for one reason, to maintain its fibration properties). In this paper whenever $E(\alpha * \beta)$ (or any unreduced double mapping cylinder) occurs in a situation requiring base points, we always take the variable base point as explained in [5] and assume that all spaces are well-pointed. The use of this convention to modify our results whenever necessary is left to the reader. This must be done for example in the based version of Theorem 1.2.

We also point out that since we use the track calculus (as opposed to identification map techniques) absolutely no restrictions on the spaces involved (except possibly well-pointedness) are needed.

3. A lemma. In this section we consider a fixed diagram



with $F: \alpha f \simeq \beta g$ and u = vg. (Here the square containing F need be neither a homotopy pushout nor a homotopy pullback.) From (3.1) we obtain a square



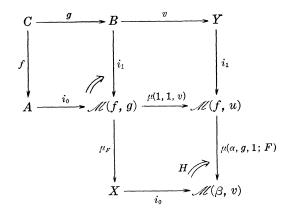
with homotopy H given by

$$H_{s}[c, t] = \begin{cases} F\left(c, \frac{2t}{2-s}\right), & 0 \leq t \leq \frac{2-s}{2} \\ [g(c), s+2t-2], & \frac{2-s}{2} \leq t \leq 1 \\ H_{s}(a) = \alpha(a) \\ H_{s}(b) = [bb, s] \end{cases}$$

for $a \in A$, $b \in B$, $c \in C$, and $s, t \in I$.

LEMMA 3.3. Square (3.2) is a homotopy pushout. Moreover if F is the static homotopy then the homotopy H may be replaced by another homotopy so that the square (3.2) with $\mu(\alpha, g, 1; F)$ replaced by $\mu(\alpha, g, 1)$ is a homotopy pushout.

Proof. Construct the diagram



Now applying in an evident way [8, Lemma 15] twice to this diagram yields (3.2) as a homotopy pushout. The last statement of the theorem clearly follows from the first.

COROLLARY 3.4. The maps μ_F and $\mu(\alpha, g, 1; F)$ have homotopy equivalent mapping cones.

4. The fiberwise suspension. Let $\Sigma F \xrightarrow{j} E(p * \varepsilon^0) \to B$ be the fiberwise suspension of a given Hurewicz fibration $F \xrightarrow{i} E \xrightarrow{p} B$. Since $E(p * \varepsilon^0) \cong \mathscr{M}(p, p), p * \varepsilon^0$ has two canonical cross-sections, denoted $\mathfrak{s}_0, \mathfrak{s}_1: B \to E(p * \varepsilon^0)$. James has studied the composite

$$\pi_rB \xrightarrow{\partial} \pi_{r-1}F \xrightarrow{E} \pi_r\Sigma F \xrightarrow{j_{\sharp}} \pi_rE(p \ast \varepsilon^{\scriptscriptstyle 0})$$

where ∂ is the boundary homomorphism in the long exact homotopy sequence for p and E is the suspension homomorphism. He proved [3]:

THEOREM 4.1.
$$j_{\sharp} \circ E \circ \partial = \mathfrak{S}_{0\sharp} - \mathfrak{S}_{1\sharp} : \pi_r B \to \pi_r E(p \ast \varepsilon^{0}).$$


As an application of Lemma 3.3, we wish to give an elementary proof of this result. Let $\partial: \Omega B \to F$ be defined in the usual way by choosing a lifting function for p. Let $\varepsilon: \Sigma \Omega B \to B$ denote the canonical map. Then (4.1) follows immediately from:

THEOREM 4.2. $j \circ \Sigma \partial \simeq \mathfrak{S}_0 \circ \varepsilon - \mathfrak{S}_1 \circ \varepsilon: \Sigma \Omega B \to E(p * \varepsilon^0).$

LEMMA 4.3. Let $w: E \cup CF \rightarrow \Sigma F \vee B$ be given by w(e) = (*, pe)for $e \in E$ and w[y, t] = ([y, t], *) for $y \in F$, $0 \leq t \leq 1$. Then the homotopy commutative diagram

is a homotopy pushout.

Proof. Apply Lemma 3.3 to the diagram

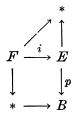


Proof of (4.2). Since the composite $\Omega B \xrightarrow{\partial} F \xrightarrow{i} E$ is null homotopic, we obtain (by fixing a particular null homotopy) a map $\varphi: \Sigma \Omega B \to E \cup CF$. Moreover, the diagram

is commutative where ω is suspension comultiplication. Also the composite $\Sigma \Omega B \xrightarrow{\varphi} E \cup CF \rightarrow B$ is easily seen to be homotopic to $\varepsilon: \Sigma \Omega B \rightarrow B$. Hence (4.2) follows from (4.3).

Let $\mu: \Sigma F \to C_p$ be the canonical inclusion. (When C_p is referred to as the Thom space then the map μ is called the homotopy Thom class.) Recall that C_p is said to be *coreducible* if there is a map $r: C_p \to \Sigma F$ with $r\mu \simeq 1$.

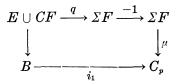
By applying Lemma 3.3 to the diagram



we obtain:

PROPOSITION 4.4. If $q: E \cup CF \rightarrow \Sigma F$ is the canonical quotient

map then the following homotopy commutative square is a homotopy pushout.



(Here the map $-1: \Sigma F \to \Sigma F$ intervenes because C_p is defined with vertex at t = 0.)

We note that this square actually occurs in Proposition 1.6 of [1], although of course it is not there asserted to be a homotopy pushout.

COROLLARY 4.5. C_p is coreducible if and only if $q: E \cup CF \rightarrow \Sigma F$ factors through $E \cup CF \rightarrow B$.

COROLLARY 4.6. Suppose C_p is coreducible with retraction $r: C_p \to \Sigma F$. If $\alpha \in \pi_n B$ then $E\partial(\alpha) = -ri_1\alpha \in \pi_n\Sigma F$ where $i_1: B \to C_p$.

Proof. For $q \circ \varphi \simeq \Sigma \partial: \Sigma \Omega B \to \Sigma F$, with φ as in the proof of (4.2).

Let $\rho: \Omega B \times F \to F$ be the usual map with $\rho|_{\Omega B \times \{*\}} = \partial: \Omega B \to F$. Combining Theorem 1.4 of [1] with Corollary 4.5 above we get the next result.

PROPOSITION 4.7. If C_p is coreducible then the Hopf construction on ρ is trivial:

$$h(\rho) \simeq 0: \Omega B * F \longrightarrow \Sigma F$$
.

We remark that using (4.3) one may prove a result slightly more general than (4.7). Namely, if $p * \varepsilon^0$ is retractible then $h(\rho) \simeq 0$: $\Omega B * F \to \Sigma F$. $(p * \varepsilon^0$ is retractible if ΣF is a homotopy retract of $E(p * \varepsilon^0)$.) Since this involves changing the topology on $E(p * \varepsilon^0)$ to insure (without restrictive assumptions) that $p * \varepsilon^0$ has the homotopy lifting property, we omit the proof.

It is interesting to note one further consequence of the results of this section. Suppose that the base space B of the given fibration p is a suspension space ΣX . Then as in (5.2) below there is a clutching function $\gamma: X \times F \to F$ and as in [6, §5] one has the twisted Whitehead product map $W_p: X * F \to \Sigma X \vee \Sigma F$. THEOREM 4.8. Let $p: E \to \Sigma X$ be a Hurewicz fibration with fiber F and clutching function $\gamma: X \times F \to F$. Then the following conditions are equivalent:

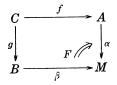
(i) C_p is coreducible.

(ii) $h(\gamma) \simeq 0: X * F \rightarrow \Sigma F.$

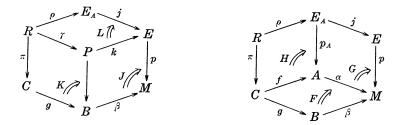
(iii) $W_p \simeq (r \lor r) \circ W$: $X * F \to \Sigma X \lor \Sigma F$ where r denotes parameter reversal and W denotes the (untwisted) generalized Whitehead product map for the spaces X and F.

Proof. By (4.7), (i) \Rightarrow (ii). Also (as is classically known or see [5]), because the base is a suspension space, $\mu: \Sigma F \to C_p$ is coclassified by $h(\gamma): X * F \to \Sigma F$. Hence (ii) \Rightarrow (i). Finally (ii) \Leftrightarrow (iii) follows from Corollary 4.4 of [6].

5. Proof of Theorem 1.2. In the diagram of Theorem 1.2, let $\alpha = p \mathfrak{S}$ and let g be the composite $C \xrightarrow{e} P \to B$. By hypothesis, the square



is a homotopy pushout (for some given homotopy F). We "pullback" the map $p: E \to M$ over this homotopy pushout (cf. [8, Lemma 31]) to obtain diagrams



in which H, G, K, J are homotopy pullbacks, and homotopies $F\pi + \alpha H + G\rho$ and $\beta K + J\gamma + pL$ are track equivalent. Since F is a homotopy pushout, [8, Theorem 25] implies that L is a homotopy pushout; i.e., $\mu_L: \mathscr{M}(\gamma, \rho) \to E$ is a homotopy equivalence.

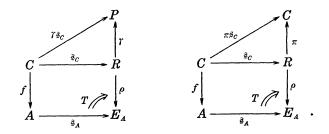
Let $\mathfrak{S}_A: A \to E_A$ and $\mathfrak{S}_c: C \to R$ be the maps induced by $\mathfrak{S}: A \to E$. In the diagram of Theorem 1.2 let k denote the map $P \to E$ and let $U: ke \simeq \mathfrak{S}f$ be the given homotopy. Then \mathfrak{S}_A and \mathfrak{S}_c satisfy:

 $V: e \simeq \gamma \mathfrak{S}_c$, $T: \mathfrak{S}_A f \simeq \rho \mathfrak{S}_c$, $W: j \mathfrak{S}_A \simeq \mathfrak{S}$, $\pi \mathfrak{S}_c \simeq \mathbf{1}_c$.

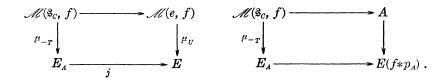
Because J is a homotopy pullback we have:

(5.1) The homotopies $kV + L\mathfrak{s}_c - jT - Wf$ and U are track equivalent.

Next we consider the following diagrams:



We apply Lemma 3.3 to each of these diagrams to get (after modifications) the following homotopy pushouts:



In the first square, apart from parameter reversal, we have replaced $\mathscr{M}(\rho, \gamma)$ by E and used (5.1) to identify the corresponding map $\mathscr{M}(e, f) \to E$ as μ_{u} . In the second square, parameter reversal is also taken into account and $\mathscr{M}(f, \pi\mathfrak{s}_{c})$ has been replaced by A since $\pi\mathfrak{S}_{c} \simeq \mathbf{1}_{c}$. The corresponding map $A \to E(f * p_{A})$ may be taken to be the composite

$$A \xrightarrow{\mathfrak{S}_A} E_A \xrightarrow{i_1} E(f * p_A)$$
.

Now applying Corollary 3.4 twice it follows that $\mu_U: \mathscr{M}(e, f) \to E$ and $A \to E(f * p_A)$ have homotopy equivalent mapping cones. Finally, if $A \to E(f * p_A)$ is a cofibration (which is the case if $\mathfrak{s}_A: A \to E_A$ is a cofibration), then its mapping cone is homotopy equivalent to the quotient space $E(f * p_A)/A$. This completes the proof of Theorem 1.2.

REMARK 5.2. A topological pullback of a Hurewicz fibration is a homotopy pullback. Hence if the map $p: E \to M$ in Theorem 1.2 is a Hurewicz fibration then in the proof the squares containing G, H and J can be taken to be topological pullbacks with G, H and Jbeing static homotopies. In this case $R = C \times_A E_A$ with π and ρ the corresponding projections. The map $\gamma: C \times_A E_A \to E_B$ $(P = E_B)$ is called a *clutching function* for p over M. If furthermore A is a one point space then $M \simeq C_g$ and $e: C \to E_B$ is called the *characteristic* function of p. Of course when B is also a one point space, so that the base space M is (homotopy equivalent to) the suspension SC, this use of characteristic function coincides with the usual one.

Suppose now that $p: E \to C_g$ is a Hurewicz fibration with characteristic function $e: C \to E_B$, as in (5.2). By Theorem 1.2 the map $C_e \to E$ has cofiber the topological join C*F where $F = p^{-1}(*)$, * = the vertex of C_g . Actually this result can be improved if F itself is a suspension.

THEOREM 5.3. Let $p: E \to C_g$ be a Hurewicz fibration over a mapping cone with characteristic function $e: C \to E_B$. If p has fiber a suspension space SD then the map $C_e \to E$ is coclassified by a map $D*C \to C_e$. Hence $E \simeq E_B \bigcup_e C(C) \cup C(D*C)$.

The result is classically known when B = * (so that $C_g = SC$ is a suspension). We omit the proof of (5.3) since a more general result is proven in [5, (6.3)].

References

1. T. Ganea, A generalization of the homology and homotopy suspension, Comment. Math. Helv., **39** (1965), 295-322.

On the homotopy suspension, Comment. Math. Helv., 43 (1968), 225-234.
I. M. James, Suspension of transgression, Fundamenta Math., 50 (1962), 501-507.

4. H. J. Marcum, Parameter constructions in homotopy theory, An. Acad. Brasil. Ciênc., 48 (1976), 387-402.

5. ____, Fibrations over double mapping cylinders, Illinois J. Math., 24 (1980), 344-358.

Twisted Whitehead products, Proc. Amer. Math. Soc., 74 (1979), 358-362.
M. Mather, A generalization of Ganea's theorem on the mapping cone of the inclusion of a fibre, J. London Math. Soc., (2) 11 (1975), 121-122.

8. ____, Pull-backs in homotopy theory, Canad. J. Math., 28 (1976), 225-263.

Received June 26, 1978.

SAM HOUSTON STATE UNIVERSITY HUNTSVILLE, TX 77341

PACIFIC JOURNAL OF MATHEMATICS

EDITORS

DONALD BABBITT (Managing Editor) University of Galifornia Los Angeles, California 90024

HUGO ROSSI

University of Utah Salt Lake City, UT 84112

C. C. MOORE AND ANDREW OGG University of California Berkeley, CA 94720 J. DUGUNDJI

Department of Mathematics University of Southern California Los Angeles, California 90007

R. FINN AND J. MILGRAM Stanford University Stanford, California 94305

ASSOCIATE EDITORS

R. ARENS E. F. BECKENBACH B. H. NEUMANN

F. WOLF K. YOSHIDA

SUPPORTING INSTITUTIONS

UNIVERSITY OF ARIZONA UNIVERSITY OF BRITISH COLUMBIA CALIFORNIA INSTITUTE OF TECHNOLOGY UNIVERSITY OF CALIFORNIA MONTANA STATE UNIVERSITY UNIVERSITY OF NEVADA, RENO NEW MEXICO STATE UNIVERSITY OREGON STATE UNIVERSITY UNIVERSITY OF OREGON UNIVERSITY OF SOUTHERN CALIFONIA STANFORD UNIVERSITY UNIVERSITY OF HAWAII UNIVERSITY OF TOKYO UNIVERSITY OF UTAH WASHINGTON STATE UNIVERSITY UNIVERSITY OF WASHINGTON

Printed in Japan by International Academic Printing Co., Ltd., Tokyo, Japan

Pacific Journal of Mathematics

Vol. 95, No. 1 September, 1981

John Allen Beachy and William David Blair, On rings v	
annihilators	
Douglas S. Bridges, A constructive look at positive linear $\mathscr{L}(H)$	
Muneo Chō and Makoto Takaguchi, Boundary points of	
ranges	5
W. J. Cramer and William O. Ray, Solvability of nonlin	
equations	· · · · · · · · · · · · · · · · · · ·
Lester Eli Dubins and Gideon Schwarz, Equidiscontinui	
Borsuk-Ulam functions	
Maria Fragoulopoulou, Spaces of representations and en	
*-algebras	
Robert F. Geitz and J. Jerry Uhl, Jr., Vector-valued func	
of scalar-valued functions	
Ross Geoghegan, The homomorphism on fundamental gr	oup induced by a
homotopy idempotent having essential fixed points	
Ross Geoghegan, Splitting homotopy idempotents which	have essential
fixed points	
Paul Jacob Koosis, Entire functions of exponential type a	· · · · · · · · · · · · · · · · · · ·
weight functions	
David London, Monotonicity of permanents of certain do	
matrices	
Howard J. Marcum, Two results on cofibers	
Giancarlo Mauceri, Zonal multipliers on the Heisenberg	
Edward Wilfred Odell, Jr. and Y. Sternfeld, A fixed poi	
Bernt Karsten Oksendal, Brownian motion and sets of ha	
zero	
Andrew Douglas Pollington, The Hausdorff dimension of	
numbers	
Joe Repka, Base change lifting and Galois invariance	
Gerald Suchan, Concerning the minimum of permanents	
stochastic circulants	
Jun-ichi Tanaka, On isometries of Hardy spaces on comp	
groups	
Aaron R. Todd, Quasiregular, pseudocomplete, and Baire	spaces