Pacific Journal of Mathematics

FIRST INTEGRALS FOR A DIRECTION FIELD ON A SIMPLY CONNECTED PLANE DOMAIN

JOEL LARRY WEINER

Vol. 132, No. 1 January 1988

FIRST INTEGRALS FOR A DIRECTION FIELD ON A SIMPLY CONNECTED PLANE DOMAIN

JOEL L. WEINER

Let $\mathscr D$ be a simply connected plane domain and let r be a positive integer or ∞ . By a C' direction field Φ on $\mathscr D$ we mean C' mapping $\Phi\colon \mathscr D\to G_{2,1}$, the projective line consisting of lines through the origin, 0, in the plane. A C' first integral of Φ is a C' function $f\colon \mathscr D\to \mathbb R$ such that each level set of f has no interior and is a union of members of the family, $\mathscr F$, of maximal integral curves of Φ . We show, in general, that first integrals do not exist and then give a necessary and sufficient condition for a C' first integral to exist. When Φ has a first integral we also show that there exists a local diffeomorphism $\mu\colon \mathscr D\to \mathbb R^2$ such that Φ is mapped by μ into the (constant) vertical direction field on $\mu(\mathscr D)$.

Introduction. W. Kaplan [4] has shown that a C' direction field Φ has a C^0 first integral; more precisely, he shows there exists a continuous function $f: \mathcal{D} \to \mathbf{R}$ such that

- (1) for every $c \in \mathbf{R}$, $f^{-1}(c)$ consists of at most countably many curves of \mathcal{F} , and
- (2) in every neighborhood of a point $P_0 \in \mathcal{D}$ there are points P for which $f(P) > f(P_0)$ and points P for which $f(P) < f(P_0)$.
- E. Kamke [3] and R. Finn [1] showed the existence of a C^r first integral for a simply connected relatively compact domain \mathcal{D} , assuming, roughly, that Φ has a C^r extension to the closure $\overline{\mathcal{D}}$; the Kamke Φ should be C^r on a domain containing $\overline{\mathcal{D}}$, while for Finn the boundary of \mathcal{D} should be C^r . Finn, in fact, establishes necessary and sufficient conditions for the existence of first integrals in multiply connected domains and obtains conditions that apply to singular situations.

Since, as is well known, all simply connected domains in the plane are diffeomorphic, we will take \mathcal{D} to be the plane, \mathbb{R}^2 , throughout. However, for specific applications and examples it is often convenient to use other models. Thus we are led to the following question. If Φ is C^r on \mathbb{R}^2 , does there exist a globally defined C^r first integral of Φ without imposing additional restrictions on Φ ? In §1 we show that additional conditions must be imposed. This is a consequence of the following theorem.

THEOREM 1. There exists on \mathbf{R}^2 a C^{∞} direction field Φ for which the following holds: there is an open set $U \subset \mathbf{R}^2$ such that if $f: \mathbf{R}^2 \to \mathbf{R}$ is C^1 and constant on the integral curves of Φ then f is constant on U.

The only obstacle to obtaining a C^r first integral for a C^r direction field defined on a simply connected plane domain is illustrated in a construction that appears in the proof of Proposition 1. It is the repeated use of this obstacle that is employed to obtain the result mentioned in Theorem 1.

In §2 we define what we mean by an r-normal direction field Φ when Φ is C^r . Then Theorem 2 states that Φ being r-normal is necessary and sufficient for Φ to possess a C^r first integral whose differential does not vanish on \mathbb{R}^2 . We then proceed to show the following:

THEOREM 3. Let Φ be a C^r directional field on \mathbf{R}^2 . Then Φ is a r-normal if and only if there exists a C^r local diffeomorphism $\mu \colon \mathbf{R}^2 \to \mathbf{R}^2$ such that $d\mu(\Phi)$ is the (constant) vertical direction field.

Theorem 3 is much closer in spirit to the results of E. Kamke and R. Finn mentioned above. We also indicate in §2 that μ of Theorem 3, in general, cannot be a diffeomorphism. We close §2 by considering a pair of independent direction fields on \mathbb{R}^2 . Theorem 4 is a "uniformization" theorem for a pair of independent direction fields.

Finally, §3 contains applications of our results to the theory of differential geometry and to the normalization of linear partial differential equations.

After completion of this work, it was found that T. Wazewski [6] has an example of a simply connected domain and a direction field such that any first integral is constant, thus anticipating Theorem 1 of this paper. However, Wazewski's example is much more complicated than ours.

1. Counterexample. Before we proceed to the counterexamples, let's first precisely define what we mean by a first integral.

DEFINITION 1. Let Φ be a C^r direction field on \mathbb{R}^2 . We say that the C^s function $f: \mathbb{R}^2 \to \mathbb{R}$ $(s \le r)$ is a C^s first integral of Φ in the strong sense if

- (1) f is constant on members of \mathcal{F} , and
- (2) df vanishes nowhere in \mathbb{R}^2 .

PROPOSITION 1. There exist C^{∞} direction fields Φ on \mathbb{R}^2 which do not have any C^1 first integrals in the strong sense.

Proof. We will construct an example on a suitable domain \mathcal{D} instead of the plane. Let $b: \mathbf{R} \to \mathbf{R}$ be defined such that

- (1) b is C^{∞} ,
- (2) b(x) = 1, for $x \le -1/2$, and
- (3) b(x) = 0, for $x \ge 1/2$.

Also, let $g: [0, \infty) \to [0, \infty)$ be defined such that

- (1) g is C^0 and g(0) = 0, and
- (2) g is C^{∞} on $(0, \infty)$ and g'(x) > 0 for x > 0.

Denote the open upper half-plane by $\mathcal H$ and define a transformation τ : $\mathcal H \to \mathcal H$ by

$$(u,v) = \tau(x,c) = (x,cb(x) + g(c)(1-b(x))).$$

Clearly τ is a C^{∞} diffeomorphism. Therefore, the tangent directions to the curves $x \to \tau(x,c)$ determines a C^{∞} direction field which is denoted by ϕ . Let \mathscr{D} be the complement of $\{(u,v) | -1 \le u \le 1 \text{ and } v \le 0\}$. Note that ϕ is horizontal for $u \le -1/2$ and $u \ge 1/2$; consequently we can extend ϕ to a C^{∞} direction field Φ on \mathscr{D} by requiring that Φ be horizontal where $v \le 0$ on \mathscr{D} . See Figure 1 which displays \mathscr{D} and the integral curves of Φ . Let g'(0+) denote the derivative of g at 0 from the right. Clearly there exist g satisfying (1) and (2) above as well as g'(0+)=0.

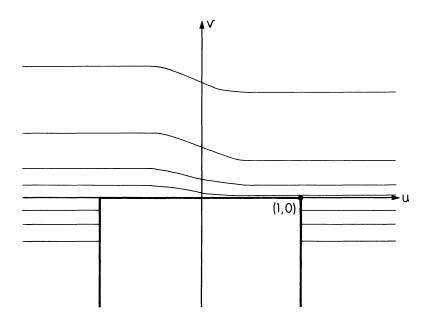


FIGURE 1

Let f be a C^1 function on \mathcal{D} which is constant on the integral curves of Φ . We will show that if g has the properties just prescribed then $df_{(u,v)} = 0$ for v = 0 and u < -1. For any u < -1 we have f(u,t) = f(2, g(t)), for $t \ge 0$, by construction. Consequently,

$$\frac{\partial f}{\partial t}(u,0) = \frac{\partial f}{\partial t}(2,0) \cdot g'(0+) = 0.$$

Since f(x, 0) is constant for x near u, we have $df_{(u,0)} = 0$.

REMARK. The example presented in this proof was inspired by an observation of Hans Samelson.

In the light of Proposition 1, one could ask for a weaker definition of the first integral of Φ .

DEFINITION 2. Let I be an interval of real numbers. A C^1 curve Υ : $I \to \mathbb{R}^2$ is said to be *transversal* to Φ if $\Upsilon'(t) \notin \Phi(\Upsilon(t))$, for all $t \in I$. A C^s function $f: \mathbb{R}^2 \to \mathbb{R}$ is said to be a C^s first integral of Φ in the weak sense if

- (1) f is constant on members of \mathcal{F} , and
- (2) f is strictly monotonic on all curves transversal to Φ .

However, this or perhaps even a weaker definition will not allow for the existence of a C^r first integral in all cases where Φ is a C^r direction field on \mathbb{R}^2 .

THEOREM 1. There exists on \mathbf{R}^2 a C^{∞} direction field Φ for which the following holds: there is an open set $U \subset \mathbf{R}^2$ such that if $f: \mathbf{R}^2 \to \mathbf{R}$ is C^1 and constant on integral curves of Φ then f is constant on U.

Proof. We will construct such a field on a suitable domain \mathcal{D} rather than on \mathbb{R}^2 . The idea behind the example is to use repeatedly the construction in the proof of Proposition 1 to obtain in U a dense subset on which df = 0; then by continuity df = 0 on U.

The domain \mathscr{D} to be constructed will be contained in $(-\infty, \infty) \times (0, 1)$ and $\{0\} \times (0, 1) \subset \mathscr{D}$. The field Φ is constructed so that

(i) if f is C^1 and constant on members of \mathscr{F} , then $df_{(0,y)} = 0$, where y is a dyadic between 0 and 1.

By continuity $df_{(0,y)} = 0$ for 0 < y < 1. Hence f is constant on $\{0\} \times (0,1)$. Moreover, Φ is constructed so that

(ii) if a member of \mathscr{F} meets $\{0\} \times (0,1)$, then it meets $\{0\} \times (0,1)$ transversally.

Consequently there is a neighborhood, U, of $\{0\} \times (0,1)$ on which f must be constant and this neighborhood may be chosen independently of f. We now proceed to construct the field Φ satisfying properties (i) and (ii).

Let Φ_0 be the standard horizontal direction field on $\mathcal{D}_0 = (-\infty, \infty) \times (0, 1)$. Modify Φ_0 on x > 0 to obtain a field Φ_1 on a subset $\mathcal{D}_1 = \mathcal{D}_0 - \mathcal{B}_1$ of \mathcal{D}_0 as shown in Figure 2, where \mathcal{B}_1 is the hatched region. The field Φ_1 is constructed on $(0, \infty) \times (1/2, 1)$ in a manner analogous to that of the C^∞ direction field Φ appearing in the proof of Proposition 1 so that if f is constant on integral curves of Φ_1 then df = 0 at (0, 1/2). Now note that the part of Φ_1 on $(0, \infty) \times (1/2, 1)$ and the part of Φ_1 on $(0, \infty) \times (0, 1/2)$ below the hatched region of Figure 2 are equivalent in an obvious manner to Φ_0 on \mathcal{D}_0 . Therefore, we can apply the same modification described above to each of these parts to obtain a field Φ_2 on a domain \mathcal{D}_2 as shown in Figure 3. The only changes taking place occur for x > 1. Now if f is constant on integral curves of Φ_2 , then df = 0 on $\{(0, 1/4), (0, 1/2), (0, 3/4)\}$. We continue the iteration until we obtain a field Φ on a domain \mathcal{D} which satisfies (i) and (ii). Clearly the resulting domain \mathcal{D} is open, connected, and simply connected.

REMARK. Suppose the hatched regions in Figures 2 and 3 and in subsequent iterations are constructed so that their upper and lower boundary curves meet tangentially. In fact this is the way they appear in Figures 2 and 3. Then Φ extends continuously to the boundary of $\mathcal D$ by requiring, as appropriate, that Φ be horizontal or tangent to the boundary

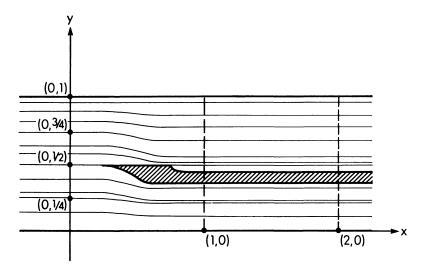


FIGURE 2

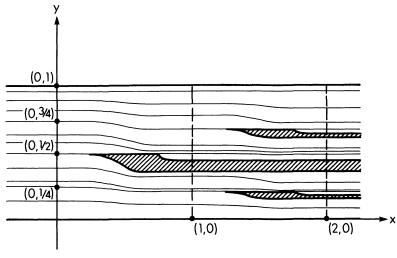


FIGURE 3

at each point of the boundary. In fact, for this extended Φ on $\overline{\mathcal{D}}$,

$$\lim_{x \to \infty} \Phi(x, y) = \text{horizontal}$$

because the modifications that occur further and further to the right in the construction of Φ are scaled down more and more in the vertical direction, but there is no scaling in the horizontal direction. Hence Φ extends to a continuous direction field on the closure of \mathscr{D} in $\mathbf{R}^2 \cup \{\text{point at infinity}\}$.

COROLLARY. There is a first order linear homogeneous partial differential equation with C^{∞} coefficients defined on \mathbb{R}^2 containing an open subset U such that any global C^1 solution of the p.d.e. is constant on U.

Proof. Let Φ be the direction field given in the proof of Theorem 1. There is a nonvanishing C^{∞} vector field X with $X(P) \in \Phi(P)$, for all P. Clearly Xu = 0 is the p.d.e. with the required properties.

2. Existence Theorems. We turn our attention to finding necessary and sufficient conditions on a C^r direction field Φ in order that it possesses a C^r first integral in the strong sense.

DEFINITION 3. Give \mathscr{F} the quotient topology induced from \mathbb{R}^2 and let π : $\mathbb{R}^2 \to \mathscr{F}$ be the natural projection of \mathbb{R}^2 onto \mathscr{F} . Let \mathscr{I} , $\mathscr{J} \in \mathscr{F}$. We say that \mathscr{I} is related to \mathscr{I} if $U \cap V \neq \varnothing$ whenever U and V are open sets

of \mathcal{F} , $\mathcal{I} \in U$, and $\mathcal{I} \in V$; i.e., \mathcal{I} and \mathcal{I} cannot be separated by open sets. Suppose that \mathscr{I} is related to \mathscr{I} . This means that, given $P \in \mathscr{I}$ and $Q \in \mathcal{J}$, all integral curves of Φ that pass through a sufficiently small neighborhood of P on a suitable side of \mathcal{I} also pass through and cover an appropriate "half" of a certain neighborhood of Q. See the curves u < -1, v = 0 and u > 1, v = 0 in Figure 1. Given transversals α , resp. β , of \mathcal{I} , resp. \mathcal{J} , (properly oriented) such that $\alpha(0) = P$ and $\beta(0) = Q$, there clearly exists a unique continuous monotone function $\tau: [0, \varepsilon) \to [0, \varepsilon)$, for some $\varepsilon > 0$, such that $\pi \circ \alpha = \pi \circ \beta \circ \tau$ on $[0, \varepsilon)$. We say the related \mathscr{I} and \mathscr{J} are r-compatible if τ is C^r on $[0, \varepsilon)$, i.e., it is C^r -extendable to $(-\varepsilon, \varepsilon)$, and $\tau'(0) > 0$. The idea of r-compatibility is well-defined since the definition does not depend on the choice of the transversal curves, α and B; this follows from standard results from the theory of ordinary differential equations. If $\mathcal{I} = \mathcal{I}$ then, of course, \mathcal{I} is related to \mathcal{I} , but \mathcal{I} is also r-compatible with \mathcal{I} again by standard results from the theory of ordinary differential equations. Finally, Φ is said to be r-normal if each related pair of members of \mathcal{F} is r-compatible.

Obviously the direction fields constructed in the proofs of Proposition 1 and Theorem 1 are not even 1-normal.

THEOREM 2. Let Φ be a C^r direction field on \mathbb{R}^2 . A necessary and sufficient condition for Φ to possess a C^r first integral in the strong sense is that Φ be r-normal.

Proof. Suppose f is a C^r first integral of Φ on \mathbb{R}^2 in the strong sense. Hence f is constant on members of \mathscr{F} and df does not vanish on \mathbb{R}^2 . Assume \mathscr{I} and \mathscr{I} are distinct related members of \mathscr{F} . The function τ , defined by relatedness, clearly satisfies the relation $f \circ \alpha = f \circ \beta \circ \tau$. Since $f \circ \alpha$ and $f \circ \beta$ have non-zero derivatives at 0 it follows that τ is C^r and $\tau'(0) \neq 0$. Therefore \mathscr{I} and \mathscr{I} are r-compatible. Consequently Φ is r-normal.

Now suppose Φ is r-normal. We define a flow-box at $P \in \mathbb{R}^2$ to be a diffeomorphism $\phi \colon [-1,1] \times [-1,1] \to \mathbb{R}^2$ with $\phi(0,0) = P$ such that $\phi([-1,1] \times \{\eta\})$ goes into an integral curve of Φ for $|\eta| \le 1$. That ϕ is a diffeomorphism on a closed subset of \mathbb{R}^2 necessarily means that ϕ is extendable as a diffeomorphism to a neighborhood of $[-1,1] \times [-1,1]$ in \mathbb{R}^2 . Flow-boxes exist for each P in the plane. Let $\{S_1, S_2, \ldots\}$ be a sequence of flow-boxes whose interiors, S_i^0 , $i=1,2,\ldots$, cover the plane. For any set W in the plane, define the saturation \tilde{W} of W to be the union of the integral curves of Φ through W. It is well known that if W is open and connected then so is \tilde{W} .

On the interior of \tilde{S}_1 define g_1 : $\tilde{S}_1^0 \to \mathbf{R}$ by requiring that g_1 be constant on members of \mathscr{F} and equal to η (in the obvious sense) when restricted to S_1^0 . This g_1 is C^r and $dg_1 \neq 0$ at any point. If $\tilde{S}_1^0 = \mathbf{R}^2$, we are done. If not, we proceed as follows. For $i = 1, 2, \ldots$, let $h_i : \mathbf{R} \to \mathbf{R}$ be a C^{∞} diffeomorphism satisfying the following:

- (i) $h_i | [-i + 1, i 1] = identity,$
- (ii) $h_i(\mathbf{R}) \subset [-i, i]$.

Set $f_1 = h_1 \circ g_1$. Of course, f_1 is C^r and $df_1 \neq 0$ at any point. Let n_2 be the smallest n > 1 with $S_n^0 \nsubseteq \tilde{S}_1^0$, but $S_n^0 \cap \tilde{S}_1^0 \neq \emptyset$; n_2 exists by the connectedness of the plane. We claim $S_{n_2} \cap \tilde{S}_1^0$ is connected. If not, pick a point "between" two components, and consider the integral curve of Φ through it. It is an immediate consequence of Bendixon's Theorem [5, p. 219] that this curve goes to ∞ in both directions and separates the plane into two open subsets. Clearly \tilde{S}_1^0 intersects both parts, contradicting its connectedness. Now the r-normality of Φ allows us to extend f_1 to a C^r -function on S_{n_2} , constant on the integral curves of Φ and with differential nowhere 0; for $r < \infty$, this is easy, while for $r = \infty$ one may use the Borel Extension Lemma [2]. And this function extends by constancy on Φ integral curves to a function g_2 : $\tilde{S}_1^0 \cup \tilde{S}_{n_2}^0 \to \mathbb{R}$. Then set $f_2 = h_2 \circ g_2$. Clearly f_2 is a first integral of Φ in the strong sense on $\tilde{S}_1^0 \cup \tilde{S}_{n_2}^0$. Its domain, $\tilde{S}_1^0 \cup \tilde{S}_{n_2}^0$, is again connected and its range being contained in [-2, 2] is not all of \mathbb{R} . Also f_2 agrees with f_1 on \tilde{S}_1^0 , by the definition of h_2 . Thus we may iterate this procedure, if necessary. Clearly this uses up all the S_i by the connectedness of the plane.

The result of E. Kamke [3] and R. Finn [1] for the simply connected case follows easily from Theorem 2.

COROLLARY 1. Let Φ be a C^r direction field defined on a plane domain \mathscr{E} . Let \mathscr{D} be a simply connected plane domain such that $\overline{\mathscr{D}}$ is a compact subset of \mathscr{E} . Then $\Phi \setminus \mathscr{D}$ has a C^r first integral in the strong sense.

Proof. Suppose \mathscr{I}_1 and \mathscr{I}_2 are distinct related members of \mathscr{F} . Using standard results from the theory of o.d.e. and the fact that $\overline{\mathscr{D}}$ is compact and contained in \mathscr{E} , we may show there exists a maximal integral curve \mathscr{I} of Φ in \mathscr{E} such that $\mathscr{I}_n \subset \mathscr{I}$, for n = 1, 2. Consequently \mathscr{I}_1 and \mathscr{I}_2 are r-compatible. Hence $\Phi \mid \mathscr{D}$ is r-normal and the corollary follows from Theorem 2.

Suppose that whenever the maximal integral curves \mathscr{I} and \mathscr{I} of Φ are related it follows that $\mathscr{I} = \mathscr{I}$. This implication is clearly equivalent to the statement that \mathscr{F} with its quotient topology is a Hausdorff space.

Also, it is an immediate consequence of this implication that Φ is r-normal. These observations yield the next corollary.

COROLLARY 2. Let Φ be a C^r direction field on \mathbb{R}^2 . Suppose the space of maximal integral curves, \mathscr{F} , of Φ is a Hausdorff space. Then Φ has a C^r first integral in the strong sense.

REMARK 1. By using an induction proof similar to that employed in the proof of Theorem 2 and W. Kaplan's Theorem 11 from [4] in place of Bendixson's Theorem, a shorter and more transparent proof may be given of W. Kaplan's result that regular curve-families possess "continuous first integrals", Theorem 42 of [4]. However, we lose all the results on the structure of such curve-families that W. Kaplan obtained in getting his result.

REMARK 2. Suppose that \mathcal{F} contains a finite number of integral curves that are related and not r-compatible. Then it seems reasonable to conjecture that Φ should possess a C^r first integral in the weak sense. The requirement that the number of such curves be finite is necessary; this is a consequence of the example appearing in the proof of Theorem 1.

We would like to strengthen the result of Theorem 2 by showing that if Φ is r-normal then Φ can be "uniformized." Precisely, we will show that there exists a C^r local diffeomorphism $\mu \colon \mathbf{R}^2 \to \mathbf{R}^2$ such that Φ is mapped under μ into the (constant) vertical direction field. First we need the following lemma.

LEMMA. Let $f: \mathbb{R}^2 \to \mathbb{R}$ be a C^r function whose differential, df, never vanishes. Then there exists a C^r function $g: \mathbb{R}^2 \to \mathbb{R}$ such that $df \land dg > 0$.

Proof. We will prove this lemma under the assumption that $r = \infty$. The proof of this result for $r < \infty$ is somewhat easier and ought to be suggested by the proof for the case $r = \infty$.

Throughout this proof let $b: \mathbf{R} \to \mathbf{R}$ be a C^{∞} function satisfying the following conditions:

- (1) b(t) = 0, for $|t| \ge 1$.
- (2) $0 < b(t) \le 1$, for |t| < 1.

Also suppose that $l: \mathbf{R} \to \mathbf{R}$ is a fixed C^{∞} function satisfying the following conditions:

- (1) l(t) = 0, for $t \le -1$.
- (2) l(t) = 1, for $t \ge 1$.
- (3) l'(t) > 0, for |t| < 1.

For each point $P \in \mathbb{R}^2$ there exists an open neighborhood V of P such that \overline{V} is compact; in addition, there exists a coordinate system (x, y): $V \to (-2, 2) \times (-2, 2)$ such that

- (a) $x = \mu(f a)$, for reals a and μ with $\mu > 0$, and
- (b) $dx \wedge dy > 0$.

Note that x is defined on all of \mathbf{R}^2 and that $df \wedge dy > 0$. Hence there exists a countable collection of such V's which we denote by $\{V_k \mid k \in \mathbf{Z}^+\}$ with associated coordinates $x_k = \mu_k (f - a_k)$ and y_k such that $\{U_k \mid k \in \mathbf{Z}^+\}$ covers \mathbf{R}^2 where $U_k = (x_k, y_k)^{-1}[(-1, 1) \times (-1, 1)]$. For each $k \in \mathbf{Z}^+$ we define a function $g_k \colon \mathbf{R}^2 \to \mathbf{R}$ as follows: On V_k let $g_k = b(x_k)l(y_k)$. On $\{P \in \mathbf{R}^2 \mid |x_k(P)| > 1\}$ let $g_k = 0$. Let \mathscr{E}_k be the component of $\{P \in \mathbf{R}^2 \mid |x_k(P)| < 2\}$ that contains U_k . The curves $y_k = \pm 1$ separate \mathscr{E}_k into three connected components; let \mathscr{A}_k , resp. \mathscr{B}_k , be that component of $\mathscr{E}_k - \{P \in \mathbf{R}^2 \mid y_k(P) = \pm 1\}$ containing points where $y_k > 1$, resp. $y_k < -1$. Let $g_k = b(x_k)$ on \mathscr{A}_k and suppose $g_k = 0$ on \mathscr{B}_k and on $\{P \in \mathbf{R}^2 \mid |x_k(P)| < 2\} - \mathscr{E}_k$. The function g_k so defined is indeed a well-defined C^∞ function on \mathscr{D} . Note that $|g_k| \leq 1$ on \mathbf{R}^2 . Also $dg_k \equiv 0 \pmod{df}$ on $\mathbf{R}^2 - U_k$ since $dx_k = \mu_k df$ and $dg_k \equiv b(x_k)l'(y_k)dy \pmod{df}$ on U_k . Hence $df \wedge dg_k \geq 0$ and, in fact, $df \wedge dg_k > 0$ on U_k , for $k \in \mathbf{Z}^+$.

Introduce a metric \langle , \rangle on \mathbb{R}^2 by setting

$$\langle , \rangle = (df)^2 + \omega^2$$

where ω is a 1-form on \mathbb{R}^2 such that $df \wedge \omega > 0$. If Ψ is a symmetric multilinear form on \mathbb{R}^2 let $\|\Psi\|$: $\mathbb{R}^2 \to \mathbb{R}$ denote the norm of Ψ with respect to $\langle \ , \ \rangle$. For j > 0, let $d^{(j)}g_k$ denote the jth order differential of g_k ; of course, we write dg_k for $d^{(1)}g_k$. Off $\mathscr{A}_k \cup U_k$ necessarily $d^{(j)}g_k = 0$ for j > 0. On \mathscr{A}_k , $d^{(j)}g_k = b^{(j)}(x_k)\mu_k^j(df)^j$, where $(df)^j$ denotes the jth symmetric product of df with itself. Consequently, there exists a constant M_k' such that $\|d^{(j)}g_k\| < M_k'$ on A_k , for $1 \le j \le k$. Since U_k has compact closure there exists a constant M_k'' such that $\|d^{(j)}g_k\| < M_k''$ on U_k for $1 \le j \le k$. Let $M_k = \max\{1, M_k', M_k''\}$. Set $g = \sum_{k=1}^{\infty} 2^{-k} M_k^{-1} g_k$; since $|2^{-k}M_k^{-1}g_k| \le 2^{-k}$, for all k, the series converges uniformly to g. Moreover, $\sum_{k=1}^{\infty} 2^{-k} M_k^{-1} d^{(j)} g_k$ converges uniformly, for j > 0, since $\|2^{-k}M_k^{-1}d^{(j)}g_k\| \le 2^{-k}$ for $k \ge j$. Hence g is C^{∞} on \mathbb{R}^2 . In particular, $dg = \sum_{k=1}^{\infty} 2^{-k} M_k^{-1} dg_k$; thus $df \wedge dg = \sum_{k=1}^{\infty} 2^{-k} M_k^{-1} df \wedge dg_k > 0$ since, as noted above, $df \wedge dg_k \ge 0$, $df \wedge dg_k > 0$ on U_k , for all k, and $\{U_k\}$ covers \mathbb{R}^2 .

REMARK. Note that the lemma still holds if we replace \mathbb{R}^2 by a domain which is not simply connected.

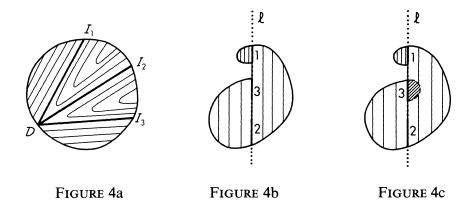
We remind the reader that a C^r local diffeomorphism $\mu: \mathbb{R}^2 \to \mathbb{R}^2$ is a C^r map whose differential, $d\mu$, is an isomorphism at each point of \mathbb{R}^2 . Hence locally μ has a C^r inverse. If Φ is a direction field on \mathbb{R}^2 , we can use $d\mu$ to assign to $\Phi(P)$ the direction $d\mu(\Phi(P))$ at $\mu(P) \in \mu(\mathbb{R}^2)$, for each $P \in \mathbb{R}^2$. In general this procedure will not define a direction field on $\mu(\mathbb{R}^2)$, but if it does the resulting direction field is denoted by $d\mu(\Phi)$.

THEOREM 3. Let Φ be a C^r direction field on \mathbb{R}^2 . Then Φ is r-normal if and only if there exists a C^r local diffeomorphism $\mu \colon \mathbb{R}^2 \to \mathbb{R}^2$ such that $d\mu(\Phi)$ is the (constant) vertical direction field.

Remark. The condition that $d\mu(\Phi)$ be the vertical direction field is equivalent to asserting that μ maps members of $\mathscr F$ into vertical line segments.

Proof. The necessity of Φ being r-normal is obvious. On the other hand, if Φ is r-normal, then Φ possesses a C^r first integral $f: \mathbb{R}^2 \to \mathbb{R}$ in the strong sense. Then the lemma assures the existence of a C^r function $g: \mathbb{R}^2 \to \mathbb{R}$ such that $df \wedge dg > 0$. Set $\mu = (f, g)$. Clearly μ is a C^r local diffeomorphism since $df \wedge dg > 0$. It is equally clear that $d\mu(\Phi)$ is vertical since $df(\Phi) = 0$.

One cannot help wondering whether or not it is possible to insist that the mapping μ in Theorem 3 be a diffeomorphism rather than a local diffeomorphism. However, the following example with R² again replaced by a suitable domain \mathcal{D} shows that Theorem 3 is the best one can hope for. Consider the normal direction field Φ whose maximal integral curves are indicated in Figure 4a by heavy and light curves. Suppose there exists a diffeomorphism $\mu: \mathcal{D} \to \mu(\mathcal{D}) \subset \mathbb{R}^2$ such that $d\mu(\Phi)$ is vertical. The members of \mathcal{F} indicated by the heavier lines and labeled $\mathcal{I}_1, \mathcal{I}_2$, and \mathcal{I}_3 in Figure 4a must be mapped by μ to vertical line segments all of which lie in the same line ℓ of \mathbb{R}^2 . The line ℓ is indicated in Figure 4b by dots; the images of \mathcal{I}_1 , \mathcal{I}_2 , and \mathcal{I}_3 under μ are indicated by heavy vertical line segments and are labeled simply by 1, 2, and 3, respectively. The part of \mathcal{D} that lies on and above \mathcal{I}_3 must be mapped by μ to the sort of region depicted in Figure 4b. The light vertical lines in Figure 4b indicate the images of members of \mathcal{F} under μ . Necessarily the part of \mathcal{D} that lies below \mathcal{I}_3 must be mapped by μ to a region of the sort indicated by the diagonal hatching in Figure 4c. This contradicts the assumption that μ is a diffeomorphism. Hence it is impossible to find a diffeomorphism μ : $\mathscr{D} \to \mathbb{R}^2$ such that $d\mu(\Phi)$ is vertical. There are other examples in the



literature of direction fields Φ defined on simply connected plane domains such that there exist no diffeomorphisms μ which "uniformize" Φ . See, for example, Finn [1, Figure 3].

Suppose Φ and Ψ are C^r direction fields on \mathbb{R}^2 . We say that Φ and Ψ are *independent* if $\Phi(P) \neq \Psi(P)$, for all $P \in \mathbb{R}^2$.

THEOREM 4. Suppose Φ and Ψ are independent C^r direction fields on \mathbf{R}^2 . Both Φ and Ψ are r-normal if and only if there exists a local diffeomorphism $\mu \colon \mathbf{R}^2 \to \mathbf{R}^2$ such that $d\mu(\Phi)$ is the vertical direction field and $d\mu(\Psi)$ is the horizontal directional field.

Proof. Clearly Φ and Ψ must be r-normal if $d\mu(\Phi)$ and $d\mu(\Psi)$ are constant direction fields for some local diffeomorphism μ . On the other hand, if Φ and Ψ are r-normal then Theorem 2 implies there exists C^r first integrals f and g for Φ and Ψ , resp., in the strong sense. Since Φ and Ψ are independent, it follows that $df \wedge dg$ never vanishes. Setting $\mu = (f,g)$ we obtain the desired C^r local diffeomorphism.

3. Applications. We shall apply our results to the theory of differentiable manifolds and to the normalization of second order linear partial differential equations defined on simply connected plane domains.

Suppose M is a C^{∞} differentiable manifold and $\phi \colon \mathbb{R}^2 \to M$ is a C^{r+1} mapping. We say ϕ is a rank 1 mapping if the differential of ϕ at P, denoted $d\phi_{|P}$, has rank 1 for each $P \in \mathbb{R}^2$. If ϕ is a rank 1 mapping, then a C^r direction field Φ may be defined on \mathbb{R}^2 by setting

$$\Phi(P) = \ker d\phi_{|P},$$

for all $P \in \mathbb{R}^2$. We will also denote this field Φ by ker $d\phi$.

THEOREM 4. Suppose $\phi: \mathbb{R}^2 \to M$ is a C^{r+1} mapping from \mathbb{R}^2 into a differentiable manifold M. If ϕ is a rank 1 mapping then there exists a C^r local diffeomorphism $\mu: \mathbb{R}^2 \to \mathbb{R}^2$ which maps $\ker d\phi$ onto the vertical direction field on $\mu(\mathcal{D})$.

Proof. By Theorem 3, it is enough to show that $\Phi = \ker d\phi$ is r-normal. Thus let $\mathscr I$ and $\mathscr I$ be related members of $\mathscr F$. Let α , β : $(-\varepsilon, \varepsilon) \to \mathbb R^2$ be curves having all the properties given to the curves with the same names that appear in Definition 3. Then $\phi \circ \alpha$, $\phi \circ \beta$: $(-\varepsilon, \varepsilon) \to \mu$ are C^{r+1} curves in M with nonvanishing velocities. Also $\phi \circ \alpha([0, \varepsilon)) \cap \phi \circ \beta([0, \varepsilon)) \neq \varnothing$. By introducing a Riemannian metric on M we can reparametrize α and β , resp., with respect to the arc length along $\phi \circ \alpha$ and $\phi \circ \beta$, resp., measured from $\phi \circ \alpha(0) = \phi \circ \beta(0)$ in the direction of $\phi \circ \alpha([0, \varepsilon)) \cap \phi \circ \beta([0, \varepsilon))$. With respect to these new arc length parameters, the function τ : $[0, \varepsilon) \to [0, \varepsilon)$ introduced in Definition 3 is the identity function. Hence τ is C' on $[0, \varepsilon)$ and $\tau'(0) = 1 > 0$. Thus $\mathscr I$ and $\mathscr I$ are r-compatible. This proves $\ker d\phi$ is r-normal.

REMARK. We may view μ : $\mathbf{R}^2 \to \mathbf{R}^2$ as a global "coordinate system" on \mathbf{R}^2 relative to which the mapping ϕ has a particularly simple form since ϕ depends on just one "coordinate" of this "coordinate system." As an application of the sort of global results one may obtain from this kind of "coordinate system" see Theorem 1 in [7].

We now turn our attention to normalizing second order partial differential equations of the form

(1)
$$a(x, y)u_{xx} + 2b(x, y)u_{xy} + c(x, y)u_{yy} + d(x, y, u, u_x, u_y) = 0$$

defined in a simply connected plane domain \mathscr{D} . We assume that $a^2 + b^2 + c^2 \neq 0$ and a, b, c are of class C^2 throughout \mathscr{D} . If (1) is hyperbolic on \mathscr{D} then it determines a pair of independent C^2 direction fields on \mathscr{D} , the characteristic direction fields, which we denote by Φ and Ψ . If both Φ and Ψ are 2-normal in \mathscr{D} then Theorem 4 asserts the existence of a C^2 local diffeomorphism $\mu \colon \mathscr{D} \to \mathbb{R}^2$ which maps the characteristic curves of (1) into vertical and horizontal lines in \mathbb{R}^2 . Suppose $\mu = (\xi, \eta)$. Since μ is a C^2 local diffeomorphism, locally (ξ, η) is a C^2 coordinate system in \mathscr{D} . Hence $\partial/\partial \xi, \partial/\partial \eta, \partial^2/\partial \xi^2, \partial^2/\partial \xi \partial \eta$, and $\partial^2/\partial \eta^2$ make sense throughout \mathscr{D} . Hence with respect to the "coordinate system" (ξ, η) the equation (1) takes on its normal form

(2)
$$u_{\xi\eta} + \delta(\xi, \eta, u, u_{\xi}, u_{\eta}) = 0$$

on \mathcal{D} , where admittedly u and δ are multiple-valued functions of ξ and η . We may view the local diffeomorphism μ as changing (1) on \mathcal{D} into (2) on the non-schlicht domain $\mu(\mathcal{D})$, i.e., a self-overlapping domain like that depicted in Figure 4c. Domains of influence and determinacy are still meaningful for non-schlicht domains; one just must be careful not to jump from one "level" to another "level" of such a domain. Hence $\mu(\mathcal{D})$ is appropriate for the study of global solutions of (1).

If (1) was parabolic on \mathcal{D} , we should only have to assume that its field of characteristic directions was 2-normal in order to be able to apply Theorem 3 and then make remarks similar to the above about (1) in this case.

REFERENCES

- [1] R. Finn, On the uniformization of plane direction fields, and of second-order partial differential operations, Proc. Camb. Phil. Soc., 73 (1973), 87-109.
- [2] M. Golubitsky and V. Guillemin, Stable Mappings and Their Singularities, Springer-Verlag, New York, Heidelberg, Berlin, 1973.
- [3] E. Kamke, Über die partielle Differentialgleichung $f(x, y)\partial z/\partial x + g(x, y)\partial z/\partial y = h(x, y)$. II, Math. Z., **42** (1936), 287–300.
- [4] W. Kaplan, Regular curve-families filling the plane, I, Duke Math. J., 7 (1940), 154-185.
- [5] S. Lefschetz, Differential Equations: Geometric Theory, Interscience Publishers, Inc., New York, 1957.
- [6] T. Wazewski, Sur un problème de caractère intégral relatif à l'équation $\partial z/\partial x + Q(x, y)\partial z/\partial y = 0$, Mathematica Cluj, 8 (1934), 103-116.
- [7] J. Weiner, The Gauss map for surfaces-Part I. The affine case, Trans. Amer. Math. Soc., 293 (1986), 431-446.

Received August 2, 1983.

University of Hawaii at Manoa 2565 The Mall Honolulu, HI 96822

PACIFIC JOURNAL OF MATHEMATICS **EDITORS**

V. S. VARADARAJAN (Managing Editor) University of California Los Angeles, CA 90024

HERBERT CLEMENS University of Utah Salt Lake City, UT 84112

R. FINN Stanford University Stanford, CA 94305 HERMANN FLASCHKA University of Arizona Tucson, AZ 85721

RAMESH A. GANGOLLI University of Washington Seattle, WA 98195

VAUGHAN F. R. JONES University of California Berkeley, CA 94720

ROBION KIRBY University of California Berkeley, CA 94720

C. C. MOORE University of California Berkeley, CA 94720

HAROLD STARK

University of California, San Diego

La Jolla, CA 92093

ASSOCIATE EDITORS

R. ARENS

E. F. BECKENBACH (1906-1982)

B. H. NEUMANN

F. WOLF

K. YOSHIDA

SUPPORTING INSTITUTIONS

UNIVERSITY OF ARIZONA UNIVERSITY OF BRITISH COLUMBIA CALIFORNIA INSTITUTE OF TECHNOLOGY STANFORD UNIVERSITY UNIVERSITY OF CALIFORNIA MONTANA STATE UNIVERSITY UNIVERSITY OF NEVADA, RENO NEW MEXICO STATE UNIVERSITY OREGON STATE UNIVERSITY

UNIVERSITY OF OREGON UNIVERSITY OF SOUTHERN CALIFORNIA UNIVERSITY OF HAWAII UNIVERSITY OF TOKYO UNIVERSITY OF UTAH WASHINGTON STATE UNIVERSITY UNIVERSITY OF WASHINGTON

Pacific Journal of Mathematics

Vol. 132, No. 1 January, 1988

Scott W. Brown, Full analytic subspaces for contractions with rich spectrum	n1
Robert Main Burton, Jr. and Tae-Sung Kim, An invariance principle for	
associated random fields	11
Ana M. Viola-Prioli and Jorge Viola-Prioli, Rings whose kernel functors	
are linearly ordered	21
David E. Handelman, Representing polynomials by positive linear	
functions on compact convex polyhedra	35
Patrick Keef, On the Tor functor and some classes of abelian groups	63
Dennis R. Malm, Simplicity of partial and Schmidt differential operator	
rings	85
José M. Montesinos and Carmen Safont, On the Birman invariants of	
Heegaard splittings	113
N. P. Mukherjee and Prabir Bhattacharya, The normal index of a finite	
group	143
Mario Petrich and Norman R. Reilly, Semigroups generated by certain	
operators on varieties of completely regular semigroups	151
Robert Tijdeman and Lian Xiang Wang, Sums of products of powers of	
given prime numbers	177
Joel Larry Weiner, First integrals for a direction field on a simply	
connected plane domain	195