

Distance one lens space fillings and band surgery on the trefoil knot

TYE LIDMAN
ALLISON H MOORE
MARIEL VAZOUEZ

We prove that if the lens space L(n,1) is obtained by a surgery along a knot in the lens space L(3,1) that is distance one from the meridional slope, then n is in $\{-6, \pm 1, \pm 2, 3, 4, 7\}$. This result yields a classification of the coherent and noncoherent band surgeries from the trefoil to T(2,n) torus knots and links. The main result is proved by studying the behavior of the Heegaard Floer d-invariants under integral surgery along knots in L(3,1). The classification of band surgeries between the trefoil and torus knots and links is motivated by local reconnection processes in nature, which are modeled as band surgeries. Of particular interest is the study of recombination on circular DNA molecules.

57M25, 57M27, 57R58; 92E10

1 Introduction

The question of whether Dehn surgery along a knot K in the three-sphere yields a three-manifold with finite fundamental group is a topic of long-standing interest, particularly the case of cyclic surgeries. The problem remains open, although substantial progress has been made towards classifying the knots in the three-sphere admitting lens space surgeries; see Baker [4; 5], Berge [9], Bleiler and Litherland [11], Goda and Teragaito [30], Hedden [35], Ozsváth and Szabó [55] and Rasmussen [61]. When the exterior of the knot is Seifert fibered, there may be infinitely many cyclic surgery slopes, such as for a torus knot in the three-sphere; see Moser [50]. In contrast, the celebrated cyclic surgery theorem (see Culler, Gordon, Luecke and Shalen [21]) implies that if a compact, connected, orientable, irreducible three-manifold with torus boundary is not Seifert fibered, then any pair of fillings with cyclic fundamental group has distance at most one. Here, the *distance* between two surgery slopes refers to their minimal geometric intersection number, and a *slope* refers to the isotopy class of an unoriented simple closed curve on the bounding torus. Dehn fillings that are distance one from the fiber slope of a cable space are especially prominent in surgeries yielding prism

Published: 20 October 2019 DOI: 10.2140/agt.2019.19.2439

manifolds; see Bleiler and Hodgson [10]. Fillings distance one from the meridional slope were also exploited by Baker [7] to construct cyclic surgeries on knots in the Poincaré homology sphere.

In this paper, we are particularly interested in Dehn surgeries along knots in L(3,1) which yield other lens spaces. The specific interest in L(3,1) is motivated by the study of local reconnection in nature, such as DNA recombination (discussed below). Note that by taking the knot K to be a core of a genus one Heegaard splitting for L(3,1), one may obtain L(p,q) for all p and q. More generally, since the Seifert structures on L(3,1) are classified (see Geiges and Lange [29]), one could enumerate the Seifert knots in L(3,1) and use this along with the cyclic surgery theorem to characterize lens space fillings when the surgery slopes are of distance greater than one. This strategy does not cover the case where the surgery slopes intersect the meridian of K exactly once. We will refer to these slopes as distance one surgeries, also called integral surgeries. In this article we are specifically concerned with distance one Dehn surgeries along K in L(3,1) yielding L(n,1). We prove:

Theorem 1.1 The lens space L(n, 1) is obtained by a distance one surgery along a knot in the lens space L(3, 1) if and only if n is one of $\pm 1, \pm 2, 3, 4, -6$ or 7.

While Theorem 1.1 may be viewed as a generalization of the lens space realization problem (see Greene [34]), the result was motivated by the study of reconnection events in nature. Reconnection events are observed in a variety of natural settings at many different scales, for example large-scale magnetic reconnection of solar coronal loops, reconnection of fluid vortices, and microscopic recombination on DNA molecules (see eg Kleckner and Irvine [42], Li, Zheng, Peter, Priest, Cheng, Guo, Chen and Mackay [43] and Shimokawa, Ishihara, Grainge, Sherratt and Vazquez [65]). Links of special interest in the physical setting are four-plats, or equivalently two-bridge links, where the branched double covers are lens spaces. In particular, the trefoil T(2,3)is the most probable link formed by any random knotting process (see Rybenkov, Cozzarelli and Vologodskii [62] and Shaw and Wang [64]), and T(2, n) torus links appear naturally when circular DNA is copied within the cell; see Adams, Shekhtman, Zechiedrich, Schmid and Cozzarelli [2]. During a reconnection event, two short chain segments, the reconnection sites, are brought together, cleaved, and the ends are reconnected. When acting on knotted or linked chains, reconnection may change the link type. Reconnection is understood as a band surgery between a pair of links (L_1, L_2) in the three-sphere and is modeled locally by a tangle replacement, where

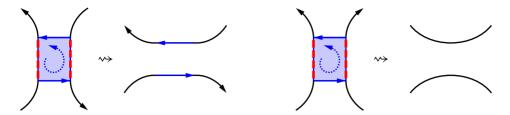


Figure 1: The links L_1 and L_2 differ in a three-ball in which a rational tangle replacement is made. Reconnection sites are schematically indicated in red. A coherent band surgery (left). A noncoherent band surgery (right).

the tangle encloses two reconnection sites as illustrated in Figure 1. Site orientation is important, especially in the physical setting, as explained in Section 5.2. Depending on the relative orientation of the sites, the tangle replacement realizes either a coherent or noncoherent band surgery, as the links are related by attaching a band (see Figure 1). More details on the connection to band surgery are included in Section 5.

We are therefore interested in studying the connection between the trefoil and other torus links by coherent and noncoherent band surgery. The Montesinos trick implies that the branched double covers of two links related by a band surgery are obtained by distance one Dehn fillings of a three-manifold with torus boundary. Because L(n, 1) is the branched double cover of the torus link T(2, n), Theorem 1.1 yields a classification of the coherent and noncoherent band surgeries from the trefoil T(2, 3) to T(2, n) for all n.

Corollary 1.2 The torus knot T(2,n) is obtained from T(2,3) by a noncoherent banding if and only if n is ± 1 , 3 or 7. The torus link T(2,n) is obtained from T(2,3) by a coherent banding if and only if n is ± 2 , 4 or -6.

Proof Theorem 1.1 obstructs the existence of any coherent or noncoherent banding from T(2,3) to T(2,n) when n is not one of the integers listed in the statement. Bandings illustrating the remaining cases are shown in Figures 2 and 3.

In our convention T(2,3) denotes the right-handed trefoil. The statement for the left-handed trefoil is analogous after mirroring. Note that Corollary 1.2 certifies that each of the lens spaces listed in Theorem 1.1 is indeed obtained by a distance one surgery from L(3,1). We remark that a priori, a knot in L(3,1) admitting a distance one lens space surgery to L(n,1) does not necessarily descend to a band move on T(2,3) under the covering involution.

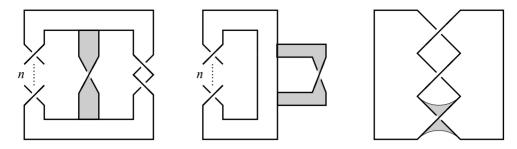


Figure 2: Noncoherent bandings: T(2, n-2) to T(2, n+2) (left), T(2, n) to itself (center), T(2, 3) to the unknot (right).

When n is even, if the linking number of T(2,n) is +n/2, Corollary 1.2 follows as a consequence of the behavior of the signature of a link; see Murasugi [51]. If the linking number is instead -n/2, Corollary 1.2 follows from the characterization of coherent band surgeries between T(2,n) torus links and certain two-bridge knots in [22, Theorem 3.1]. While both coherent and noncoherent band surgeries have biological relevance, more attention in the literature has been paid to the coherent band surgery model (see for example Buck and Ishihara [14], Buck, Ishihara, Rathbun and Shimokawa [15], Darcy, Ishihara, Medikonduri and Shimokawa [22], Ishihara and Shimokawa [39], Ishihara, Shimokawa and Vazquez [40], Shimokawa, Ishihara, Grainge, Sherratt and Vazquez [65] and Stolz, Yoshida, Brasher, Flanner, Ishihara, Sherratt, Shimokawa and Vazquez [68]). This is due in part to the relative difficulty in working with nonorientable surfaces, as is the case with noncoherent band surgery on knots.

Overview of main result The key ingredients in the proof of Theorem 1.1 are a set of formulas, namely [53, Proposition 1.6] of Ni and Wu and its generalizations in Propositions 4.1 and 4.2, which describe the behavior of d-invariants under certain Dehn surgeries. Recall that a d-invariant or correction term is an invariant of the pair (Y, \mathfrak{t}) , where Y is an oriented rational homology sphere and \mathfrak{t} is an element of $\mathrm{Spin}^c(Y) \cong H^2(Y; \mathbb{Z})$. More generally, each d-invariant is a Spin^c rational homology cobordism invariant. This invariant takes the form of a rational number given by the minimal grading of an element in a distinguished submodule of the Heegaard Floer homology, $HF^+(Y,\mathfrak{t})$; see Ozsváth and Szabó [54]. Work of Ni and Wu [53] relates the d-invariants of surgeries along a knot K in S^3 , or more generally a null-homologous knot in an L-space, with a sequence of nonnegative integer-valued invariants V_i , due to Rasmussen [60] (see for reference the local h-invariants in [60] or [53]).

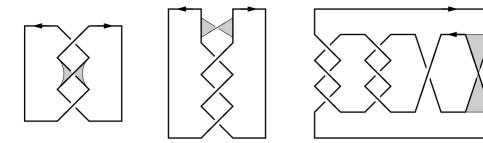


Figure 3: Coherent bandings: T(2,3) to T(2,2) (left), T(2,3) to T(2,4) (center), T(2,-6) to T(2,3) (right) (see also [22, Theorem 5.10]).

With this we now outline the proof of Theorem 1.1. Suppose that L(n, 1) is obtained by surgery along a knot K in L(3, 1). As is explained in Lemma 2.1, the class of |n| modulo 3 determines whether or not K is homologically essential. When $n \equiv 0 \pmod{3}$, we have that K is null-homologous. In this case, we take advantage of the Dehn surgery formula due to Ni and Wu mentioned above and a result of Rasmussen [60, Proposition 7.6] which bounds the difference in the integers V_i as i varies. Then by comparing this to a direct computation of the correction terms for the lens spaces of current interest, we obstruct a surgery from L(3, 1) to L(n, 1) for $n \neq 3$ or -6.

When $|n| \equiv \pm 1 \pmod 3$, we must generalize the correction term surgery formula of Ni and Wu to a setting where K is homologically essential. The technical work related to this generalization makes use of the mapping cone formula for rationally null-homologous knots (see Ozsváth and Szabó [58]), and is contained in Section 4. This surgery formula is summarized in Propositions 4.1 and 4.2, which we then use in a manner similar to that in the null-homologous case. We find that among the oriented lens spaces of order ± 1 modulo 3, $\pm L(2,1)$, L(4,1) and L(7,1) are the only nontrivial lens spaces with a distance one surgery from L(3,1), completing the proof of Theorem 1.1.

Outline In Section 2, we establish some preliminary homological information that will be used throughout and study the Spin^c structures on the two-handle cobordisms arising from distance one surgeries. Section 3 contains the proof of Theorem 1.1, separated into the three cases as described above. Section 4 contains the technical arguments pertaining to Propositions 4.1 and 4.2, which compute d-invariants of certain surgeries along a homologically essential knot in L(3,1). Lastly, in Section 5 we present the biological motivation for the problem in relation with DNA topology and discuss coherent and noncoherent band surgeries more precisely.

2 Preliminaries

2.1 Homological preliminaries

We begin with some basic homological preliminaries on surgery on knots in L(3,1). This will give some immediate obstructions to obtaining certain lens spaces by distance one surgeries. Here we will also set some notation. All singular homology groups will be taken with \mathbb{Z} -coefficients except when specified otherwise.

Let Y denote a rational homology sphere. First, we will use the torsion linking form on homology:

$$\ell k \colon H_1(Y) \times H_1(Y) \to \mathbb{Q}/\mathbb{Z}.$$

See [18] for a thorough exposition on this invariant.

In the case that $H_1(Y)$ is a cyclic group, it is enough to specify the linking form by determining the value $\ell k(x,x)$ for a generator x of $H_1(Y)$ and extending by bilinearity. Consequently, if two rational homology spheres Y_1 and Y_2 have cyclic first homology with linking forms given by n/p and m/p, where p>0, then the two forms are equivalent if and only if $n\equiv ma^2\pmod p$ for some integer a with $\gcd(a,p)=1$. We take the convention that L(p,q) is obtained by (p/q)-surgery on the unknot, and that the linking form is given by q/p. Following these conventions, (p/q)-surgery on any knot in an arbitrary integer homology sphere has linking form q/p as well.

Let K be any knot in Y = L(3,1). The first homology class of K is either trivial or it generates $H_1(Y) = \mathbb{Z}/3$, in which case we say that K is homologically essential. When K is null-homologous, then the surgered manifold $Y_{p/q}(K)$ is well defined and $H_1(Y_{p/q}(K)) = \mathbb{Z}/3 \oplus \mathbb{Z}/p$. When K is homologically essential, there is a unique such homology class up to a choice of an orientation on K. The exterior of K is denoted $M = Y - \mathcal{N}(K)$ and because K is homologically essential, $H_1(M) = \mathbb{Z}$. Recall that the rational longitude ℓ is the unique slope on ∂M which is torsion in $H_1(M)$. In our case, the rational longitude ℓ is null-homologous in M. We write M for a choice of dual peripheral curve to ℓ and take (m,ℓ) as a basis for $H_1(\partial M)$. Let $M(pm+q\ell)$ denote the Dehn filling of M along the curve $pm+q\ell$, where $\gcd(p,q)=1$. It follows that $H_1(M(pm+q\ell))=\mathbb{Z}/p$ and that the linking form of $M(pm+q\ell)$ is

 $^{^1}$ We choose this convention to minimize confusion with signs. The deviation from -q/p to q/p is irrelevant for our purposes, since this change will uniformly switch the sign of each linking form computed in this section. Because ℓk_1 and ℓk_2 are equivalent if and only if $-\ell k_1$ and $-\ell k_2$ are equivalent, this will not affect the results.

equivalent to q/p when $p \neq 0$. Indeed, $M(pm + q\ell)$ is obtained by (p/q)-surgery on a knot in an integer homology sphere, namely the core of the Dehn filling M(m).

Recall that we are interested in the distance one surgeries to lens spaces of the form L(n, 1). Therefore, we first study when distance one surgery results in a three-manifold with cyclic first homology. We begin with an elementary homological lemma.

Lemma 2.1 Fix a nonzero integer n. Suppose that Y' is obtained from Y = L(3, 1) by a distance one surgery on a knot K and that $H_1(Y') = \mathbb{Z}/n$. Then:

- (i) If $n = 3k \pm 1$, then K is homologically essential.
- (ii) If K is homologically essential, the slope of the meridian on M is $3m+(3r+1)\ell$ for some integer r. Furthermore, there is a choice of m such that r=0.
- (iii) With the meridian on M given by $3m + \ell$ as above, then if n = 3k + 1 (respectively n = 3k 1), the slope inducing Y' on M is $(3k + 1)m + k\ell$ (respectively $(3k 1)m + k\ell$).
- (iv) If n = 3k, then K is null-homologous and the surgery coefficient is $\pm k$. Furthermore, gcd(k, 3) = 1.

Proof (i) This part follows because surgery on a null-homologous knot in Y has $H_1(Y_{p/q}(K)) = \mathbb{Z}/3 \oplus \mathbb{Z}/p$.

- (ii) By the discussion preceding the lemma, we have that the desired slope must be $3m+q\ell$ for some q relatively prime to 3. In this case, $M(3m+q\ell)$ has linking form equivalent to $\frac{1}{3}$ or $\frac{2}{3}$, depending on whether $q\equiv 1$ or 2 (mod 3). Since 2 is not a square mod 3, we see that the linking form $\frac{2}{3}$ is not equivalent to that of $\frac{1}{3}$, which is the linking form of L(3,1). Therefore, $q\equiv 1\pmod{3}$ and the meridian is $3m+(3r+1)\ell$ for some r. By instead using the peripheral curve $m'=m+r\ell$, which is still dual to ℓ , we see that the meridian is given by $3m'+\ell$.
- (iii) By the previous item, we may choose m such that the meridional slope of K on M is given by $3m + \ell$. Now write the slope on M yielding Y' as $(3k \pm 1)m + q\ell$. In order for this slope to be distance one from $3m + \ell$, we must have that q = k.
- (iv) Note that if K is null-homologous, then the other two conclusions easily hold since $H_1(Y') = \mathbb{Z}/3 \oplus \mathbb{Z}/k$. Therefore, we must show that K cannot be homologically essential. If K were essential, then the slope on the exterior would be of the form $3km + s\ell$ for some integer s. The distance from the meridian is then divisible by 3, which is a contradiction.

In this next lemma, we use the linking form to obtain a surgery obstruction.

Lemma 2.2 Fix a nonzero odd integer n. Let K be a knot in Y = L(3,1) with a distance one surgery to Y' having $H_1(Y') = \mathbb{Z}/n$ and linking form equivalent to $\operatorname{sgn}(n)/|n|$. If $n \equiv 1 \pmod 3$, then n > 0.

Proof Suppose that n < 0. Write n = 1 - 3j with j > 0. By assumption, the linking form of Y' is -1/(3j-1). By Lemma 2.1(iii), the linking form of Y' is also given by j/(3j-1). Consequently, -j is a square modulo 3j-1 or equivalently, -3 is a square modulo 3j-1, as -3 is the inverse of -j. Because n is odd, the law of quadratic reciprocity implies that for any prime p dividing 3j-1, we have that $p \equiv 1 \pmod{3}$. This contradicts the fact that $3j-1 \equiv -1 \pmod{3}$.

Remark 2.3 By an argument analogous to Lemma 2.2, one can prove that if n = 3k - 1 is odd, then $n \equiv 1$ or 11 (mod 12).

Lemma 2.2 does not hold if n is even. This can be seen since $-L(2,1) \cong L(2,1)$ is obtained from a distance one surgery on a core of the genus one Heegaard splitting of L(3,1). In Section 2.3 we will be able to obtain a similar obstruction in the case that n is even.

2.2 The four-dimensional perspective

Given a distance one surgery between two three-manifolds, we let W denote the associated two-handle cobordism. For details on the framed surgery diagrams and associated four-manifold invariants used below, see [31].

Lemma 2.4 Suppose Y' is obtained from a distance one surgery on L(3,1). Then:

- (i) If $|H_1(Y')| = 3k 1$, then W is positive definite, whereas if $|H_1(Y')| = 3k + 1$, then W is negative definite.
- (ii) The order of $H_1(Y')$ is even if and only if W is Spin.

Proof (i) In either case, Lemma 2.1 implies that Y' is obtained by integral surgery on a homologically essential knot K in L(3,1). First, L(3,1) is the boundary of a four-manifold N, which is a +3-framed two-handle attached to B^4 along an unknot. Let Z denote $N \cup W$. Since $b_2^{\pm}(Z) = b_2^{\pm}(N) + b_2^{\pm}(W)$, we see that W is positive definite (respectively negative definite) if and only if $b_2^{+}(Z)$ is equal to 2 (respectively 1).

Since K is homologically essential, after possibly reversing the orientation of K and handlesliding K over the unknot, we may present Y' by surgery on a two-component link with linking matrix

$$Q = \begin{pmatrix} 3 & 1 \\ 1 & c \end{pmatrix},$$

which implies that the order of $H_1(Y')$ is |3c-1|. Since the intersection form of Z is presented by Q, we see that $b_2^+(Z)$ equals 2 (respectively 1) if and only if c>0 (respectively $c\leq 0$). The claim now follows.

(ii) We will use the fact that an oriented four-manifold whose first homology has no 2-torsion is Spin if and only if its intersection form is even. First, note that $H_1(W)$ is a quotient of $\mathbb{Z}/3$, so $H_1(W;\mathbb{Z}/2)=0$. Next, view L(3,1) as the boundary of the Spin four-manifold X obtained from attaching -2-framed two-handles to B^4 along the Hopf link. This is indeed Spin, because X is simply connected and has even intersection form. After attaching W to X, we obtain a presentation for the intersection form of $W \cup X$:

$$Q_{W \cup X} = \begin{pmatrix} -2 & 1 & a \\ 1 & -2 & b \\ a & b & c \end{pmatrix}.$$

Since this matrix presents $H_1(Y')$, we compute that $|H_1(Y')|$ is even if and only if c is even if and only if the intersection form of $W \cup X$ is even. Since X is Spin and we are attaching W along a $\mathbb{Z}/2$ -homology sphere, we see that the simply connected four-manifold $W \cup X$ is Spin if and only if W is Spin. Consequently, $|H_1(Y')|$ is even if and only if W is Spin.

2.3 d-invariants, lens spaces, and Spin manifolds

As mentioned in the introduction, the main invariant that we will use is the d-invariant, $d(Y, \mathfrak{t})$, of a Spin^c rational homology sphere (Y, \mathfrak{t}) . These invariants are intrinsically related with the intersection form of any smooth, definite four-manifold bounding Y [54]. In some sense, the d-invariants can be seen as a refinement of the torsion linking form on homology. For homology lens spaces, this notion can be made more precise as in [44, Lemma 2.2].

We assume familiarity with the Heegaard Floer package and the d-invariants of rational homology spheres, referring the reader to [54] for details. We will heavily rely on the following recursive formula for the d-invariants of a lens space.

Theorem 2.5 (Ozsváth–Szabó [54, Proposition 4.8]) Let p > q > 0 be relatively prime integers. Then there exists an identification $\operatorname{Spin}^c(L(p,q)) \cong \mathbb{Z}/p$ such that

(1)
$$d(L(p,q),i) = -\frac{1}{4} + \frac{(2i+1-p-q)^2}{4pq} - d(L(q,r),j)$$

for $0 \le i . Here, r and j are the reductions of p and i modulo q, respectively.$

Under the identification in Theorem 2.5, it is well known that the self-conjugate $Spin^c$ structures on L(p,q) correspond to the integers among

$$\frac{p+q-1}{2} \quad \text{and} \quad \frac{q-1}{2}.$$

(See for instance [26, Equation (3)].)

For reference, following (1), we give the values of d(L(n,1),i), including d(L(n,1),0), for n > 0:

(3)
$$d(L(n,1),i) = -\frac{1}{4} + \frac{(2i-n)^2}{4n}$$
 and $d(L(n,1),0) = \frac{n-1}{4}$.

It is useful to point out that d-invariants change sign under orientation-reversal [54].

Using the work of this section, we are now able to heavily constrain distance one surgeries from L(3, 1) to L(n, 1) in the case that n is even.

Proposition 2.6 Suppose there is a distance one surgery between L(3, 1) and L(n, 1), where n is an even integer. Unless n = 2 or 4, we have n < 0. In the case that n < 0, the two-handle cobordism from L(3, 1) to L(n, 1) is positive definite and the unique Spin structure on L(n, 1) which extends over this cobordism corresponds to $i = \lfloor n/2 \rfloor$.

A technical result that we need is established first, which makes use of Lin's Pin(2)–equivariant monopole Floer homology [45].

Lemma 2.7 Let (W, \mathfrak{s}) : $(Y, \mathfrak{t}) \to (Y', \mathfrak{t}')$ be a Spin cobordism between L-spaces satisfying $b_2^+(W) = 1$ and $b_2^-(W) = 0$. Then

(4)
$$d(Y', \mathfrak{t}') - d(Y, \mathfrak{t}) = -\frac{1}{4}.$$

Proof By [46, Theorem 5], we have that

$$\alpha(Y', \mathfrak{t}') - \beta(Y, \mathfrak{t}) \ge -\frac{1}{8},$$

where α and β are Lin's adaptation of the Manolescu invariants for Pin(2)–equivariant monopole Floer homology. Conveniently, for L–spaces, $\alpha = \beta = d/2$ [20; 59; 45; 38].

Thus, we have

(5)
$$d(Y', \mathfrak{t}') - d(Y, \mathfrak{t}) \ge -\frac{1}{4}.$$

On the other hand, we may reverse orientation on W to obtain a negative-definite Spin cobordism $(-W, \mathfrak{s}): (-Y, \mathfrak{t}) \to (-Y', \mathfrak{t}')$. Thus, we have from [54, Theorem 9.6] that

$$d(-Y', \mathfrak{t}') - d(-Y, \mathfrak{t}) \ge \frac{c_1(\mathfrak{s})^2 + b_2(-W)}{4} = \frac{1}{4}.$$

Combined with (5), this completes the proof.

Proof of Proposition 2.6 For completeness, we begin by dispensing with the case of n = 0, ie $S^2 \times S^1$. This is obstructed by Lemma 2.1, since no surgery on a null-homologous knot in L(3,1) has torsion-free homology.

Therefore, assume that $n \neq 0$. The two-handle cobordism W is Spin by Lemma 2.4. First, suppose that $b_2^+(W) = 1$ (and consequently $b_2^-(W) = 0$), so that we may apply Lemma 2.7. Because $\mathfrak s$ on W restricts to self-conjugate Spin structures $\mathfrak t$ and $\mathfrak t'$ on Y and Y', (2) and (4) imply that

(6)
$$d(L(n,1),i) - d(L(3,1),0) = -\frac{1}{4},$$

where *i* must be one of 0 or |n/2|. Applying (3) to L(3,1), we conclude that $d(L(n,1),i)=\frac{1}{4}$.

If i=0, Equation (3) applied to L(n,1) implies that d(L(n,1),0)=(|n|-1)/4 for n>0 and (1-|n|)/4 for n<0. The only solution agreeing with (6) is when n=+2. If i=|n|/2, Equation (3) implies that d(L(n,1),i) is $-\frac{1}{4}$ for n>0 and $\frac{1}{4}$ for n<0, and so (6) holds whenever n<0. Note that in this case, W is positive definite.

Now suppose $b_2^+(W) = 0$. Therefore, we apply Lemma 2.7 instead to -W to see that

$$-d(L(n,1),i) + d(L(3,1),0) = -\frac{1}{4},$$

where again, i = 0 or |n/2|. In this case, there is a unique solution given by n = +4 when i = 0. This completes the proof.

2.4 d-invariants and surgery on null-homologous knots

Throughout the rest of the section, we assume that K is a null-homologous knot in a rational homology sphere Y. By Lemma 2.1, this will be relevant when we study surgeries to L(n,1) with $n \equiv 0 \pmod{3}$. Recall that associated to K, there exist nonnegative integers $V_{t,i}$ for each $i \in \mathbb{Z}$ and $t \in \operatorname{Spin}^c(Y)$ satisfying the following property:

Property 2.8 [60, Proposition 7.6]

$$V_{t,i} \ge V_{t,i+1} \ge V_{t,i} - 1$$
.

When K is null-homologous in Y, the set of Spin^c structures $\operatorname{Spin}^c(Y_p(K))$ is in one-to-one correspondence with $\operatorname{Spin}^c(Y) \oplus \mathbb{Z}/p$. The projection to the first factor comes from considering the unique Spin^c structure on Y which extends over the two-handle cobordism $W_p(K)\colon Y\to Y_p(K)$ to agree with the chosen Spin^c structure on $Y_p(K)$. With this in mind, we may compute the d-invariants of $Y_p(K)$ as follows. The result below was proved for knots in S^3 , but the argument immediately generalizes to the situation considered here.

Proposition 2.9 [53, Proposition 1.6] Fix an integer p > 0 and a self-conjugate Spin^c structure $\mathfrak t$ on an L-space Y. Let K be a null-homologous knot in Y. Then there exists a bijective correspondence $i \leftrightarrow \mathfrak t_i$ between $\mathbb Z/p\mathbb Z$ and the Spin^c structures on $\operatorname{Spin}^c(Y_p(K))$ that extend $\mathfrak t$ over $W_p(K)$ such that

(7)
$$d(Y_p(K), t_i) = d(Y, t) + d(L(p, 1), i) - 2N_{t,i},$$

where $N_{t,i} = \max\{V_{t,i}, V_{t,p-i}\}$. Here, we assume that $0 \le i < p$.

In order to apply Proposition 2.9, we must understand the identifications of the Spin^c structures precisely. In particular, the correspondence between i and \mathfrak{t}_i is given in [57, Theorem 4.2]. Let \mathfrak{s} be a Spin^c structure on $W_p(K)$ which extends \mathfrak{t} and let \mathfrak{t}_i be the restriction to $Y_p(K)$. Then we have from [57, Theorem 4.2] that i is determined by

(8)
$$\langle c_1(\mathfrak{s}), [\widehat{F}] \rangle + p \equiv 2i \pmod{2p},$$

where $[\hat{F}]$ is the surface in $W_p(K)$ coming from capping off a Seifert surface for K. For this to be well defined, we must initially choose an orientation on K, but the choice will not affect the end result.

Before stating the next lemma, we note that if Y is a $\mathbb{Z}/2$ -homology sphere, then $H^1(W_p(K);\mathbb{Z}/2)=0$, and thus there is at most one Spin structure on $W_p(K)$. If p is even, $W_p(K)$ is Spin, since the intersection form is even and $H_1(W_p(K);\mathbb{Z}/2)=0$. Further, $Y_p(K)$ admits exactly two Spin structures, and thus exactly one extends over $W_p(K)$.

Lemma 2.10 Let K be a null-homologous knot in a $\mathbb{Z}/2$ -homology sphere Y. Let \mathfrak{t} be the self-conjugate Spin^c structure on Y, and let \mathfrak{t}_0 be the Spin^c structure on $Y_p(K)$ described in Proposition 2.9 above. Then:

- (i) \mathfrak{t}_0 is self-conjugate on $Y_p(K)$.
- (ii) The Spin structure \mathfrak{t}_0 does not extend to a Spin structure over $W_p(K)$.

Proof (i) By (8), we see that if \mathfrak{s} extends \mathfrak{t}_0 over $W_p(K)$,

$$\langle c_1(\mathfrak{s}), [\hat{F}] \rangle \equiv -p \pmod{2p}.$$

Note that $\bar{\mathfrak{s}}$ extends $\bar{\mathfrak{t}}_0$ over $W_p(K)$ and restricts to \mathfrak{t} on Y, since \mathfrak{t} is self-conjugate. The above equation now implies that

$$\langle c_1(\overline{\mathfrak{s}}), [\widehat{F}] \rangle \equiv p \equiv -p \pmod{2p}.$$

In the context of (8), i = 0. Consequently, we must have that $\bar{\mathfrak{s}}$ also restricts to \mathfrak{t}_0 on $Y_p(K)$. Of course, this implies that \mathfrak{t}_0 is self-conjugate.

(ii) By (8), we deduce that for a Spin structure that extends \mathfrak{t}_i over $W_p(K)$, $p \equiv 2i \pmod{2p}$. Since we consider $0 \le i \le p$, we have that $i = p/2 \ne 0$. Consequently, \mathfrak{t}_0 cannot extend to a Spin structure on $W_p(K)$.

3 The proof of Theorem 1.1

We now prove Theorem 1.1 through a case analysis depending on the order of the purported lens space surgery modulo 3.

3.1 From L(3, 1) to L(n, 1) when $|n| \equiv 0 \pmod{3}$

The goal of this section is to prove:

Proposition 3.1 There is no distance one surgery from L(3,1) to L(n,1), where |n| = 3k, except when n = 3 or -6.

Proof Let K be a knot in L(3,1) with a distance one surgery to L(n,1), where |n| = 3k. By Lemma 2.1(iv), we know that K is null-homologous and the surgery coefficient is $\pm k/1$, and by Proposition 2.6, $k \neq 0$.

The proof now follows from the four cases addressed in Propositions 3.2, 3.3, 3.4 and 3.5, which depend on the sign of n and the sign of the surgery on L(3,1). We obtain a contradiction in each case, except when n=3 or -6. These exceptional cases can be realized through the band surgeries in Figures 2 and 3 respectively.

We now proceed through the case analysis described in the proof of Proposition 3.1.

Proposition 3.2 If $k \ge 2$, then L(3k, 1) cannot be obtained by (+k/1)-surgery on a null-homologous knot in L(3, 1).

Proof By Proposition 2.6, 3k cannot be even, so we may assume that L(3k, 1) is obtained by (+k/1)-surgery on a null-homologous knot K in Y = L(3, 1) for k odd. Consequently, there are unique self-conjugate Spin^c structures on L(3k, 1), L(3, 1) and L(k, 1). By (2), Proposition 2.9 and Lemma 2.10,

(9)
$$d(L(3k,1),0) < d(L(3,1),0) + d(L(k,1),0).$$

Using the d-invariant formula (3), when $k \ge 2$, we have

$$d(L(3k,1),0) - d(L(3,1),0) - d(L(k,1),0) = \frac{-1+3k}{4} - \frac{-1+3}{4} - \frac{-1+k}{4} > 0,$$
 which contradicts (9).

Proposition 3.3 If $k \ge 1$, then L(-3k, 1) cannot be obtained by (-k/1)-surgery on a null-homologous knot in L(3, 1).

Proof Suppose that L(-3k, 1) is obtained by (-k/1)-surgery on a null-homologous knot in L(3, 1). By Proposition 2.6, we cannot have that 3k is even. Indeed, in the current case, the associated two-handle cobordism is negative definite. Therefore, 3k is odd, and we have unique self-conjugate $Spin^c$ structures on L(3k, 1) and L(k, 1).

By reversing orientation, we obtain L(3k, 1) by (+k/1)-surgery on a null-homologous knot in L(-3, 1). We may now repeat the arguments of Proposition 3.2 with a slight change. We obtain that

$$d(L(3k, 1), 0) \le -d(L(3, 1), 0) + d(L(k, 1), 0).$$

By direct computation,

$$d(L(3k,1),0) + d(L(3,1),0) - d(L(k,1),0) = \frac{-1+3k}{4} + \frac{1}{2} - \frac{-1+k}{4} > 0.$$

Again, we obtain a contradiction.

Proposition 3.4 If $k \ge 2$, then L(3k, 1) cannot be obtained by (-k/1)-surgery on a null-homologous knot in L(3, 1).

Proof As in the previous two propositions, Proposition 2.6 implies that k cannot be even. Therefore, we assume that k is odd. We will equivalently show that if $k \ge 3$ is odd, then L(-3k, 1) cannot be obtained by (+k/1)-surgery on a null-homologous knot in L(-3, 1).

Again, consider the statement of Proposition 2.9 in the case of the unique self-conjugate $Spin^c$ structure on L(3k, 1). Writing \mathfrak{t} for the self-conjugate $Spin^c$ structure on L(-3, 1), equations (3) and (7) yield

$$2N_{t,0} = d(L(3k,1),0) - d(L(3,1),0) + d(L(k,1),0) = \left(-\frac{1}{4} + \frac{3k}{4}\right) - \frac{1}{2}\left(-\frac{1}{4} + \frac{k}{4}\right),$$

and so $N_{t,0}=(k-1)/2$. Since $V_{t,0} \geq V_{t,k}$ by Property 2.8, we have that $N_{t,0}=V_{t,0}$.

Next we consider Proposition 2.9 in the case that \mathfrak{t} is self-conjugate on L(-3,1) and i=1. From Property 2.8, we have that $V_{\mathfrak{t},1}$ must be either (k-1)/2 or (k-3)/2. Since $N_{\mathfrak{t},1}=\max\{V_{\mathfrak{t},1},V_{\mathfrak{t},k-1}\}=V_{\mathfrak{t},1}$, the same conclusion applies to $N_{\mathfrak{t},1}$.

We claim that there is no Spin^c structure on L(-3k, 1) compatible with (7) and $N_{t,1} = (k-1)/2$ or (k-3)/2. Suppose for contradiction that such a Spin^c structure exists. Denote the corresponding value in $\mathbb{Z}/3k$ by j. Of course, $j \neq 0$, since j = 0 is induced by i = 0 on L(k, 1).

First, consider the case that $N_{\rm t,1}=(k-1)/2$. Applying (7) with i=1 yields

$$k - 1 = \left(-\frac{1}{4} + \frac{(2j - 3k)^2}{12k}\right) - \frac{1}{2} + \left(-\frac{1}{4} + \frac{(2 - k)^2}{4k}\right)$$

for some 0 < j < 3k. This simplifies to the expression

$$k(3j+3) = j^2 + 3.$$

Thus j is a positive integral root of the quadratic equation

$$f(j) = j^2 - 3kj - (3k - 3).$$

For k > 0, there are no integral roots with 0 < j < 3k.

Suppose next that $N_{t,1} = (k-3)/2$. Equation (7) now yields

$$k-3 = \left(-\frac{1}{4} + \frac{(2j-3k)^2}{12k}\right) - \frac{1}{2} + \left(-\frac{1}{4} + \frac{(2-k)^2}{4k}\right),$$

which simplifies to the expression

$$k(3j - 3) = j^2 + 3.$$

Thus j is an integral root of the quadratic equation

$$f(j) = j^2 - 3kj + (3k + 3).$$

However, the only integral roots of this equation for k > 0 occur when k = 2 and j = 3, and we have determined that k is odd. Thus, we have completed the proof. \square

Proposition 3.5 If k = 1 or k > 2, then L(-3k, 1) cannot be obtained by (+k/1)-surgery on a null-homologous knot in L(3, 1).

Proof As a warning to the reader, this is the unique case where Proposition 2.6 does not apply, and we must also allow for the case of k even. Other than this, the argument mirrors the proof of Proposition 3.4 with some extra care to identify the appropriate self-conjugate Spin^c structures.

Consider the statement of Proposition 2.9 in the case that t is self-conjugate on L(3,1) and i=0 on L(k,1). We would like to determine which Spin^c structure on L(-3k,1) is induced by (7). As in the previous cases, when k is odd, \mathfrak{t}_0 is the unique self-conjugate Spin^c structure on L(-3k,1), which corresponds to 0. We now establish the same conclusion if k is even. In this case, the proof of Lemma 2.10 shows that the Spin^c structures \mathfrak{t}_0 and $\mathfrak{t}_{k/2}$, as in Proposition 2.9, give the two self-conjugate Spin^c structures on L(-3k,1). On the other hand, (2) asserts that the numbers 0 and 3k/2 also correspond to the two self-conjugate Spin^c structures on L(-3k,1). Proposition 2.6 shows that 3k/2 corresponds to the Spin structure that extends over the two-handle cobordism, while Lemma 2.10(ii) tells us that \mathfrak{t}_0 is the Spin structure that does not extend. In other words, \mathfrak{t}_0 corresponds to 0 on L(-3k,1).

Equations (3) and (7) now yield

$$2N_{\mathbf{t},0} = d(L(3k,1),0) + d(L(3,1),0) + d(L(k,1),0) = \left(-\frac{1}{4} + \frac{3k}{4}\right) + \frac{1}{2} + \left(-\frac{1}{4} + \frac{k}{4}\right),$$
 and so $N_{\mathbf{t},0} = k/2$. Since $V_{\mathbf{t},0} \ge V_{\mathbf{t},k}$, we have that $N_{\mathbf{t},0} = V_{\mathbf{t},0}$.

Next we consider Proposition 2.9 in the case that t is self-conjugate on L(3,1) and i=1. From Property 2.8, we have that $V_{\rm t,1}$ must be either k/2 or (k-2)/2. Since $N_{\rm t,1}=\max\{V_{\rm t,1},V_{\rm t,k-1}\}=V_{\rm t,1}$, we also have that $N_{\rm t,1}=k/2$ or (k-2)/2.

We claim that there is no Spin^c structure on L(-3k,1) compatible with $N_{\mathrm{t},1}=k/2$ or (k-2)/2 in (7). Suppose for the contrary such a Spin^c structure exists corresponding to $j \in \mathbb{Z}/3k$. Again, $j \neq 0$.

In the case that $N_{t,1} = k/2$, then (7) yields

$$k = \left(-\frac{1}{4} + \frac{(2j-3k)^2}{12k}\right) + \frac{1}{2} + \left(-\frac{1}{4} + \frac{(2-k)^2}{4k}\right),$$

which simplifies to the expression

$$k(3j+3) = j^2 + 3.$$

As discussed in the proof of Proposition 3.4, there are no integral solutions with $k \ge 1$ and 0 < j < 3k.

In the case that $N_{t,1} = (k-2)/2$, equations (3) and (7) now yield

$$k-2 = \left(-\frac{1}{4} + \frac{(2j-3k)^2}{12k}\right) + \frac{1}{2} + \left(-\frac{1}{4} + \frac{(2-k)^2}{4k}\right),$$

which simplifies to the expression

$$k(3j - 3) = j^2 + 3.$$

As discussed in the proof of Proposition 3.4, there is a unique integral root corresponding to k=2 and j=3. This exceptional case arises due to the distance one lens space surgery from L(3,1) to -L(6,1) described in [6, Corollary 1.4]² (see also [48, Table A.5]).

3.2 From L(3, 1) to L(n, 1) when $|n| \equiv 1 \pmod{3}$

The goal of this section is to prove the following.

Proposition 3.6 There is no distance one surgery from L(3,1) to L(n,1), where |n| = 3k + 1, except when $n = \pm 1$, 4 or 7.

As a preliminary, we use (1) to explicitly compute the d-invariant formulas that will be relevant here. For $k \ge 0$,

(10)
$$d(L(3k+1,1),j) = -\frac{1}{4} + \frac{(-1+2j-3k)^2}{4(3k+1)},$$

(11)
$$d(L(3k+1,1),0) = \frac{3k}{4},$$

(12)
$$d(L(3k+1,3),1) = \frac{k}{4},$$

(13)
$$d(L(3k+1,3),4) = \frac{8-11k+3k^2}{4(3k+1)}.$$

We will also need the following proposition about the d-invariants of surgery, proved in Proposition 4.2 in Section 4. This can be seen as a partial analogue of Proposition 2.9 for homologically essential knots.

²While this is written as L(6,1) in [6], Baker was working in the unoriented category.

Proposition 3.7 Let K be a knot in L(3,1). Suppose that a distance one surgery on K produces an L-space Y', where $|H_1(Y')| = 3k + 1$ is odd. Then there exists a nonnegative integer N_0 satisfying

(14)
$$d(Y', \mathfrak{t}) + d(L(3k+1, 3), 1) = 2N_0,$$

where t is the unique self-conjugate $Spin^c$ structure on Y'.

Furthermore, if $N_0 \ge 2$, then there exists $\mathfrak{t}' \in \operatorname{Spin}^c(Y')$ and an integer N_1 equal to N_0 or $N_0 - 1$ satisfying

(15)
$$d(Y', \mathfrak{t}') + d(L(3k+1, 3), 4) = 2N_1.$$

With the above technical result assumed, the proof of Proposition 3.6 will now follow quickly. The strategy of proof is similar to that used in the case of L(3k, 1).

Proof of Proposition 3.6 By Lemma 2.4 and Proposition 2.6, we see that n must be odd or n = 4. In the latter case, we construct a coherent band surgery from the torus knot T(2,3) to T(2,4) in Figure 3, which lifts to a distance one surgery from L(3,1) to L(4,1). Therefore, for the remainder of the proof, we assume that n is odd. We also directly construct a noncoherent band surgery from T(2,3) to T(2,7) and the unknot in Figure 2, so we now focus on ruling out all even values of $k \ge 4$.

We begin by ruling out distance one surgeries to +L(3k+1,1) with $k \ge 4$. Since n = 3k+1 is odd, there is a unique self-conjugate Spin^c structure on L(3k+1,1). By (11), (12) and (14), we have $N_0 = k/2$. Since k is at least 4, we have $N_0 \ge 2$. We claim that there is no solution to (15) with $N_1 = k/2$ or (k-2)/2. This will complete the proof for the case of +L(3k+1,1).

First, consider the case of $N_1 = k/2$. Simplifying (15) as in the proof of Proposition 3.4 we obtain

$$j^2 - (1+3k)j + (2-3k) = 0.$$

It is straightforward to see that there are no nonnegative integral roots of the quadratic equation for positive k.

Next, we consider $N_1 = (k-2)/2$. In this case, (15) implies

$$j^2 - (1+3k)j + (3k+4) = 0.$$

The roots are of the form

$$j = \frac{1}{2}(1 + 3k \pm \sqrt{9k^2 - 6k - 15}).$$

П

It is straightforward to verify that for $k \ge 4$, the lesser root is always strictly between 1 and 2, while the greater root is strictly between 3k - 1 and 3k. Therefore, there are no integer solutions. This completes the proof for the case of +L(3k + 1, 1).

To complete the proof of Proposition 3.6, it remains to show that L(-3k+1,1), with k>0 even, cannot be obtained from a distance one surgery along a homologically essential knot in L(3,1). Proposition 3.7 establishes

(16)
$$d(L(3k+1,1),0) = d(L(3k+1,3),1) - 2N_0$$

for some nonnegative integer N_0 . However, from (11) and (12), we have that

$$d(L(3k+1,1),0) = \frac{3k}{4} > \frac{k}{4} = d(L(3k+1,3),1),$$

which contradicts (16).

3.3 From L(3, 1) to L(n, 1) when $|n| \equiv -1 \pmod{3}$

In this section, we handle the final case in the proof of Theorem 1.1:

Proposition 3.8 There is no distance one surgery from L(3,1) to L(n,1), where |n| = 3k - 1 > 0, except when $n = \pm 2$.

As before, we state the d-invariant formulas that will be relevant for proving this theorem first:

(17)
$$d(L(3k-1,1),i) = -\frac{1}{4} + \frac{(2i-3k+1)^2}{4(3k-1)},$$

(18)
$$d(L(3k-1,3),1) = \frac{k-2}{4},$$

(19)
$$d(L(3k-1,3),4) = \frac{3k^2 - 19k + 18}{4(3k-1)}.$$

The above follow easily from (1).

Next, we state a technical result about the d-invariants of surgery that is similar to Proposition 3.7 and that we will also prove in Section 4 (Proposition 4.1).

Proposition 3.9 Let K be a knot in L(3,1). Suppose that a distance one surgery on K produces an L-space Y', where $|H_1(Y')| = 3k - 1 > 0$. Then there exists a nonnegative integer N_0 and a self-conjugate $Spin^c$ structure \mathfrak{t} on Y' such that

(20)
$$d(Y', \mathfrak{t}) = d(L(3k-1, 3), 1) - 2N_0.$$

In the case that k is odd, if $t \neq \tilde{t}$ for some self-conjugate \tilde{t} , then $d(Y', \tilde{t}) = \frac{1}{4}$.

Furthermore, if $N_0 \ge 2$, then there exists another $Spin^c$ structure \mathfrak{t}' on Y' and an integer N_1 equal to N_0 or $N_0 - 1$ satisfying

(21)
$$d(Y', \mathfrak{t}') = d(L(3k-1, 3), 4) - 2N_1.$$

With this, the proof of Proposition 3.8 will be similar to the previous two cases.

Proof of Proposition 3.8 In the case that $n = \pm 2$, we may construct a noncoherent banding from T(2,3) to the Hopf link, as shown in Figure 3, which lifts to a distance one surgery from L(3,1) to $L(2,1) \cong L(-2,1)$. Therefore, we must rule out the case of $n = \pm (3k-1)$ with $k \ge 2$.

The proof will now be handled in two cases, based on the sign of n. First, we suppose that +L(3k-1,1), with $k \ge 2$, is obtained by a distance one surgery on L(3,1). By Proposition 2.6, we only need to consider the case that 3k-1 is odd. Using (18), we compute

$$d(L(3k-1,1),0) = \frac{3k-2}{4} > \frac{k-2}{4} = d(L(3k-1,3),1).$$

This contradicts Proposition 3.9.

Now, we suppose there is a distance one surgery from L(3,1) to L(-3k-1,1) with $k \ge 2$. By Lemma 2.2, we may assume that n is even. We begin with the case of k = 3. Lemma 2.1 implies that if -L(8,1) was obtained by a distance one surgery, then the linking form of -L(8,1) must be equivalent to $\frac{3}{8}$. This is impossible since 5 is not a square mod 8. Thus, we restrict to the case of $k \ge 5$ for the rest of the proof.

Proposition 3.9 and the fact that $d(L(-3k-1,1),0) \neq \frac{1}{4}$ imply that

$$-d(L(3k-1,1),0) = d(L(3k-1,3),1) - 2N_0$$

for some nonnegative integer N_0 . We compute from (17) and (18) that

$$N_0 = \frac{k-1}{2}.$$

Since we are in the case of $k \ge 5$, we may apply (21). Combined with (19), this yields

$$\frac{1}{4} - \frac{(2j-3k+1)^2}{4(3k-1)} = \frac{3k^2 - 19k + 18}{4(3k-1)} - 2N_1,$$

for some 0 < j < 3k - 1. Equivalently,

$$N_1 = \frac{5+j+j^2-7k-3jk+3k^2}{2(3k-1)}.$$

Here $N_1 = (k-1)/2$ or (k-3)/2.

In the case of (k-1)/2, we are looking for integral roots of the quadratic equation

$$f(j) = j^2 + j(1 - 3k) + (4 - 3k).$$

For $k \ge 5$, there are no roots between 0 and 3k-1. For the case of (k-3)/2, we are instead looking for integral roots of the quadratic

$$f(j) = j^2 + j(1-3k) + (3k+2).$$

There are no integral roots in this case for $k \ge 5$. This completes the proof.

4 The mapping cone formula and d-invariants

In this section, we prove the following two key technical statements, which were used above in the proof of Theorem 1.1 in the cases of $|n| \equiv \pm 1 \pmod{3}$. These provide analogues of Proposition 2.9 for certain surgeries on homologically essential knots in L(3,1).

Proposition 4.1 Let Y = L(3,1) and suppose that Y' is an L-space obtained from a distance one surgery on a knot in Y, where $|H_1(Y')| = 3k - 1$ with $k \ge 1$. Then there exists a nonnegative integer N_0 and a self-conjugate $Spin^c$ structure $\mathfrak t$ on Y' satisfying

(22)
$$d(Y', \mathfrak{t}) = d(L(3k-1, 3), 1) - 2N_0.$$

Further, if $N_0 \ge 2$, then there exists an integer N_1 satisfying $N_0 \ge N_1 \ge N_0 - 1$ and

(23)
$$d(Y', \mathfrak{t} + PD[\mu]) = d(L(3k-1, 3), 4) - 2N_1.$$

Here, $[\mu]$ represents the class in $H_1(Y')$ induced by the meridian of the knot.

Moreover, if $\tilde{\mathfrak{t}} \neq \mathfrak{t}$ for a self-conjugate Spin^c structure $\tilde{\mathfrak{t}}$, then $d(Y', \tilde{\mathfrak{t}}) = \frac{1}{4}$.

Proposition 4.2 Let Y = L(3,1) and suppose that Y' is an L-space obtained from a distance one surgery on a knot in Y, where $|H_1(Y')| = 3k + 1$ with $k \ge 0$. Then there exists a nonnegative integer N_0 and a self-conjugate $Spin^c$ structure \mathfrak{t} on Y' satisfying

(24)
$$d(Y', \mathfrak{t}) + d(L(3k+1, 3), 1) = 2N_0.$$

Further, if $N_0 \ge 2$, then there exists an integer N_1 satisfying $N_0 \ge N_1 \ge N_0 - 1$ and

(25)
$$d(Y', \mathfrak{t} + PD[\mu]) + d(L(3k+1, 3), 4) = 2N_1.$$

Here, $[\mu]$ represents the class in $H_1(Y')$ induced by the meridian of the knot.

Moreover, if $\tilde{\mathfrak{t}} \neq \mathfrak{t}$ for a self-conjugate Spin^c structure $\tilde{\mathfrak{t}}$, then $d(Y', \tilde{\mathfrak{t}}) = \frac{3}{4}$.

Remark 4.3 We expect that the conclusions of these two propositions hold independently of Y' being an L-space and the value of N_0 .

The general argument for the above propositions is now standard and is well known to experts. The strategy is to study the d-invariants using the mapping cone formula for rationally null-homologous knots due to Ozsváth and Szabó [58]. In Section 4.1, we review the mapping cone formula. In Sections 4.2, 4.3 and 4.4 we establish certain technical results about the mapping cone formula analogous to properties well-known for knots in S^3 . Finally, in Section 4.5, we prove Propositions 4.1 and 4.2.

4.1 The mapping cone for rationally null-homologous knots

In this subsection, we review the mapping cone formula from [58], which will allow us to compute the Heegaard Floer homology of distance one surgeries on knots in a rational homology sphere. We assume the reader is familiar with the knot Floer complex for knots in S^3 ; we will use standard notation from that realm. For simplicity, we work in the setting of a rational homology sphere Y. (As a warning, Y will be -L(3,1) when proving Proposition 4.2.) All Heegaard Floer homology computations will be done with coefficients in $\mathbb{F} = \mathbb{Z}/2$. As mentioned previously, singular homology groups are assumed to have coefficients in \mathbb{Z} , unless otherwise noted.

Choose an oriented knot $K \subset Y$ with meridian μ and a framing curve λ , ie a slope λ on the boundary of a tubular neighborhood of K which intersects the meridian μ once transversely. Here, λ naturally inherits an orientation from K. Let Y' denote the result of λ -surgery.

We write $\underline{\mathrm{Spin}^c}(Y,K)$ for the relative Spin^c structures on $(M,\partial M)$, which has an affine identification with $H^2(Y,K)=H^2(M,\partial M)$. Here, $M=Y-\mathcal{N}(K)$. If K generates $H_1(Y)$, then $\underline{\mathrm{Spin}^c}(Y,K)$ is affinely isomorphic to \mathbb{Z} . In our applications, this will be the case.

There exist maps $G_{Y,\pm K}$: $\underline{\mathrm{Spin}^c}(Y,K) \to \mathrm{Spin}^c(Y)$ satisfying

(26)
$$G_{Y,\pm K}(\xi + \kappa) = G_{Y,\pm K}(\xi) + i^* \kappa,$$

where $\kappa \in H^2(Y, K)$ and $i: (Y, pt) \to (Y, K)$ is inclusion. Here, -K denotes K with the opposite orientation. We have

$$G_{Y,-K}(\xi) = G_{Y,K}(\xi) + PD[\lambda].$$

If $Y' = Y_{\lambda}(K)$ is obtained by surgery on K, we will write K' or K_{λ} for the core of surgery.

Associated to $\xi \in \operatorname{Spin}^c(Y, K)$ is the $(\mathbb{Z} \oplus \mathbb{Z})$ -filtered knot Floer complex $C_{\xi} = \operatorname{CFK}^{\infty}(Y, K, \xi)$. Here, the bifiltration is written (algebraic, Alexander). We have $C_{\xi+\operatorname{PD}[\mu]} = C_{\xi}[(0, -1)]$; ie we shift the Alexander filtration on C_{ξ} by one. Note that not every relative Spin^c structure is necessarily related by a multiple of $\operatorname{PD}[\mu]$, so we are not able to use this to directly compare the knot Floer complexes for an arbitrary pair of relative Spin^c structures.

For each $\xi \in \underline{\mathrm{Spin}}^c(Y,K)$, we define the complexes $A_{\xi}^+ = C_{\xi}\{\max\{i,j\} \geq 0\}$ and $B_{\xi}^+ = C_{\xi}\{i \geq 0\}$. The complex B_{ξ}^+ is simply $\mathrm{CF}^+(Y,G_{Y,K}(\xi))$, while A_{ξ}^+ represents the Heegaard Floer homology of a large surgery on K in a certain Spin^c structure, described in slightly more detail below.

The complexes A_{ξ}^+ and B_{ξ}^+ are related by grading homogenous maps

$$v_{\xi}^+ \colon A_{\xi}^+ \to B_{\xi}^+$$
 and $h_{\xi}^+ \colon A_{\xi}^+ \to B_{\xi+\mathrm{PD}[\lambda]}^+$.

Rather than defining these maps explicitly, we explain how these can be identified with certain cobordism maps as follows. Fix $n \gg 0$ and consider the three-manifold $Y_{n\mu+\lambda}(K)$ and the induced cobordism from $Y_{n\mu+\lambda}(K)$ to Y obtained by attaching a two-handle to Y, reversing orientation, and turning the cobordism upside down. We call this cobordism W'_n , which is negative definite. Fix a generator $[F] \in H_2(W'_n, Y)$ such that $PD[F]|_Y = PD[K]$. Equip $Y_{n\mu+\lambda}(K)$ with a Spin^c structure \mathfrak{t} . It is shown in [58, Theorem 4.1] that there exist two particular Spin^c structures \mathfrak{v} and $\mathfrak{h} = \mathfrak{v} + PD[F]$ on W'_n which extend \mathfrak{t} over W'_n and an association Ξ : Spin^c $(Y_{n\mu+\lambda}(K)) \to Spin^c(Y, K)$ satisfying the commutative squares

$$\begin{array}{ccc}
\operatorname{CF}^{+}(Y_{n\mu+\lambda}(K),\mathfrak{t}) & \xrightarrow{\simeq} A_{\xi}^{+} & \operatorname{CF}^{+}(Y_{n\mu+\lambda}(K),\mathfrak{t}) & \xrightarrow{\simeq} A_{\xi}^{+} \\
(27) & & \downarrow f_{W'_{n},\mathfrak{v}} & & \downarrow v_{\xi}^{+} & & \downarrow f_{W'_{n},\mathfrak{h}} & & \downarrow h_{\xi}^{+} \\
\operatorname{CF}^{+}(Y,G_{Y,K}(\xi)) & \xrightarrow{\simeq} B_{\xi}^{+} & & \operatorname{CF}^{+}(Y,G_{Y,-K}(\xi)) & \xrightarrow{\simeq} B_{\xi+\operatorname{PD}[\lambda]}^{+}
\end{array}$$

where $\xi = \Xi(\mathfrak{t})$. Here, $f_{W'_n,\mathfrak{s}}$ denotes the Spin^c cobordism map in Heegaard Floer homology, as defined in [56].

More generally, there exists a map $E_{K,n,\lambda}$: $\mathrm{Spin}^c(W'_n) \to \underline{\mathrm{Spin}^c}(Y,K)$ such that if $\mathfrak v$ and $\mathfrak h$ are as above, then

(28)
$$E_{K,n,\lambda}(\mathfrak{v}) = \xi \quad \text{and} \quad E_{K,n,\lambda}(\mathfrak{h}) = \xi + n \operatorname{PD}[\mu] + \operatorname{PD}[\lambda].$$

To make the notation more suggestive, we will write \mathfrak{v}_{ξ} and \mathfrak{h}_{ξ} for the associated Spin^c structures on W'_n appearing in (27).

Recall that for any Spin^c rational homology sphere, the Heegaard Floer homology contains a distinguished submodule isomorphic to $\mathcal{T}^+ = \mathbb{F}[U, U^{-1}]/U \cdot \mathbb{F}[U]$, called the *tower*. Since W_n' is negative definite, on the level of homology, v_ξ^+ induces a grading homogeneous nonzero map between the towers, which is necessarily multiplication by U^N for some integer $N \geq 0$. We denote this integer by V_ξ . The integer H_ξ is defined similarly. These numbers V_ξ are also known as the local h-invariants, originally due to Rasmussen [60]. A direct analogue of [60, Proposition 7.6] (Property 2.8 above), using $C_{\xi+\operatorname{PD}[\mu]} = C_\xi[(0,-1)]$, shows that for each $\xi \in \operatorname{Spin}^c(Y,K)$,

$$(29) V_{\xi} \ge V_{\xi + \text{PD}[\mu]} \ge V_{\xi} - 1.$$

We are now ready to define the mapping cone formula. Define the map

(30)
$$\Phi: \bigoplus_{\xi} A_{\xi}^{+} \to \bigoplus_{\xi} B_{\xi}^{+}, \quad (\xi, a) \mapsto (\xi, v_{\xi}^{+}(a)) + (\xi + \text{PD}[\lambda], h_{\xi}^{+}(a)),$$

where the first component of (ξ, a) simply indicates the summand in which the element lives. Notice that the mapping cone of Φ splits over equivalence classes of relative Spin^c structures, where two relative Spin^c structures are equivalent if they differ by an integral multiple of $\mathrm{PD}[\lambda]$. We let the summand of the cone of Φ corresponding to the equivalence class of ξ be written \mathbb{X}_{ξ}^+ . Ozsváth and Szabó show that there exist grading shifts on the complexes A_{ξ}^+ and B_{ξ}^+ such that \mathbb{X}_{ξ}^+ can be given a consistent relative \mathbb{Z} -grading [58]. In fact, these shifts can be done to \mathbb{X}_{ξ}^+ with an absolute \mathbb{Q} -grading. While we do not describe the grading shifts explicitly at the present moment, it is important to point out that these shifts only depend on the homology class of the knot. With this, we are ready to state the connection between the mapping cone formula and surgeries on K.

Theorem 4.4 (Ozsváth and Szabó [58]) Let $\xi \in \underline{\operatorname{Spin}}^c(Y, K)$. Then there exists a quasi-isomorphism of absolutely graded $\mathbb{F}[U]$ -modules,

(31)
$$\mathbb{X}_{\xi}^{+} \simeq \mathrm{CF}^{+}(Y_{\lambda}(K), G_{Y_{\lambda}(K), K_{\lambda}}(\xi)).$$

Finally, we remark that the entire story above has an analogue for the hat flavor of Heegaard Floer homology. We denote the objects in the hat flavor by \hat{A}_{ξ} , $\hat{\mathbb{X}}_{\xi}$, \hat{v}_{ξ} , etc. The analogue of (31) is then a quasi-isomorphism

(32)
$$\widehat{\mathbb{X}}_{\xi} \simeq \widehat{\mathrm{CF}}(Y_{\lambda}(K), G_{Y_{\lambda}(K), K_{\lambda}}(\xi)).$$

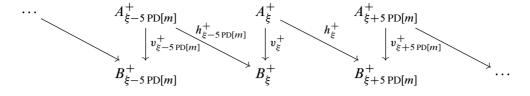


Figure 4: The mapping cone formula for surgery on a knot in L(3,1) resulting in a three-manifold Y' with $|H_1(Y')| = 5$ corresponding to the Spin^c structure $G_{Y',K'}(\xi)$.

4.2 Preliminaries specific to knots in L(3, 1)

Through Sections 4.2–4.4, K will denote a homologically essential knot in Y = L(3, 1) and λ will denote a framing such that $Y' = Y_{\lambda}(K)$ is an L-space with $|H_1(Y')| = 3k - 1$ for some k > 0. The case of $|H_1(Y')| = 3k + 1$ is dealt with similarly, and the necessary changes are described in Section 4.5. Recall we give λ the orientation induced by K.

The mapping cone formula for any homologically essential knot in L(3,1) is easier to describe than in generality. We have that $\underline{\mathrm{Spin}^c}(Y,K)\cong\mathbb{Z}$. Write [m] for the generator of $H_1(M)$ such that $[\mu]=3[m]$ (instead of -3[m]). Consequently, since $[\mu]\cdot[\lambda]=1$, we have that $[\lambda]=(3k-1)[m]$ by Lemma 2.1(iii). Therefore, for fixed $\xi\in\underline{\mathrm{Spin}^c}(Y,K)$, we see that the mapping cone \mathbb{X}_ξ^+ consists of the $A_{\xi'}$ and $B_{\xi'}$ where $\xi'-\overline{\xi}=(3k-1)j\cdot\mathrm{PD}[m]$ for some $j\in\mathbb{Z}$. For a more pictorial representation, see Figure 4 for the case of k=2.

Ozsváth and Szabó show that for fixed ξ , there exists N such that $v_{\xi+j\cdot \mathrm{PD}[\mu]}^+$ and $h_{\xi-j\cdot \mathrm{PD}[\mu]}^+$ are quasi-isomorphisms for j>N. Using this, the mapping cone formula is quasi-isomorphic (via projection) to the quotient complex depicted in Figure 5. We will denote the truncated complex by $\mathbb{X}_{\xi}^{+,N}$, which now depends on ξ , even though the homology does not. Note that the shape of the truncation is special to the case that $H_1(Y_{\lambda}(K))$ has order 3k-1. Were the order to be 3k+1, there would instead be

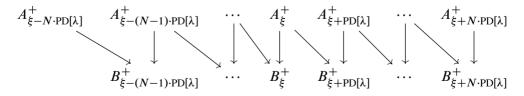


Figure 5: The truncated mapping cone $\mathbb{X}_{\xi}^{+,N}$ computing the complex $\mathrm{CF}^+(Y_{\lambda}(K),G_{Y_{\lambda}(K),K_{\lambda}}(\xi))$ in the case that $|H_1(Y_{\lambda}(K))| \equiv -1 \pmod{3}$.

one more B_{ξ}^+ than A_{ξ}^+ and h_{ξ}^+ would translate by -(3k+1) PD[m]. This issue will be dealt with in Proposition 4.2 by reversing orientations and performing surgery on knots in -L(3,1) instead.

By [12, Lemma 6.7], since $Y_{\lambda}(K)$ is an L-space obtained by a distance one surgery in an L-space, we have that

(33)
$$H_*(\widehat{A}_{\xi}) \cong \mathbb{F}, \ H_*(A_{\xi}^+) \cong \mathcal{T}^+ \text{ for all } \xi \in \operatorname{Spin}^c(Y, K).$$

Indeed, the orientation conventions from [12, Lemma 6.7] are specified by the condition that $[\mu]$ and $[\lambda]$ are positive multiples of the same homology class, which is the setting we are in. Of course, since Y = L(3,1) is an L-space, we also have that $H_*(\hat{B}_{\xi}) \cong \mathbb{F}$ and $H_*(B_{\xi}^+) \cong \mathcal{T}^+$ for all ξ . Equation (33) implies that the Heegaard Floer homology of $Y_{\lambda}(K)$ is completely determined by the numbers V_{ξ} and H_{ξ} for each $\xi \in \operatorname{Spin}^c(Y, K)$.

4.3 Spin^c structures

In order to understand the Heegaard Floer homology of surgery using the mapping cone, we must understand the various Spin^c and relative Spin^c structures that appear. These are well understood in the setting of a null-homologous knot, and are likely known to experts, but we include them here for completeness. As in the previous subsection, K will denote a homologically essential knot in Y = L(3,1) and λ is a framing such that $Y' = Y_{\lambda}(K)$ is an L-space with $|H_1(Y')| = 3k - 1$ for some k > 0.

Fix $n \gg 0$ throughout. By fixing the appropriate parity of n, we can compute from Lemma 2.1 that "large positive surgery", ie $Y_{n\mu+\lambda}(K)$, has a unique self-conjugate Spin^c structure. We denote this by \mathfrak{t}_0 . Further, let $\xi_0 = \Xi(\mathfrak{t}_0)$ be the induced relative Spin^c structure as in (27). Recall that for $\xi \in \underline{\mathrm{Spin}^c}(Y,K)$, we write \mathfrak{v}_ξ and \mathfrak{h}_ξ to be the Spin^c structures on W'_n defined above (27).

Proposition 4.5 Let $[\gamma] \in H_1(M)$. Then $V_{\xi_0 + PD[\gamma]} = H_{\xi_0 - PD[\gamma]}$.

This is the analogue of the more familiar formula $V_s = H_{-s}$ for knots in S^3 .

Proof We will use an observation of Ni and Vafaee from [52, Proof of Lemma 2.6]. Consider the pair (W'_n, H) , where H is the 2-handle attached to $Y \times I$. Note that H is contractible, so we see that $H^2(W'_n) \cong H^2(W'_n, H) \cong H^2(Y, K)$. By excision, we now see that $H^2(W'_n)$ is naturally identified with $H^2(M, \partial M) \cong \mathbb{Z}$. We define ϵ to be this identification. The assignment $E_{K,n,\lambda}$: $\mathrm{Spin}^c(W'_n) \to \mathrm{Spin}^c(Y, K)$ discussed

above (28) is affine over ϵ ; ie $E_{K,n,\lambda}(\mathfrak{s}) - E_{K,n,\lambda}(\mathfrak{s}') = \epsilon(\mathfrak{s} - \mathfrak{s}')$. It follows from (28) that $\epsilon(\text{PD}[F]) = n \, \text{PD}[\mu] + \text{PD}[\lambda]$. For shorthand, we write E for $E_{K,n,\lambda}$.

By the conjugation invariance of Spin^c cobordism maps in Floer homology [56, Theorem 3.6], it suffices to show that $\mathfrak{v}_{\xi_0+\mathrm{PD}[\gamma]}$ and $\mathfrak{h}_{\xi_0-\mathrm{PD}[\gamma]}$ are conjugate Spin^c structures on W_n' . Because W_n' is definite and $H^2(W_n')\cong\mathbb{Z}$, the Spin^c -conjugation classes are completely determined by c_1^2 . First, we will establish that $\overline{\mathfrak{v}}_{\xi_0}=\mathfrak{h}_{\xi_0}$, ie the case of $[\gamma]=0$.

It follows from [58, Proof of Proposition 4.2] that \mathfrak{v}_{ξ_0} and \mathfrak{h}_{ξ_0} are characterized as the two Spin^c structures on the negative-definite cobordism W'_n extending \mathfrak{t}_0 which have the largest values of c_1^2 . Indeed, there it is shown that every Spin^c structure extending \mathfrak{t}_0 is of the form $\mathfrak{v}_{\xi_0} + n \cdot \mathrm{PD}[F]$ and that one of \mathfrak{v}_{ξ_0} or \mathfrak{h}_{ξ_0} maximizes the quadratic function $c_1(\mathfrak{v}_{\xi_0} + n \cdot \mathrm{PD}[F])^2$. If there were an additional Spin^c structure sharing the same value of c_1^2 with one of \mathfrak{v}_{ξ_0} or \mathfrak{h}_{ξ_0} , this would imply that the first Chern class of the maximizing Spin^c structure would be 0, forcing W'_n to be Spin . By Lemma 2.4, this implies that $|H_1(Y_{n\mu+\lambda}(K))|$ is even, contradicting the choice of n made at the beginning of this subsection.

Of course $c_1(\mathfrak{v}_{\xi_0})^2 = c_1(\overline{\mathfrak{v}}_{\xi_0})^2$ and similarly for \mathfrak{h}_{ξ_0} . Because \mathfrak{t}_0 is self-conjugate on $Y_{n\mu+\lambda}(K)$, we deduce that either $\overline{\mathfrak{v}}_{\xi_0} = \mathfrak{h}_{\xi_0}$ and $\overline{\mathfrak{h}}_{\xi_0} = \mathfrak{v}_{\xi_0}$ or $\overline{\mathfrak{v}}_{\xi_0} = \mathfrak{v}_{\xi_0}$ and $\overline{\mathfrak{h}}_{\xi_0} = \mathfrak{h}_{\xi_0}$. Since $\mathfrak{h}_{\xi_0} = \mathfrak{v}_{\xi_0} + \mathrm{PD}[F]$, it must be that $\overline{\mathfrak{v}}_{\xi_0} = \mathfrak{h}_{\xi_0}$, proving the desired claim for $\mathrm{PD}[\gamma] = 0$.

Now, fix an arbitrary $[\gamma] \in H_1(M)$. We see that

$$\begin{split} E(\mathfrak{h}_{\xi_0-\mathrm{PD}[\gamma]}) &= E(\mathfrak{v}_{\xi_0-\mathrm{PD}[\gamma]}) + n\,\mathrm{PD}[\mu] + \mathrm{PD}[\lambda] \\ &= \xi_0 - \mathrm{PD}[\gamma] + n\,\mathrm{PD}[\mu] + \mathrm{PD}[\lambda] \\ &= E(\mathfrak{h}_{\xi_0}) - \mathrm{PD}[\gamma] \\ &= E(\mathfrak{h}_{\xi_0} - \epsilon^{-1}(\mathrm{PD}[\gamma])) \\ &= E(\overline{\mathfrak{v}_{\xi_0} + \epsilon^{-1}(\mathrm{PD}[\gamma])}), \end{split}$$

where the first three lines follow from (28), the fourth is the affine action of $H^2(W_n')$ on $\mathrm{Spin}^c(W_n')$, and the fifth is because $\overline{\mathfrak{v}}_{\xi_0}=\mathfrak{h}_{\xi_0}$. Since E is injective, we see that $\mathfrak{h}_{\xi_0-\mathrm{PD}[\gamma]}=\overline{\mathfrak{v}_{\xi_0}+\epsilon^{-1}(\mathrm{PD}[\gamma])}$. On the other hand, $E(\mathfrak{v}_{\xi_0}+\epsilon^{-1}(\mathrm{PD}[\gamma]))=E(\mathfrak{v}_{\xi_0+\mathrm{PD}[\gamma]})$ because E is affine over ϵ , and thus $\mathfrak{v}_{\xi_0}+\epsilon^{-1}(\mathrm{PD}[\gamma])=\mathfrak{v}_{\xi_0+\mathrm{PD}[\gamma]}$. This establishes that $\mathfrak{v}_{\xi_0+\mathrm{PD}[\gamma]}$ and $\mathfrak{h}_{\xi_0-\mathrm{PD}[\gamma]}$ are conjugate, which is what we needed to show.

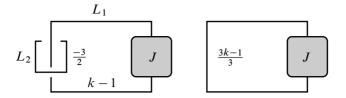


Figure 6: Surgery on the link $L = L_1 \cup L_2 \subset S^3$ is equivalent by a slamdunk move to surgery along the knot $J \subset S^3$ (left). The surgery diagram also shows integral surgery on the knot K_J in L(3,1) yielding a manifold with $|H_1| = 3k - 1$.

Remark 4.6 By the proof of Proposition 4.5, if $\mathfrak{t}_+, \mathfrak{t}_- \in \operatorname{Spin}^c(Y_{n\mu+\lambda}(K))$ are such that $\Xi(\mathfrak{t}_\pm) = \xi_0 \pm \operatorname{PD}[\gamma]$ for $[\gamma] \in H_1(M)$, then \mathfrak{t}_+ and \mathfrak{t}_- are conjugate.

In order to prove Proposition 4.1, we will need to identify self-conjugate Spin^c structures on $Y_\lambda(K)$ in the mapping cone formula. This will be done in Lemmas 4.7 and 4.11. Before doing so, it will be useful to describe a particular example of $Y_\lambda(K)$ by a concrete surgery diagram. (See Figure 6.) Let $L^J = L_1 \cup L_2$ denote the Hopf link connect sum with a knot $J \subset S^3$ at L_1 . We may consider Y as (-3/2)-surgery on L_2 , where K is the image of L_1 under the surgery. We will write this special knot in L(3,1) as K_J . In this case, λ is represented by the framing k-1 on L_1 , and after a slam-dunk move, we see that the resulting manifold is $S^3_{(3k-1)/3}(J)$. In general, to compute (p/q)-surgery on a knot J in S^3 using the mapping cone formula, we follow the recipe of Ozsváth and Szabó. First, define

$$\frac{r}{q} = \frac{p}{q} - \left\lfloor \frac{p}{q} \right\rfloor.$$

Then, consider surgery on the link L^J , where L_2 has coefficient -q/r and L_1 has integral surgery coefficient $\lfloor p/q \rfloor$.

In particular, K_U will be an important knot to understand later on, where U is the unknot in S^3 . This is why the d-invariants of L(3k-1,3) show up in Proposition 4.1. Finally, we note that K_U is a core of the genus one Heegaard splitting of L(3,1).

Lemma 4.7 Let ξ_0 be as above. Then $G_{Y_{\lambda}(K),K_{\lambda}}(\xi_0)$ is a self-conjugate Spin^c structure on $Y_{\lambda}(K)$.

Proof By assumption, $\xi_0 = \Xi(\mathfrak{t}_0)$ is the relative Spin^c structure induced by the unique self-conjugate Spin^c structure on the large positive surgery $Y_{n\mu+\lambda}(K)$. Since

the statement is purely homological, it suffices to prove the lemma in the case of a particular *model knot*, provided that this knot is homologically essential in L(3,1). Thus we consider the model knot K_U as described above. In our case, we are interested in the +(k-1)-framed two-handle attachment along $K_U \subset -L(3,2)$ illustrated in Figure 6. The mapping cone formula in this case has been explicitly computed in [58] and can be completely rephrased in terms of the knot Floer complex for the unknot in S^3 . More precisely, this is the mapping cone formula for ((3k-1)/3)-surgery along the unknot in S^3 .

Write \mathcal{A}_s^+ for the A_s^+ -complexes and \mathcal{V}_s and \mathcal{H}_s for the numerical invariants V_s and H_s coming from the mapping cone formula for integer surgeries along the unknot in S^3 , computed in [57, Section 2.6]. The proof of [58, Theorem 1.1] shows that there exists an affine isomorphism $g: \operatorname{Spin}^c(Y, K_U) \to \mathbb{Z}$ such that

$$A_{\xi}^{+} = \mathcal{A}_{\lfloor g(\xi)/3 \rfloor}^{+}$$

for each $\xi \in \underline{\mathrm{Spin}^c}(Y, K_U)$. Furthermore, we have $V_{\xi} = \mathcal{V}_{\lfloor g(\xi)/3 \rfloor}$ and $H_{\xi} = \mathcal{H}_{\lfloor g(\xi)/3 \rfloor}$. In this setting, the Spin^c structure $G_{Y_{\lambda}(K), K_{\lambda}}(\xi)$ is, up to conjugation, the Spin^c structure on L(3k-1,3) corresponding to $g(\xi)$ modulo 3k-1. We claim that $g(\xi_0) = 1$, which is sufficient since on L(3k-1,3), the number 1 corresponds to a self-conjugate Spin^c structure by (2).

From [57, Section 2.6], we have

(35)
$$\mathcal{V}_s = \begin{cases} 0 & \text{if } s \ge 0, \\ -s & \text{if } s < 0, \end{cases} \text{ and } \mathcal{H}_s = \begin{cases} s & \text{if } s \ge 0, \\ 0 & \text{if } s < 0. \end{cases}$$

In order for the V_s and \mathcal{H}_s to be compatible with Proposition 4.5 and (29), since $\xi \mapsto \lfloor g(\xi)/3 \rfloor$, we must have that $g(\xi_0) = 1$, completing the proof.

4.4 L-space surgeries and truncation

We make the same hypotheses on $K \subset Y = L(3,1)$ as in the previous two subsections. While (33) states that $H_*(\mathbb{X}_{\xi}^+) \cong H_*(A_{\xi}^+) \cong \mathcal{T}^+$ for each ξ in the case that $Y_{\lambda}(K)$ is an L-space, we have not determined "where" in the mapping cone the nonzero element of lowest grading is supported. The analogous question is well known for surgery on knots in S^3 (see [53] for example), but is more subtle in the present setting, since we cannot directly compare V_{ξ} and $V_{\xi+PD[\lambda]}$. Indeed, ξ and $\xi+PD[\lambda]$ do not differ by a multiple of $PD[\mu]$. The next lemma will help us to understand this in the case of $[\xi_0]$.

Before stating the lemma, observe that there are natural quotient maps

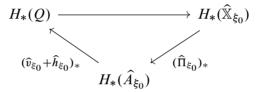
$$\Pi_{\xi}^{+} \colon \mathbb{X}_{\xi}^{+} \to A_{\xi}^{+} \quad \text{and} \quad \widehat{\Pi}_{\xi} \colon \widehat{\mathbb{X}}_{\xi} \to \widehat{A}_{\xi},$$

for any $\xi \in \operatorname{Spin}^c(Y, K)$.

Lemma 4.8 Suppose that $Y_{\lambda}(K)$ is an L-space. Then the projection $\Pi_{\xi_0}^+ \colon \mathbb{X}_{\xi_0}^+ \to A_{\xi_0}^+$ is a quasi-isomorphism.

Proof It suffices to prove that $\hat{\Pi}_{\xi_0}$ is a quasi-isomorphism.

First, suppose that $V_{\xi_0} > 0$. Since $H_*(A_{\xi_0}^+) = \mathcal{T}^+$, this is equivalent to \widehat{v}_{ξ_0} vanishing on homology. By Proposition 4.5, we see that \widehat{h}_{ξ_0} vanishes on homology as well. For notation, write $Q = \ker(\widehat{\Pi}_{\xi_0})$. Using the exact triangle



we see that $\hat{\Pi}_{\xi_0}$ is surjective on homology. Since $H_*(\hat{\mathbb{X}}_{\xi_0})$ and $H_*(\hat{A}_{\xi_0})$ are both one-dimensional, we see that $\hat{\Pi}_{\xi_0}$ must be a quasi-isomorphism.

Next, suppose that \hat{v}_{ξ_0} and \hat{h}_{ξ_0} are nonzero on homology. Recall that the quotient from $\hat{\mathbb{X}}_{\xi_0}$ to the truncated complex $\hat{\mathbb{X}}_{\xi_0}^N$ described above is a quasi-isomorphism. Therefore, we will show that the projection from $\hat{\mathbb{X}}_{\xi_0}^N$ to \hat{A}_{ξ_0} is a quasi-isomorphism. Note the kernel of the quotient from $\hat{\mathbb{X}}_{\xi_0}^N$ to \hat{A}_{ξ_0} is a sum of two complexes, Q_+ and Q_- , where

$$\begin{split} Q_{+} &:= \bigoplus_{j=1}^{N} \widehat{A}_{\xi_{0}+j \cdot \mathrm{PD}[\lambda]} \oplus \bigoplus_{j=1}^{N} \widehat{B}_{\xi_{0}+(j) \cdot \mathrm{PD}[\lambda]}, \\ Q_{-} &:= \bigoplus_{j=-N}^{-1} \widehat{A}_{\xi_{0}+j \cdot \mathrm{PD}[\lambda]} \oplus \bigoplus_{j=-N}^{-1} \widehat{B}_{\xi_{0}+(j+1) \cdot \mathrm{PD}[\lambda]}. \end{split}$$

These complexes are shown in Figure 7. Note that $\widehat{v}_{\xi_0+j\cdot \operatorname{PD}[\lambda]}$ (respectively $\widehat{h}_{\xi_0+j\cdot \operatorname{PD}[\lambda]}$) is a quasi-isomorphism for all $0 < j \le N$ (respectively $-N \le j < 0$) if and only if Q_+ (respectively Q_-) is acyclic. Note that if some $\widehat{v}_{\xi_0+j\cdot \operatorname{PD}[\lambda]}$ vanishes on homology for $0 < j \le N$, then up to homotopy, Q_+ splits into a sum of two complexes, each with odd Euler characteristic, and thus dim $H_*(Q_+) \ge 2$. We have an analogous result for $\widehat{h}_{\xi_0+j\cdot \operatorname{PD}[\lambda]}$ and Q_- . Note that these splittings exist because we are working with complexes over \mathbb{F} .

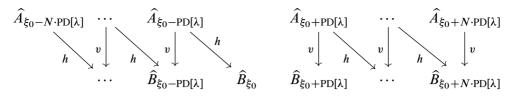


Figure 7: The kernel of the quotient from $\widehat{\mathbb{X}}_{\xi_0}^N$ to \widehat{A}_{ξ_0} . The left summand (respectively right summand) corresponds to Q_- (respectively Q_+).

If Q_+ (respectively Q_-) is not acyclic, then by Proposition 4.5, Q_- (respectively Q_+) is not acyclic. Therefore, we see that if either Q_+ or Q_- is not acyclic, then $H_*(Q)$ has dimension at least four. This contradicts the fact that $H_*(\hat{\mathbb{X}}^N_{\xi_0}) = H_*(\hat{A}_{\xi_0}) = \mathbb{F}$, due to the exact triangle between $H_*(Q)$, $H_*(\hat{\mathbb{X}}^N_{\xi_0})$ and $H_*(\hat{A}_{\xi_0})$. Therefore, Q is acyclic, and we see that the desired projection is a quasi-isomorphism.

The above argument shows that if $V_{\xi_0} > 0$, then $V_{\xi_0+j\cdot PD[\lambda]} = H_{\xi_0-j\cdot PD[\lambda]} = 0$ for all j > 0 when $Y_{\lambda}(K)$ is an L-space. This will be useful for proving an analogue of Lemma 4.8 for $\xi_0 + PD[\mu]$, which we now establish.

Lemma 4.9 Suppose that $Y_{\lambda}(K)$ is an L-space and $V_{\xi_0} \geq 2$. Then the projection $\Pi_{\xi_0+PD[\mu]}^+ \colon \mathbb{X}_{\xi_0+PD[\mu]}^+ \to A_{\xi_0+PD[\mu]}^+$ is a quasi-isomorphism.

Proof As discussed above, $V_{\xi_0+j\cdot PD[\lambda]}=0$ for all j>0. By (29),

$$V_{\xi_0 + \text{PD}[\mu] + j \cdot \text{PD}[\lambda]} = 0$$

for all j > 0. Therefore, the subcomplex consisting of the \widehat{A}_{ξ} and \widehat{B}_{ξ} with $\xi = \xi_0 + \operatorname{PD}[\mu] + j \cdot \operatorname{PD}[\lambda]$ with j > 0 is acyclic, so we quotient by this subcomplex. Denote the result by $\widehat{\mathbb{X}}'$, which has one-dimensional homology.

By (29) and the assumption that $V_{\xi_0} \geq 2$, we have that $V_{\xi_0+\text{PD}[\mu]} \geq 1$, and thus $\widehat{v}_{\xi_0+\text{PD}[\mu]}$ is trivial on homology. Choose $a \in \widehat{A}_{\xi_0+\text{PD}[\mu]}$ and $b \in \widehat{B}_{\xi_0+\text{PD}[\mu]}$ such that a is a cycle generating the homology of $\widehat{A}_{\xi_0+\text{PD}[\mu]}$ and $\partial b = \widehat{v}_{\xi_0+\text{PD}[\mu]}(a)$. Then $a+b \in \widehat{\mathbb{X}}'$ is a cycle since $\widehat{h}_{\xi_0+\text{PD}[\mu]} \equiv 0$ in $\widehat{\mathbb{X}}'$. Of course, a+b cannot be a boundary in $\widehat{\mathbb{X}}'$, since a is not a boundary, and we conclude that a+b generates the homology of $\widehat{\mathbb{X}}'$. Since the projection onto $\widehat{A}_{\xi_0+\text{PD}[\mu]}$ sends a+b to a, we see that the projection from $\widehat{\mathbb{X}}'$ to $\widehat{A}_{\xi_0+\text{PD}[\mu]}$ is a quasi-isomorphism. This is sufficient to yield the desired result.

Remark 4.10 In the specific case that $K = K_U$ in L(3, 1), it can easily be computed from (35) that $\Pi_{\xi_0 + \text{PD}[\mu]}^+$ is a quasi-isomorphism, even though $V_{\xi_0} = 0$.

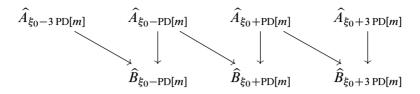


Figure 8: When k = 1, up to homotopy, $\widehat{\mathbb{X}}_{\xi_0 + \text{PD}[\theta]}$ splits off this summand.

It remains to prove one more lemma before we are able to prove Proposition 4.1. For notation, when 3k-1 is even we write $[\theta] = ((3k-1)/2)[m] = \frac{1}{2}[\lambda]$.

Lemma 4.11 Suppose that Y' is an L-space obtained from a distance one surgery on L(3,1) with $|H_1(Y')| = 3k-1$ even. Then:

- (i) $V_{\xi_0+PD[\theta]}=0$.
- (ii) $\Pi_{\xi_0+PD[\theta]}^+$ is a quasi-isomorphism.
- (iii) $G_{Y',K'}(\xi_0 + PD[\theta])$ is a self-conjugate $Spin^c$ structure on Y'.

Proof (i) Suppose that $V_{\xi_0+\text{PD}[\theta]} > 0$. By Proposition 4.5, we have $H_{\xi_0-\text{PD}[\theta]} > 0$. Following the same arguments as in Lemmas 4.8 and 4.9, we see that $\widehat{\mathbb{X}}^N_{\xi_0+\text{PD}[\theta]}$ splits, up to homotopy, into a direct sum of three complexes with odd Euler characteristic. This contradicts the fact that Y' is an L-space.

(ii) We first deal with the case of $k \geq 3$. It suffices to show $H_{\xi_0 + \text{PD}[\theta]}$ and $V_{\xi_0 - \text{PD}[\theta]}$ are positive, because in that case, up to homotopy, $\widehat{\mathbb{X}}_{\xi_0 + \text{PD}[\theta]}$ splits off a summand containing $\widehat{A}_{\xi_0 - \text{PD}[\theta]}$, $\widehat{A}_{\xi_0 + \text{PD}[\theta]}$ and $\widehat{B}_{\xi_0 + \text{PD}[\theta]}$ whose homology is necessarily rank one. Since $V_{\xi_0 + \text{PD}[\theta]} = H_{\xi_0 - \text{PD}[\theta]}$ by Proposition 4.5, the result follows. By another application of Proposition 4.5, it suffices to simply establish the positivity of $H_{\xi_0 + \text{PD}[\theta]}$. We will do this by showing that $H_{\xi_0 + \text{PD}[\theta]}$ is strictly greater than $V_{\xi_0 + \text{PD}[\theta]}$.

Fix $n \gg 0$. Let \mathfrak{t}_* denote the Spin^c structure on $Y_{n\mu+\lambda}(K)$ such that $\Xi(\mathfrak{t}_*) = \xi_0 + \mathrm{PD}[\theta]$. Let \mathfrak{t}_\pm denote $G_{Y,\pm K}(\xi_0 + \mathrm{PD}[\theta])$ on $\mathrm{Spin}^c(Y)$. By [56, Theorem 7.1],

$$\begin{split} d(L(3,1),\mathfrak{t}_{+}) - d(Y_{n\mu+\lambda}(K),\mathfrak{t}_{*}) \\ &= \frac{c_{1}(\mathfrak{v}_{\xi_{0}+\mathrm{PD}[\theta]})^{2} - 3\sigma(W'_{n}) - 2\chi(W'_{n})}{4} - 2V_{\xi_{0}+\mathrm{PD}[\theta]}, \\ d(L(3,1),\mathfrak{t}_{-}) - d(Y_{n\mu+\lambda}(K),\mathfrak{t}_{*}) \end{split}$$

$$d(L(3,1),\mathfrak{t}_{-}) - d(Y_{n\mu+\lambda}(K),\mathfrak{t}_{*}) = \frac{c_{1}(\mathfrak{h}_{\xi_{0}+\text{PD}[\theta]})^{2} - 3\sigma(W'_{n}) - 2\chi(W'_{n})}{4} - 2H_{\xi_{0}+\text{PD}[\theta]},$$

since $v_{\xi_0+\mathrm{PD}[\theta]}^+$ (respectively $h_{\xi_0+\mathrm{PD}[\theta]}^+$) is given by the Spin^c cobordism map induced by $\mathfrak{v}_{\xi_0+\mathrm{PD}[\theta]}$ (respectively $\mathfrak{h}_{\xi_0+\mathrm{PD}[\theta]}$). Consequently, $H_{\xi_0+\mathrm{PD}[\theta]}-V_{\xi_0+\mathrm{PD}[\theta]}$ is completely determined by homological information, so it suffices to show that $H_{\xi_0+\mathrm{PD}[\theta]}>V_{\xi_0+\mathrm{PD}[\theta]}$ for our model knot K_U in L(3,1), described in Section 4.3. Recall from the proof of Lemma 4.7 that $V_\xi=\mathcal{V}_{\lfloor g(\xi)/3\rfloor}$ and $H_\xi=\mathcal{H}_{\lfloor g(\xi)/3\rfloor}$, and that $g(\xi_0)=1$. Using this and (35), since $k\geq 3$ we have that

(36)
$$H_{\xi_0 + \text{PD}[\theta]} = \mathcal{H}_{\lfloor (3k+1)/6 \rfloor} = \mathcal{V}_{\lfloor (3k+1)/6 \rfloor} + \left\lfloor \frac{3k+1}{6} \right\rfloor$$
$$> \mathcal{V}_{\lfloor (3k+1)/6 \rfloor}$$
$$= V_{\xi_0 + \text{PD}[\theta]}.$$

This completes the proof in the case that $k \geq 3$.

It remains to deal with the case of k = 1. This will not be needed in the application of Proposition 4.1, but we include it for completeness. In this case, $[\lambda] = 2[m]$ and $[\theta] = [m]$. While we do not have the strict inequality of (36), a similar computation shows that

$$V_{\xi_0 - \text{PD}[\theta] - \text{PD}[\lambda]} = H_{\xi_0 + \text{PD}[\theta] + \text{PD}[\lambda]} = V_{\xi_0 + \text{PD}[\theta] + \text{PD}[\lambda]} + 1 > 0.$$

From this, it follows that $\widehat{\mathbb{X}}_{\xi_0+\mathrm{PD}[\theta]}$ splits off, up to homotopy, the summand in Figure 8. Using Proposition 4.5, we can apply similar arguments to Lemmas 4.8 and 4.9 to deduce that $\widehat{\Pi}_{\xi_0+\mathrm{PD}[\theta]}$ is a quasi-isomorphism, which is sufficient.

(iii) Recall that $G_{Y',K'}(\xi_0)$ is self-conjugate by Lemma 4.7. Further, in $H^2(Y')$ we have that $i^* PD[\theta] = -i^* PD[\theta]$. From (26) we obtain

$$G_{Y',K'}(\xi_0 + \text{PD}[\theta]) = G_{Y',K'}(\xi_0) + i^* \text{PD}[\theta]$$

$$= \overline{G_{Y',K'}(\xi_0)} - i^* \text{PD}[\theta]$$

$$= \overline{G_{Y',K'}(\xi_0 + \text{PD}[\theta])}.$$

4.5 The proofs of the surgery formulas

Proof of Proposition 4.1 We first establish (22). Suppose that Y' is an L-space obtained from a distance one surgery on a knot in L(3,1), where $|H_1(Y')| = 3k-1 > 0$. We would like to see that if $\mathfrak{t} = G_{Y',K'}(\xi_0)$, then

$$d(Y', \mathfrak{t}) = d(L(3k-1, 3), 1) - 2V_{\xi_0}$$

By Lemma 4.7, we know that t is self-conjugate, so this will give the desired result.

Since $\Pi_{\xi_0}^+$ is a quasi-isomorphism (Lemma 4.8), the d-invariant of Y' in the Spin^c structure $G_{Y',K'}(\xi_0)$ is computed by the minimal grading of a nonzero element

of $H_*(A_{\xi_0}^+)$, after the appropriate grading shift mentioned above Theorem 4.4. Notice that before this grading shift, this minimal grading in $H_*(A_{\xi_0}^+)$ is given by exactly $d(Y, G_{Y,K}(\xi_0)) - 2V_{\xi_0}$. As described in [58, Section 7.2], the absolute grading shift on the mapping cone depends only on homological information, not on the isotopy type of the knot. Let $\sigma(\xi)$ denote the grading shift applied to A_{ξ}^+ in the mapping cone formula, which does not depend on K. In particular,

(37)
$$d(Y', G_{Y',K'}(\xi_0)) = d(Y, G_{Y,K}(\xi_0)) - 2V_{\xi_0} + \sigma(\xi_0).$$

Consider the case of the knot K_U . By the proof of Lemma 4.7, we have that Y' = L(3k-1,3), $V_{\xi_0} = 0$, and 1 corresponds with the Spin^c structure $G_{Y',K'}(\xi_0)$. Consequently,

$$\sigma(\xi_0) = d(L(3k-1,3),1) - d(Y, G_{Y,K}(\xi_0)).$$

For a knot $K \subset Y$ satisfying the hypotheses of the proposition, (37) now implies

$$d(Y', \mathfrak{t}) = d(L(3k-1, 3), 1) - 2V_{\xi_0}.$$

This establishes (22).

The proof of (23) now follows the same strategy. The only changes to the argument are that Lemma 4.8 is replaced by Lemma 4.9 and Remark 4.10, and we must use that the Spin^c structure on L(3k-1,3) given by $G_{Y',K'_U}(\xi_0+\operatorname{PD}[\mu])$ corresponds, up to Spin^c -conjugation, with 4. To see this final claim, we use [17, Section 6],³ where it is shown that the difference of the Spin^c structures corresponding to i and j on L(3k-1,3) is $\pm i^*((i-j)k\cdot\operatorname{PD}[m])\in H^2(L(3k-1,3))$. (This is true even in the case that 3k-1=2<3.) Since $[\mu]=3[m]$ and $G_{Y',K'_U}(\xi_0)$ is self-conjugate on L(3k-1,3), we have the desired claim. Since $G_{Y',K'_U}(\xi_0)$ corresponds to i=1 on L(3k-1,3), the claim follows.

Finally, we must establish that if $d(Y', \tilde{\mathfrak{t}}) \neq \frac{1}{4}$ for a self-conjugate Spin^c structure \mathfrak{t} , then $\mathfrak{t} = \tilde{\mathfrak{t}}$. This only requires proof in the case that 3k-1 is even. Either $\tilde{\mathfrak{t}} = \mathfrak{t}$ or $\tilde{\mathfrak{t}} = G_{Y',K'}(\xi_0 + \operatorname{PD}[\theta])$ by Lemmas 4.7 and 4.11. Applying the same argument as in the above cases, it follows from Lemma 4.11 that

$$d(Y', G_{Y',K'}(\xi_0 + PD[\theta])) = d\left(L(3k-1,3), \frac{3k+1}{2}\right) = \frac{1}{4}.$$

Since $d(Y', \mathfrak{t}) \neq d(Y', G_{Y',K'}(\xi_0 + PD[\theta]))$ by assumption, we have that $\mathfrak{t} = \tilde{\mathfrak{t}}$. \square

³What is denoted as [m] in this article is denoted $[\mu]$ in the notation of [17]. Conveniently, the instances of k used in each article agree in the case of L(3k-1,3).

Proof of Proposition 4.2 The proof follows similarly to that of Proposition 4.1. The main issue is that, as described in Lemma 2.4, the two-handle attachment from L(3,1) to Y' is negative definite instead of positive definite. Therefore, we must reverse orientation in order to obtain a positive-definite cobordism from -L(3,1) to -Y'. We now can repeat the arguments as before nearly verbatim, including Sections 4.2–4.4. The only change is the "model" computation, which comes from the link L^J as in Section 4.3, where we use (-3/1)-surgery on L_2 and (+k/1)-surgery on L_1 . A slam-dunk shows that in the case of J = U, the result is L(3k+1,3). Repeating the arguments for Proposition 4.1, we obtain the terms coming from L(3k+1,3) and -Y'.

5 Relevance of Theorem 1.1 and Corollary 1.2 to DNA topology

In Section 5.1 we first give precise definitions of coherent and noncoherent band surgery and discuss implications of Theorem 1.1 and Corollary 1.2. In Section 5.2 we discuss the biological motivation for our specific focus on the trefoil and other T(2, n) torus links.

5.1 Modeling local reconnection by band surgery

If L is a link in the three-sphere, then a band $b: I \times I \to S^3$ is an embedding of the unit square such that $L \cap b(I \times I) = b(I \times \partial I)$. Two links L_1 and L_2 are related by a band surgery if $L_2 = (L_1 - b(I \times \partial I)) \cup b(\partial I \times I)$. If L_1 and L_2 are oriented, and the orientation of $L_1 - b(I \times \partial I)$ is consistent with the orientations of both L_1 and L_2 , then the band surgery is called *coherent*. Otherwise, the band surgery is *noncoherent*. See Figure 1. Figure 2 illustrates noncoherent bandings transforming a knot to another knot. Note that a coherent band surgery necessarily changes the number of components of a link, as shown in Figure 3.

Write $(S^3, L_i) = (B, t_i) \cup (B', t')$, where $S^3 = B \cup B'$ is the union of two three-balls, with the sphere $\partial B = \partial B'$ intersecting L_i transversely in four points, and where $t_i = (B \cap L_i)$ and $t' = (B' \cap L_i)$. Here (B, t_i) and (B', t') are two-string tangles. It is often convenient to isotope L_1 and L_2 so that a coherent or noncoherent band surgery can be expressed as the replacement of a rational (0) tangle by an (∞) or $(\pm 1/n)$

⁴Note this definition does not imply the induced surface cobordism from L_1 to L_2 is orientable (respectively, nonorientable). For example, given a coherent band surgery from a two-component link to a knot, one may obtain a noncoherent band surgery via the same band move by reversing the orientation of one of the link components.



Figure 9: Examples of rational tangle replacements. We model local reconnection as tangle replacements, such as those pictured. We typically assume low-crossing tangle replacements. Any additional topological complexity surrounding the reconnection sites is pushed to the outside tangle, which remains fixed during reconnection.

tangle (Figure 9). When n is small, these tangles have special relevance in biology (see for example [69; 72; 71; 65; 68]). For example, in the context of DNA recombination, the local reconnection sites correspond to the core regions of the recombination sites, ie two very short DNA segments where cleavage and strand-exchange take place. Thus these tangle replacements and the corresponding band surgeries appropriately model the recombination reaction. Note that (B, t_1) is replaced with (B, t_2) leaving (B', t') fixed. In terms of the resulting tangle decomposition, this simplification comes at the expense of complicating the outside tangle (B', t').

The double cover of B' branched over t' is a compact, connected, oriented 3-manifold M with torus boundary. The manifold M may also be obtained as $\Sigma(L_1) - \mathcal{N}(K)$, where we write $\Sigma(L)$ to denote the double cover of S^3 branched over L, and the knot K is the lift of a properly embedded arc arising as the core of the band; the latter perspective has been adopted throughout the current article. Both $\Sigma(L_1)$ and $\Sigma(L_2)$ are obtained by Dehn fillings of M, and the Montesinos trick [49] implies these fillings are distance one. One such example is illustrated in Figure 10. For this reason, Theorem 1.1 immediately provides an obstruction to the existence of band surgeries between the right-handed trefoil knot and the torus link T(2,n) for $n \neq \pm 1$, ± 2 , 3, 4, -6, 7. In Section 5.2, we present examples from the literature where most of the exceptional cases have been observed in DNA recombination reactions involving the trefoil.

Coherent band surgery is better understood than the noncoherent case (see for example [39; 40; 14; 15; 22; 65]). If a coherent band surgery decreases the maximal Euler characteristic of an oriented surface without closed components bounding the link, it is known that the band can be isotoped to lie onto a taut Seifert surface [63; 37, Theorem 1.6]. Thus minimal Seifert surfaces can sometimes be used to obstruct the existence of coherent band surgeries or characterize the tangle decompositions that yield existing surgeries [22; 14; 15]. As noncoherent band surgery is an unoriented operation,

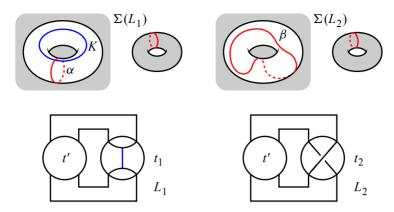


Figure 10: An example of a rational tangle replacement realizing a band surgery, together with the corresponding lift to the branched double cover. The blue arc properly embedded in the complement of L_1 lifts to the blue knot K in $\Sigma(L_1)$. The exterior tangle (B',t') is of arbitrary complexity and lifts to M, depicted as the open shaded area. Dehn fillings along the curves α and β yield $M(\alpha) = \Sigma(L_1)$ and $M(\beta) = \Sigma(L_2)$, respectively. When drawn on the same boundary torus, α and β intersect geometrically once.

such techniques are not immediately available. There are several obstructions to the existence of a noncoherent band surgery coming from certain evaluations of the Jones or Q-polynomials [1], but these are not helpful in the present case. A theorem of Kanenobu [41, Theorem 2.2] implies that if a knot or link L is obtained by a coherent or noncoherent band surgery on a knot K whose unknotting number is one, then either $2 \det(L)$ or $-2 \det(L)$ is a quadratic residue of $\det(K)$. Because this condition is always true when $\det(K) = 3$, the obstruction is inapplicable in the case of the trefoil. Theorem 1.1 provides new obstructions to the existence of both coherent and noncoherent band surgeries along the trefoil.

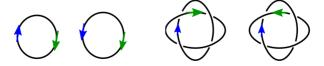


Figure 11: Relative orientations of the reconnection sites: an unknotted chain with two sites in direct repeats (far left) and an unknot with two sites in inverted repeats (second from left). T(2,n) torus links with parallel orientation of the strands and linking number +n/2 (second from right) and antiparallel orientation of the strands and linking number -n/2 (far right).

5.2 Relevance to DNA topology

DNA is a nucleic acid that carries the genetic code of an organism. In its most common form, the B-form, DNA is a right-handed double helix with two sugar-phosphate backbones lined up by nitrogeneous bases A, T, C and G. The sequence of bases determines the genetic code. The bases along one backbone are complementary to the bases along the second backbone, and are held together via hydrogen bonds between A and T and between C and G. The length of a DNA molecule is measured in the number of nucleotides, or base pairs (bp). For example, the genomes of viruses such as bacteriophages can be fairly short, while the circular chromosome of *Escherichia coli* ranges from 4.5 to 5.5 million bp, and the human genome is approximately 3 billion bp long.

Importance of T(2,n) torus knots and links in recombination In the early 1960s, the Frisch-Wasserman-Delbrück conjecture [28; 23] stated that in long polymer chains knots would occur with almost sure certainty. The conjecture has been proved for various polymer models [70; 24; 25]. It was also verified experimentally on randomly circularized DNA chains [47; 62; 64; 3]. The high knotting probability is accentuated when the polymer chains occur in confined volumes, such as a long chromosome inside a viral capsid or in a cell nucleus. In studies dealing with geometry and topology of long DNA molecules, double-stranded DNA is modeled as the curve drawn by the axis of the double helix. Experimental and numerical work of closed polymer chains in open space clearly indicate that the most probable knot is the trefoil knot.

In addition to the trefoil knot, other T(2,n) torus knots and links are especially relevant in biology as illustrated by the effects of replication on circular DNA. In our current understanding, the tree of life consists of three domains: Archaea, Bacteria and Eukarya. Bacteria and Archaea have circular chromosomes. The process of DNA replication on a circular chromosome, whereby the cell produces a copy of its genome in preparation for cell division, yields two interlinked daughter DNA molecules. The two-component links defined by the axes of the DNA double helices have been shown experimentally to be T(2,n) torus links [2]. Note that this is a consequence of the right-handed double-helical structure of DNA. The two components must be unlinked to ensure survival of the next generation of cells. Typically the unlinking is mediated by type II topoisomerases, enzymes that introduce a double-stranded break and mediate strandpassage. The local action of type II topoisomerases can be modeled as a crossing change. However, Grainge et al [33] showed that unlinking of replication links can also be mediated by recombination and proposed an unlinking mechanism by local

reconnection where each T(2,n) torus link was converted to a T(2,n-1) torus knot, and each T(2,n-1) torus knot was converted to a T(2,n-2) torus link. In [65] it was proved that this mechanism of stepwise unlinking is the only possible pathway that strictly reduces the complexity (measured as the minimal crossing number) of the DNA substrates at each step. More recently, using a combination of analytical and numerical tools, [68] showed that even when no restrictions are imposed on the reduction in crossing number, the stepwise mechanism proposed in [33] is the most likely. These examples underscore the importance of understanding any topological transitions between torus knots and links, including the trefoil.

Band surgery as a model for DNA recombination As was previously mentioned, the local action of recombination enzymes can be thought of as a simple reconnection and can be modeled mathematically as band surgery. The reconnection sites are two short, identical DNA segments (typically 5–50 bp long). They usually consist of a nonpalindromic sequence of nucleotides and we can therefore assign an unambiguous orientation to each site. Two reconnection sites in a single circular chain may induce the same orientation along the chain, in which case they are said to be in *direct repeats*. If the sites induce opposite orientations into the chain, they are said to be in *inverted repeats* (Figure 11). When the substrate is a knot with two directly repeated sites, reconnection yields a product with two components, which may be nontrivially linked. This process corresponds to a coherent band surgery. Conversely, if the substrate is a two-component link with one site on each component, the product is a knot with two directly repeated sites. When the substrate is a knot with two inversely repeated sites, the product is a knot with the same site orientation. This corresponds to a noncoherent band surgery.

Two-string tangle decompositions are commonly used to model enzymatic complexes attached to two segments along a circular DNA molecule. The topology of the product depends on the global conformation adopted by the substrate prior to reconnection. Therefore understanding the outside tangle (B',t') is crucial to an accurate description of the enzymatic reaction. When the tangles involved are rational or sums of two rational tangles, there is a well-known combinatorial technique, called the *tangle calculus*, which allows one to solve systems of tangle equations related to an enzymatic action and thus infer mechanisms of the enzymes. The tangle method was first proposed by Ernst and Sumners in [27] and is now standard in the toolkit of DNA topologists. Coherent and noncoherent band surgeries fit easily into this framework.

Site-specific recombination experiments consistent with Corollary 1.2 DNA recombination events occur often in the cellular environment since they are needed

for repair of double-stranded breaks, a deleterious form of DNA damage. Most of the time, double-strand breaks are properly repaired by a process called homologous recombination, and no visible changes are present on the DNA at the end of the process. However, sometime homologous recombination results in local reconnection, also called cross-over in the biological literature. Studying topological changes related to homologous recombination is difficult due to the length of the DNA substrates. Site-specific recombination is another recombination process that has been extensively studied from the topological point of view. Site-specific recombinases are important to a variety of naturally occurring processes and genetic engineering techniques, such as the integration or excision of genetic material [32], dimer resolution [67], or the regulation of gene expression via inversion [36]. The trefoil knot and other T(2, n)torus knots and links have commonly been used as substrates, or observed as products of site-specific recombination. In the next few paragraphs, we survey a few examples from the literature specific to Corollary 1.2. Recall that site-specific recombinases target short DNA sequences called recombination sites. By convention the names of the sites are short words indicated in italics (eg att, dif, psi, res). The names of the enzymes are capitalized (eg Xer, λ -Int, Gin, Hin).

In Spengler et al [66] the authors incubated a 9.4 kilobase (kb) negatively supercoiled DNA plasmid containing two inversely repeated *att* recombination sites, with the integrase λ -Int from bacteriophage λ . The products were knots with odd number of crossings, and their gel migration was consistent with that of torus knots. The analogous experiment with plasmids carrying two directly repeated *att* sites yielded two-component links with even number of crossings. Crisona et al [19] confirmed that all products of λ -Int recombination on unknotted substrates with two recombination sites are right-handed torus knots (in the inverted repeat case) or torus links (in the direct repeat case) of the form T(2,n).

There are many instances of coherent bandings in the biological literature. For example, in [8], a 7kb substrate with two *att* sites in direct repeat and two *res* sites in direct repeat incubated with λ -Int-produced right-handed torus links with antiparallel *res* sites. Links with 4, 6, 8 and 10 crossings were observed. These links were then incubated with another enzyme, the Tn3 resolvase. In this study the trefoil knot clearly appeared as a product of resolvase recombination on a right-handed four- and six-crossing torus link with two sites in antiparallel orientation.⁵ The trefoil obtained is predicted to be

These are the links $4_1^{2'}$ and $6_1^{2'}$, respectively, using the nomenclature convention from [68].

a negative trefoil, which is left-handed. This transition is the mirror to the transition between T(2,3) and T(2,-6) from Corollary 1.2.

The Xer site-specific recombination system is a good source of examples relevant to the results from Corollary 1.2. In the cell, Xer recombination is known to act at two directly repeated dif sites along the bacterial chromosome to resolve chromosomal dimers, and has been shown to unlink replication links [33]. The enzymatic action is consistent with a stepwise unlinking pathway [33; 65]. In this pathway any T(2,4) link with parallel sites is converted to a T(2,3) knot and any T(2,3) knot is converted to a T(2,2) link. In a different reaction, Xer recombination at two psi sites in direct repeats converts an unknot to a T(2,4) link with antiparallel sites (see Figure 11) [71]. The psi sites are 28 bp long and consist of an 11 bp XerC binding region, an 11 bp XerD binding region, a 6 bp asymmetric central region, and a 160 bp accessory sequence adjacent to the XerC binding site. In Bregu et al [13], the 28 bp core region of the psi site was inverted with respect to the accessory sequence. This allowed the authors to mediate Xer recombination on sites in inverted repeats, ie the noncoherent case. The reaction converted an unknot to a trefoil T(2,3).

Noncoherent bandings have been observed experimentally in the action of several other site-specific recombinases. Noteworthy are enzymes Gin and Hin. Gin is a site-specific recombinase from bacteriophage Mu used to change the genetic code of the viral genome by inverting one of the DNA arcs, called the G-segment, bound by the recombination sites [72]. Gin acts processively; ie it performs several rounds of recombination before releasing its substrate. In the first round, when acting on an unknotted DNA circle with sites in inverted repeat, Gin produces an unknot with an inverted G-segment, and in the second round the unknot is turned into a trefoil, and the original genetic sequence is restored. By a similar mechanism, Hin converts its unknotted substrate to a trefoil [16]. Hin does not change the genetic code of the DNA. These examples illustrate the transition between T(2,3) and T(2,1).

In sum, we have presented examples from the literature where some of the exceptional cases from Theorem 1.1 have been observed. In particular transitions between the right-handed trefoil knot and the torus links T(2,n) for $n=\pm 1, \pm 2, 4$, and between the left-handed trefoil and the torus links T(2,-4) and T(2,6) have been reported. We note that in the noncoherent case, the transitions observed were from the unknot to the trefoil. Transitions from the trefoil to the trefoil, and from the trefoil to T(2,7) are probably very rare. The frequency of such transitions can be assessed using numerical simulations as described in [68]. In fact, in a preliminary numerical experiment where

noncoherent band surgery is modeled on 9.6×10^4 trefoils represented as polygonal chains in the simple cubic lattice, the probability of the transition from the trefoil to the unknot was 0.975, from the trefoil to itself was 0.013, and the transition from the trefoil to T(2,7) was not observed. In a separate experiment where 3.3×10^5 polygons of type T(2,7) with two sites in inverted repeats were used as substrates, the transition to the unknot occurred with probability 0.94 and to the trefoil with probability 0.008. In this experiment one single transition was observed from T(2,7) to itself.

Acknowledgements We would like to thank Ken Baker, Yi Ni, Peter Ozsváth, Koya Shimokawa, Laura Starkston, and Faramarz Vafaee for helpful conversations. We thank Michelle Flanner for assistance obtaining preliminary numerical simulations. Lidman was partially supported by DMS-1709702. Moore and Vazquez were partially supported by DMS-1716987. Vazquez was also partially supported by CAREER Grant DMS-1519375.

References

- [1] **T Abe, T Kanenobu**, *Unoriented band surgery on knots and links*, Kobe J. Math. 31 (2014) 21–44 MR
- [2] **DE Adams, EM Shekhtman, EL Zechiedrich, MB Schmid, NR Cozzarelli,** The role of topoisomerase IV in partitioning bacterial replicons and the structure of catenated intermediates in DNA replication, Cell 71 (1992) 277–288
- [3] J Arsuaga, M Vazquez, S Trigueros, D Sumners, J Roca, Knotting probability of DNA molecules confined in restricted volumes: DNA knotting in phage capsids, Proc. Natl. Acad. Sci. USA 99 (2002) 5373–5377
- [4] **K L Baker**, Surgery descriptions and volumes of Berge knots, I: Large volume Berge knots, J. Knot Theory Ramifications 17 (2008) 1077–1097 MR
- [5] KL Baker, Surgery descriptions and volumes of Berge knots, II: Descriptions on the minimally twisted five chain link, J. Knot Theory Ramifications 17 (2008) 1099–1120 MR
- [6] **KL Baker**, *Once-punctured tori and knots in lens spaces*, Comm. Anal. Geom. 19 (2011) 347–399 MR
- [7] **KL Baker**, The Poincaré homology sphere, lens space surgeries, and some knots with tunnel number two, preprint (2015) arXiv
- [8] **HW Benjamin**, **NR Cozzarelli**, *Geometric arrangements of Tn3 resolvase sites*, J. Biol. Chem. 265 (1990) 6441–6447
- [9] **J Berge**, Some knots with surgeries yielding lens spaces, unpublished manuscript (1990) arXiv

- [10] S A Bleiler, C D Hodgson, Spherical space forms and Dehn filling, Topology 35 (1996) 809–833 MR
- [11] **SA Bleiler**, **RA Litherland**, *Lens spaces and Dehn surgery*, Proc. Amer. Math. Soc. 107 (1989) 1127–1131 MR
- [12] M Boileau, S Boyer, R Cebanu, G S Walsh, Knot commensurability and the Berge conjecture, Geom. Topol. 16 (2012) 625–664 MR
- [13] M Bregu, D J Sherratt, S D Colloms, Accessory factors determine the order of strand exchange in Xer recombination at psi, EMBO J. 21 (2002) 3888–3897
- [14] **D Buck**, **K Ishihara**, *Coherent band pathways between knots and links*, J. Knot Theory Ramifications 24 (2015) art. id. 1550006, 21 pages MR
- [15] **D Buck**, **K Ishihara**, **M Rathbun**, **K Shimokawa**, *Band surgeries and crossing changes between fibered links*, J. Lond. Math. Soc. 94 (2016) 557–582 MR
- [16] **D Buck**, **M Mauricio**, Connect sum of lens spaces surgeries: application to Hin recombination, Math. Proc. Cambridge Philos. Soc. 150 (2011) 505–525 MR
- [17] **TD Cochran**, **PD Horn**, Structure in the bipolar filtration of topologically slice knots, Algebr. Geom. Topol. 15 (2015) 415–428 MR
- [18] **A Conway, S Friedl, G Herrmann**, *Linking forms revisited*, Pure Appl. Math. Q. 12 (2016) 493–515 MR
- [19] **N J Crisona**, **R L Weinberg**, **B J Peter**, **D W Sumners**, **N R Cozzarelli**, *The topological mechanism of phage* λ *integrase*, J. Mol. Biol. 289 (1999) 747–775
- [20] **D Cristofaro-Gardiner**, *The absolute gradings on embedded contact homology and Seiberg–Witten Floer cohomology*, Algebr. Geom. Topol. 13 (2013) 2239–2260 MR
- [21] M Culler, C M Gordon, J Luecke, P B Shalen, *Dehn surgery on knots*, Ann. of Math. 125 (1987) 237–300 MR
- [22] IK Darcy, K Ishihara, RK Medikonduri, K Shimokawa, Rational tangle surgery and Xer recombination on catenanes, Algebr. Geom. Topol. 12 (2012) 1183–1210 MR
- [23] **M Delbrück**, *Knotting problems in biology*, from "Mathematical problems in the biological sciences" (R Bellman, editor), Proceedings of Symposia in Applied Mathematics 14, Amer. Math. Soc., Providence, RI (1962) 55–63
- [24] **Y Diao**, *The knotting of equilateral polygons in* \mathbb{R}^3 , J. Knot Theory Ramifications 4 (1995) 189–196 MR
- [25] Y Diao, N Pippenger, D W Sumners, *On random knots*, J. Knot Theory Ramifications 3 (1994) 419–429 MR
- [26] **M Doig**, **S Wehrli**, A combinatorial proof of the homology cobordism classification of lens spaces, preprint (2015) arXiv
- [27] C Ernst, D W Sumners, A calculus for rational tangles: applications to DNA recombination, Math. Proc. Cambridge Philos. Soc. 108 (1990) 489–515 MR
- [28] HL Frisch, E Wasserman, Chemical topology, J. Am. Chem. Soc. 83 (1961) 3789–3795

- [29] **H Geiges**, **C Lange**, *Seifert fibrations of lens spaces*, Abh. Math. Semin. Univ. Hambg. 88 (2018) 1–22 MR
- [30] **H Goda**, **M Teragaito**, *Dehn surgeries on knots which yield lens spaces and genera of knots*, Math. Proc. Cambridge Philos. Soc. 129 (2000) 501–515 MR
- [31] **RE Gompf**, **A I Stipsicz**, 4–*manifolds and Kirby calculus*, Graduate Studies in Mathematics 20, Amer. Math. Soc., Providence, RI (1999) MR
- [32] **ME Gottesman**, **RA Weisberg**, *Prophage insertion and excision*, from "The bacterio-phage lambda" (AD Hershey, editor), CHS Monographs 2 (1971) 113–138
- [33] I Grainge, M Bregu, M Vazquez, V Sivanathan, S C-Y Ip, D J Sherratt, *Unlinking chromosome catenanes in vivo by site-specific recombination*, EMBO J. 26 (2007) 4228–4238
- [34] **JE Greene**, *The lens space realization problem*, Ann. of Math. 177 (2013) 449–511 MR
- [35] **M Hedden**, On Floer homology and the Berge conjecture on knots admitting lens space surgeries, Trans. Amer. Math. Soc. 363 (2011) 949–968 MR
- [36] **KA Heichman**, **RC Johnson**, *The Hin invertasome: protein-mediated joining of distant recombination sites at the enhancer*, Science 249 (1990) 511–517
- [37] M Hirasawa, K Shimokawa, Dehn surgeries on strongly invertible knots which yield lens spaces, Proc. Amer. Math. Soc. 128 (2000) 3445–3451 MR
- [38] Y Huang, V G B Ramos, An absolute grading on Heegaard Floer homology by homotopy classes of oriented 2-plane fields, J. Symplectic Geom. 15 (2017) 51-90 MR
- [39] **K Ishihara**, **K Shimokawa**, *Band surgeries between knots and links with small crossing numbers*, Prog. Theor. Phys. Suppl. 191 (2011) 245–255
- [40] K Ishihara, K Shimokawa, M Vazquez, Site-specific recombination modeled as a band surgery: applications to Xer recombination, from "Discrete and topological models in molecular biology" (N Jonoska, M Saito, editors), Springer (2014) 387–401 MR
- [41] **T Kanenobu**, *Band surgery on knots and links*, *III*, J. Knot Theory Ramifications 25 (2016) art. id. 1650056, 12 pages MR
- [42] **D Kleckner**, **W Irvine**, *Creation and dynamics of knotted vortices*, Nat. Phys. 9 (2013) 253–258
- [43] L Li, J Zheng, H Peter, E Priest, H Cheng, L Guo, F Chen, D Mackay, Magnetic reconnection between a solar filament and nearby coronal loops, Nat. Phys. 12 (2016) 847–851
- [44] **T Lidman**, **S Sivek**, *Quasi-alternating links with small determinant*, Math. Proc. Cambridge Philos. Soc. 162 (2017) 319–336 MR
- [45] **F Lin**, *Monopoles and* Pin(2)–*symmetry*, PhD thesis, Massachusetts Institute of Technology (2016) Available at https://tinyurl.com/Lin-thesis

- [46] **F Lin**, *The surgery exact triangle in* Pin(2)—monopole Floer homology, Algebr. Geom. Topol. 17 (2017) 2915–2960 MR
- [47] LF Liu, JL Davis, R Calendar, Novel topologically knotted DNA from bacteriophage P4 capsids: studies with DNA topoisomerases, Nucleic. Acids. Res. 9 (1981) 3979–3989
- [48] **B Martelli**, **C Petronio**, *Dehn filling of the "magic"* 3–manifold, Comm. Anal. Geom. 14 (2006) 969–1026 MR
- [49] **J M Montesinos**, *Three-manifolds as 3–fold branched covers of S*³, Quart. J. Math. Oxford Ser. 27 (1976) 85–94 MR
- [50] L Moser, Elementary surgery along a torus knot, Pacific J. Math. 38 (1971) 737–745 MR
- [51] **K Murasugi**, *On a certain numerical invariant of link types*, Trans. Amer. Math. Soc. 117 (1965) 387–422 MR
- [52] Y Ni, F Vafaee, Null surgery on knots in L-spaces, preprint (2016) arXiv
- [53] Y Ni, Z Wu, Cosmetic surgeries on knots in S³, J. Reine Angew. Math. 706 (2015) 1–17 MR
- [54] **P Ozsváth, Z Szabó**, Absolutely graded Floer homologies and intersection forms for four-manifolds with boundary, Adv. Math. 173 (2003) 179–261 MR
- [55] P Ozsváth, Z Szabó, On knot Floer homology and lens space surgeries, Topology 44 (2005) 1281–1300 MR
- [56] **P Ozsváth, Z Szabó**, *Holomorphic triangles and invariants for smooth four-manifolds*, Adv. Math. 202 (2006) 326–400 MR
- [57] **PS Ozsváth, Z Szabó**, *Knot Floer homology and integer surgeries*, Algebr. Geom. Topol. 8 (2008) 101–153 MR
- [58] PS Ozsváth, Z Szabó, Knot Floer homology and rational surgeries, Algebr. Geom. Topol. 11 (2011) 1–68 MR
- [59] **V G B Ramos**, *Absolute gradings on ECH and Heegaard Floer homology*, Quantum Topol. 9 (2018) 207–228 MR
- [60] **J A Rasmussen**, Floer homology and knot complements, PhD thesis, Harvard University (2003) MR arXiv
- [61] J Rasmussen, Lens space surgeries and a conjecture of Goda and Teragaito, Geom. Topol. 8 (2004) 1013–1031 MR
- [62] V V Rybenkov, NR Cozzarelli, A V Vologodskii, Probability of DNA knotting and the effective diameter of the DNA double helix, Proc. Natl. Acad. Sci. USA 90 (1993) 5307–5311
- [63] **M Scharlemann**, **A Thompson**, *Link genus and the Conway moves*, Comment. Math. Helv. 64 (1989) 527–535 MR
- [64] **S Y Shaw, J C Wang**, *Knotting of a DNA chain during ring closure*, Science 260 (1993) 533–536

- [65] K Shimokawa, K Ishihara, I Grainge, D J Sherratt, M Vazquez, FtsK-dependent XerCD-dif recombination unlinks replication catenanes in a stepwise manner, Proc. Natl. Acad. Sci. USA 110 (2013) 20906–20911
- [66] **S J Spengler**, **A Stasiak**, **N R Cozzarelli**, The stereostructure of knots and catenanes produced by phage λ integrative recombination: implications for mechanism and DNA structure, Cell 42 (1985) 325–334
- [67] C Stirling, G Stewart, D Sherratt, Multicopy plasmid stability in Escherichia coli requires host-encoded functions that lead to plasmid site-specific recombination, Mol. Gen. Genet. 214 (1988) 80–84
- [68] R Stolz, M Yoshida, R Brasher, M Flanner, K Ishihara, D Sherratt, K Shimokawa, M Vazquez, Pathways of DNA unlinking: a story of stepwise simplification, Sci. Rep. 7 (2017) art. id. 12420, 11 pages
- [69] DW Sumners, C Ernst, S J Spengler, NR Cozzarelli, Analysis of the mechanism of DNA recombination using tangles, Q. Rev. Biophys. 28 (1995) 253–313
- [70] **DW Sumners**, **SG Whittington**, *Knots in self-avoiding walks*, J. Phys. A 21 (1988) 1689–1694 MR
- [71] **M Vazquez**, **S D Colloms**, **D Sumners**, *Tangle analysis of Xer recombination reveals only three solutions, all consistent with a single three-dimensional topological pathway*, J. Mol. Biol. 346 (2005) 493–504
- [72] M Vazquez, D W Sumners, Tangle analysis of Gin site-specific recombination, Math. Proc. Cambridge Philos. Soc. 136 (2004) 565–582 MR

Department of Mathematics, North Carolina State University

Raleigh, NC, United States

Department of Mathematics, University of California Davis

Davis, CA, United States

Current address: Department of Mathematics and Applied Mathematics, Virginia

Commonwealth University

Richmond, VA. United States

Department of Mathematics, and Department of Microbiology and Molecular Genetics,

University of California Davis

Davis, CA, United States

tlid@math.ncsu.edu, amoore@math.ucdavis.edu, mariel@math.ucdavis.edu

Received: 19 December 2017 Revised: 12 August 2018